

St. Louis County Consolidated Annual Performance

&

Evaluation Report

CAPER FY 2022

For the CDBG, HOME, and ESG Programs Including CARES Act Funding

Funding Provided by the

U.S. Dept. of Housing & Urban Development



Date: 12-Jul-2023 Time: 10:47

Page: 1

PGM Year: 1994

Project: 0002 - CONVERTED CDBG ACTIVITIES

IDIS Activity: 2 - CDBG COMMITTED FUNDS ADJUSTMENT

Status: Open 1/25/1999 12:00:00 AM

Location: ,

Objective: Outcome:

Matrix Code: Unprogrammed Funds (22)

National Objective:

Activity to prevent, prepare for, and respond to Coronavirus: No

Initial Funding Date: 01/01/1992

Description:

IDIS CONVERSION ADJUSTMENT

Financing

	Fund Type	Grant Year	Grant	Funded Amount	Drawn In Program Year	Drawn Thru Program Year
		Pre-2015		\$16,731,716.24	\$0.00	\$0.00
		1992	B92UC270005		\$0.00	\$2,000.00
CDBG	-N	1993	B93UC270005		\$0.00	\$5,969,080.37
CDBG	EN	1994	B94UC270005		\$0.00	\$6,012,645.18
		1995	B95UC270005		\$0.00	\$3,558,551.33
		1996	B96UC270005		\$0.00	\$1,189,439.36
Total	Total			\$16,731,716.24	\$0.00	\$16,731,716.24

Proposed Accomplishments

Actual Accomplishments

Number assisted: White: Black/African American: Asian: American Indian/Alaskan Native: Native Hawaiian/Other Pacific Islander: American Indian/Alaskan Native & White: Asian White: Black/African American & White: American Indian/Alaskan Native & Black/African American:	Owner		Rent	ter		Total	P	Person	
Number assisted.	Total	Hispanic	Total	Hispanic	Total	Hispanic	Total	Hispanic	
White:					0	0			
Black/African American:					0	0			
Asian:					0	0			
American Indian/Alaskan Native:					0	0			
Native Hawaiian/Other Pacific Islander:					0	0			
American Indian/Alaskan Native & White:					0	0			
Asian White:					0	0			
Black/African American & White:					0	0			
American Indian/Alaskan Native & Black/African American:					0	0			
Other multi-racial:					0	0			

PR03 - ST. LOUIS COUNTY Page: 1 of 160



Date: 12-Jul-2023 Time: 10:47

Page: 2

Asian/Pacific Islander:					0	0		
Hispanic:					0	0		
Total:	0	0	0	0	0	0	0	0
Female-headed Households:					0			

Female-headed Households:

Income Category:	Owner	Renter	Total	Person
Extremely Low			0	
Low Mod			0	
Moderate			0	
Non Low Moderate			0	
Total	0	0	0	0
Percent Low/Mod				

Annual Accomplishments

No data returned for this view. This might be because the applied filter excludes all data.

PR03 - ST. LOUIS COUNTY Page: 2 of 160



Date: 12-Jul-2023 Time: 10:47

Page: 3

PGM Year: 2019

Project: 0012 - City of Proctor - A Playground for EveryBODY

IDIS Activity: 3319 - City of Proctor - A Playground for EveryBODY

Status: Completed 11/3/2022 2:21:19 PM

Location: 100 Pionk Dr Proctor, MN 55810-1705

Objective: Create suitable living environments

Outcome: Availability/accessibility

Matrix Code: Parks, Recreational Facilities (03F) National Objective: LMC

Activity to prevent, prepare for, and respond to Coronavirus: No

Initial Funding Date: 10/29/2019

Description:

Construction of an all inclusive accessible playground with special features that accommodate persons with disabilities.

The CDBG request will address removal of wood chips and replacement with hard surfacing to create access for persons with a disability or mobility impairment.

Financing

	Fund Type	Grant Year	Grant	Funded Amount	Drawn In Program Year	Drawn Thru Program Year
CDBG	EN	2018	B18UC270005	\$1,644.69	\$0.00	\$1,644.69
CDBG	EIN	2019	B19UC270005	\$48,355.31	\$0.00	\$48,355.31
Total	Total			\$50,000.00	\$0.00	\$50,000.00

Proposed Accomplishments

Public Facilities: 1

Actual Accomplishments

Number assisted: White: Black/African American: Asian: American Indian/Alaskan Native: Native Hawaiian/Other Pacific Islander: American Indian/Alaskan Native & White: Asian White: Black/African American & White: American Indian/Alaskan Native & Black/African American: Other multi-racial:	Owner		Rent	Renter		Total		Person	
Number assisted.	Total	Hispanic	Total	Hispanic	Total	Hispanic	Total	Hispanic	
White:	0	0	0	0	0	0	1	0	
Black/African American:	0	0	0	0	0	0	0	0	
Asian:	0	0	0	0	0	0	0	0	
American Indian/Alaskan Native:	0	0	0	0	0	0	0	0	
Native Hawaiian/Other Pacific Islander:	0	0	0	0	0	0	0	0	
American Indian/Alaskan Native & White:	0	0	0	0	0	0	0	0	
Asian White:	0	0	0	0	0	0	0	0	
Black/African American & White:	0	0	0	0	0	0	0	0	
American Indian/Alaskan Native & Black/African American:	0	0	0	0	0	0	0	0	
Other multi-racial:	0	0	0	0	0	0	0	0	
Asian/Pacific Islander:	0	0	0	0	0	0	0	0	

PR03 - ST. LOUIS COUNTY Page: 3 of 160



Date: 12-Jul-2023 Time: 10:47

Page: 4

Hispanic:	0	0	0	0	0	0	0	0
Total:	0	0	0	0	0	0	1	0
Female-headed Households:	0		0		0			

Income Category:				
5 ,	Owner	Renter	Total	Person
Extremely Low	0	0	0	0
Low Mod	0	0	0	1
Moderate	0	0	0	0
Non Low Moderate	0	0	0	0
Total	0	0	0	1
Percent Low/Mod				100.0%

Annual Accomplishments

Years	Accomplishment Narrative	# Benefitting
2019	No accomplishment during 2019. The City of Proctor experienced loss of staff to carry out the CDBG activity. Community Development staff are providing technical assistance to aid with the project's undertaking. Completion will not occur until summer 2021.	
2020	No accomplishment during the 2020 program year. Construction is still anticipated for summer 2021.	
2021	Purchase of the poured-in-place surface material was completed in 2021, and it will be installed during the 2022 construction season. Project completion has been pushed back to fall 2022 because of delay in availability of the surfacing product.	
2022	Constructed an all inclusive playground that accommodates persons with disabilities. Project was delayed due to COVID and supply chain issues.	

PR03 - ST. LOUIS COUNTY Page: 4 of 160



Objective:

Date: 12-Jul-2023 Time: 10:47

Page: 5

PGM Year: 2019

Project: 0015 - City of Buhl - City-Wide Water and Sewer Sanitary Sewer Improvements

IDIS Activity: 3322 - City of Buhl - City-Wide Water and Sanitary Sewer Improvements

Status: Completed 5/23/2022 3:13:20 PM

Outcome:

PO Box 704 PO Box 704 MN Buhl, MN 55713-0704 Sustainability Location:

> Matrix Code: Water/Sewer Improvements (03J) National Objective: LMA

Create suitable living environments

Activity to prevent, prepare for, and respond to Coronavirus: No

Initial Funding Date: 10/29/2019

Description:

Comprehensive city-wide reconstruction of water, sanitary sewer, and storm sewer utilities.

Financing

	Fund Type	Grant Year	Grant	Funded Amount	Drawn In Program Year	Drawn Thru Program Year
CDBG	EN	2019	B19UC270005	\$140,000.00	\$0.00	\$140,000.00
Total	Total			\$140,000.00	\$0.00	\$140,000.00

Proposed Accomplishments

People (General): 720

Total Population in Service Area: 720 Census Tract Percent Low / Mod: 54.17

Annual Accomplishments

Years	Accomplishment Narrative	# Benefitting
2019	No activity during 2019. Remaining funding has been secured and the project was bid in spring 2020. Construction will start in the summer of 2020 with completion anticipated by summer 2021 due to the large scale of the project.	
2020	Project was to start spring 2020, but COVID-19 delayed the project. Construction started late in the summer of 2020. All CDBG money is drawn, but entire project completion is anticipated by summer 2021 due to the large scale of the project.	
2021	The city-wide infrastructure project has reached substantial completion and is benefitting the community with improved water, sanitary sewer, and storm sewer utility systems.	

Page: 5 of 160 PR03 - ST. LOUIS COUNTY



Date: 12-Jul-2023 Time: 10:47

Page: 6

PGM Year: 2020

Project: 0002 - Accessible Space - Winston Court Rehabilitation

IDIS Activity: 3409 - Accessible Space - Winston Court Rehabilitation

Status: Completed 5/25/2022 9:25:21 AM

Location: 710 E 31st St Hibbing, MN 55746-2587

Objective: Provide decent affordable housing

Outcome: Sustainability

Matrix Code: Rehab; Multi-Unit Residential (14B) National Objective: LMH

Activity to prevent, prepare for, and respond to Coronavirus: No

Initial Funding Date: 09/01/2020

Description:

Winston Court is an 18 unit apartment complex for persons with a traumatic brain injury, physical disability, or mobility impairment.

CDBG funding will aid replacement of kitchen cabinets and counter-tops in 16 units.

Financing

	Fund Type	Grant Year	Grant	Funded Amount	Drawn In Program Year	Drawn Thru Program Year
CDBG	EN	2020	B20UC270005	\$25,000.00	\$0.00	\$25,000.00
Total	Total			\$25,000.00	\$0.00	\$25,000.00

Proposed Accomplishments

Housing Units: 16

Actual Accomplishments

No contrary and intende	Owner		Renter		Total		Person	
Number assisted:	Total	Hispanic	Total	Hispanic	Total	Hispanic	Total	Hispanic
White:	0	0	5	0	5	0	0	0
Black/African American:	0	0	0	0	0	0	0	0
Asian:	0	0	0	0	0	0	0	0
American Indian/Alaskan Native:	0	0	0	0	0	0	0	0
Native Hawaiian/Other Pacific Islander:	0	0	0	0	0	0	0	0
American Indian/Alaskan Native & White:	0	0	0	0	0	0	0	0
Asian White:	0	0	0	0	0	0	0	0
Black/African American & White:	0	0	0	0	0	0	0	0
American Indian/Alaskan Native & Black/African American:	0	0	0	0	0	0	0	0
Other multi-racial:	0	0	0	0	0	0	0	0
Asian/Pacific Islander:	0	0	0	0	0	0	0	0
Hispanic:	0	0	0	0	0	0	0	0

PR03 - ST. LOUIS COUNTY Page: 6 of 160



Date: 12-Jul-2023

Time: 10:47

Page: 7

Total:	0	0	5	0	5	0	0	0
Female-headed Households:	0		0		0			

Income Category:				
3 ,	Owner	Renter	Total	Person
Extremely Low	0	0	0	0
Low Mod	0	5	5	0
Moderate	0	0	0	0
Non Low Moderate	0	0	0	0
Total	0	5	5	0
Percent Low/Mod		100.0%	100.0%	

Annual Accomplishments

YearsAccomplishment Narrative# Benefitting2020No progress during 2020 in part due to the COVID-19 pandemic, increased materials cost, and lack of contractors. Project start is anticipated for July 2021.2021Rehabilitation of 5 units was completed. Limited funding prohibited the rehab of a greater number of the units.

PR03 - ST. LOUIS COUNTY Page: 7 of 160



Objective:

Date: 12-Jul-2023 Time: 10:47

Page: 8

PGM Year: 2020

Project: 0007 - AEOA Single Family Rehabilitation Loan Program

IDIS Activity: 3410 - AEOA Single Family Rehabilitation Loan Program

Status: Completed 6/2/2022 4:42:35 PM

Location: 3428 Swinnerton Rd Hibbing, MN 55746-8131 Outcome: Sustainability

Matrix Code: Rehab; Single-Unit Residential (14A) National Objective: LMH

Provide decent affordable housing

Activity to prevent, prepare for, and respond to Coronavirus: No

Initial Funding Date: 09/01/2020

Description:

County-wide program assists home owners with energy improvements and rehabilitation of heating, electrical, plumbing, and structural systems.

Funding is provided as a 10-year, deferred loan.

Comprehensive rehabilitation results through leveraging funds from state and federal programs AEOA administrates.

Financing

	Fund Type	Grant Year	Grant	Funded Amount	Drawn In Program Year	Drawn Thru Program Year
		2017	B17UC270005	\$75,156.01	\$0.00	\$75,156.01
CDBG	EN	2018	B18UC270005	\$32,891.89	\$0.00	\$32,891.89
CDBG		2020	B20UC270005	\$25,312.12	\$0.00	\$25,312.12
	PI			\$91,639.98	\$0.00	\$91,639.98
Total	Total			\$225,000.00	\$0.00	\$225,000.00

Proposed Accomplishments

Housing Units: 15

Actual Accomplishments

Number assistad	Owner		Renter		Total		Person	
Number assisted:	Total	Hispanic	Total	Hispanic	Total	Hispanic	Total	Hispanic
White:	21	0	0	0	21	0	0	0
Black/African American:	0	0	0	0	0	0	0	0
Asian:	0	0	0	0	0	0	0	0
American Indian/Alaskan Native:	0	0	0	0	0	0	0	0
Native Hawaiian/Other Pacific Islander:	0	0	0	0	0	0	0	0
American Indian/Alaskan Native & White:	0	0	0	0	0	0	0	0
Asian White:	0	0	0	0	0	0	0	0
Black/African American & White:	0	0	0	0	0	0	0	0
American Indian/Alaskan Native & Black/African American:	0	0	0	0	0	0	0	0

PR03 - ST. LOUIS COUNTY Page: 8 of 160



Date: 12-Jul-2023 Time: 10:47

Page: 9

Other multi-racial:	0	0	0	0	0	0	0	0
Asian/Pacific Islander:	0	0	0	0	0	0	0	0
Hispanic:	0	0	0	0	0	0	0	0
Total:	21	0	0	0	21	0	0	0
Female-headed Households:	16		0		16			

Income Category:

moomo catogory.	Owner	Renter	Total	Person
Extremely Low	0	0	0	0
Low Mod	21	0	21	0
Moderate	0	0	0	0
Non Low Moderate	0	0	0	0
Total	21	0	21	0
Percent Low/Mod	100.0%		100.0%	

Annual Accomplishments

Years	Accomplishment Narrative	# Benefitting
2020	21 Households were provided rehab or maintenance repair assistance during the 2020 program year.	
2021	An additional 20 homeowners were assisted in 2021.	

PR03 - ST. LOUIS COUNTY Page: 9 of 160



Date: 12-Jul-2023 Time: 10:47

Page: 10

PGM Year: 2020

Project: 0009 - One Roof Community Housing - Acquisition-Rehabilitation-Resale Project

IDIS Activity: 3412 - One Roof Community Housing - Acquisition-Rehabilitation-Resale Project

Status: Completed 7/6/2023 4:40:35 PM

4844 Hermantown Rd Hermantown, MN 55811-4342

Outcome: Availability/accessibility

Objective:

Provide decent affordable housing

Matrix Code: Acquisition for Rehabilitation (14G)

National Objective: LMH

Activity to prevent, prepare for, and respond to Coronavirus: No

Initial Funding Date: 09/01/2020

Description:

Location:

Acquisition and rehabilitation of one blighted, vacant or foreclosed home targeted for southern St.

Louis County (Hermantown, Proctor, and surrounding townships).

Resale to first-time homebuyers within One Roo land trust program provides permanent affordable units.

Financing

	Fund Type	Grant Year	Grant	Funded Amount	Drawn In Program Year	Drawn Thru Program Year
CDBG	EN	2020	B20UC270005	\$25,000.00	\$0.00	\$25,000.00
Total	Total			\$25,000.00	\$0.00	\$25,000.00

Proposed Accomplishments

Housing Units: 1

Actual Accomplishments

Number assisted:	(Owner Renter		er	Total		Person	
Number assisted:	Total	Hispanic	Total	Hispanic	Total	Hispanic	Total	Hispanic
White:	1	0	0	0	1	0	0	0
Black/African American:	0	0	0	0	0	0	0	0
Asian:	0	0	0	0	0	0	0	0
American Indian/Alaskan Native:	0	0	0	0	0	0	0	0
Native Hawaiian/Other Pacific Islander:	0	0	0	0	0	0	0	0
American Indian/Alaskan Native & White:	0	0	0	0	0	0	0	0
Asian White:	0	0	0	0	0	0	0	0
Black/African American & White:	0	0	0	0	0	0	0	0
American Indian/Alaskan Native & Black/African American:	0	0	0	0	0	0	0	0
Other multi-racial:	0	0	0	0	0	0	0	0
Asian/Pacific Islander:	0	0	0	0	0	0	0	0
Hispanic:	0	0	0	0	0	0	0	0

PR03 - ST. LOUIS COUNTY Page: 10 of 160



Date: 12-Jul-2023 Time: 10:47

Page: 11

Total:	1	0	0	0	1	0	0	0
Female-headed Households:	1		0		1			

Income Category: Renter Owner Total Person Extremely Low 0 0 0 0 Low Mod 0 0 Moderate 0 Non Low Moderate 0 0 0 0 0 Total 0 Percent Low/Mod 100.0% 100.0%

Annual Accomplishments

Years	Accomplishment Narrative	# Benefitting
2020	2020 CDBG award will be used in conjunction with 2021 CDBG.	
2021	One Roof Community Housing purchases homes, rehabilitates them, and then sells them through their Community Land Trust to ensure permanent affordability of the home upon each resale.	
2023	One Roof purchased a home completed a full rehabilitation. Upon completion, it was sold to a homebuyer under the land trust program. Sale occurred in the spring of 2023.	

PR03 - ST. LOUIS COUNTY Page: 11 of 160



Date: 12-Jul-2023 Time: 10:47

Page: 12

PGM Year: 2020

Project: 0010 - Vermilion Housing Corporation - Rental Rehabilitation

IDIS Activity: 3413 - Vermilion Housing Corporation - Rental Rehabilitation

Status: Completed 4/11/2023 12:00:00 AM

Location: 101 Cedar St Tower, MN 55790-9542

Objective: Provide decent affordable housing

Outcome: Affordability

Matrix Code: Rehab; Multi-Unit Residential (14B) National Objective: LMH

Activity to prevent, prepare for, and respond to Coronavirus: No

Initial Funding Date: 09/01/2020

Description:

Vermilion Housing owns 52 affordable rental units in Tower and Soudan. Project consists of updating 14 units with new stoves and refrigerators.

Financing

	Fund Type	Grant Year	Grant	Funded Amount	Drawn In Program Year	Drawn Thru Program Year
CDBG	EN	2020	B20UC270005	\$18,000.00	\$7,699.51	\$18,000.00
Total	Total			\$18,000.00	\$7,699.51	\$18,000.00

Proposed Accomplishments

Housing Units: 14

Actual Accomplishments

Number accided	Owner		Renter		Total		Person	
Number assisted:	Total	Hispanic	Total	Hispanic	Total	Hispanic	Total	Hispanic
White:	0	0	13	0	13	0	0	0
Black/African American:	0	0	0	0	0	0	0	0
Asian:	0	0	0	0	0	0	0	0
American Indian/Alaskan Native:	0	0	3	0	3	0	0	0
Native Hawaiian/Other Pacific Islander:	0	0	0	0	0	0	0	0
American Indian/Alaskan Native & White:	0	0	1	0	1	0	0	0
Asian White:	0	0	0	0	0	0	0	0
Black/African American & White:	0	0	0	0	0	0	0	0
American Indian/Alaskan Native & Black/African American:	0	0	0	0	0	0	0	0
Other multi-racial:	0	0	0	0	0	0	0	0
Asian/Pacific Islander:	0	0	0	0	0	0	0	0
Hispanic:	0	0	0	0	0	0	0	0

PR03 - ST. LOUIS COUNTY Page: 12 of 160



Date: 12-Jul-2023 Time: 10:47

Page: 13

Total:	0	0	17	0	17	0	0	0
Female-headed Households:	0		8		8			

Income Category:				
come category.	Owner	Renter	Total	Person
Extremely Low	0	10	10	0
Low Mod	0	2	2	0
Moderate	0	6	6	0
Non Low Moderate	0	0	0	0
Total	0	18	18	0
Percent Low/Mod		100.0%	100.0%	

Annual Accomplishments

Years	Accomplishment Narrative	# Benefitting
2020	Vermilion Housing made an initial purchase of cooking ranges for 2 units. The COVID-19 pandemic has delayed additional orders from the vendor with all items on backorder.	
2021	Delivery of the appliances has been repeatedly delayed by COVID-19 pandemic impacts. Partial funding draws occur as portions of the order arrive to the local supplier and will continue until completion. No anticipated date for completion can be set.	
2022	Replaced outdated and non-functioning appliances in low-moderate income multifamily rental housing units.	

PR03 - ST. LOUIS COUNTY Page: 13 of 160



Date: 12-Jul-2023 Time: 10:47

Page: 14

PGM Year: 2020

Project: 0027 - Quad City Food Shelf - Food Shelf Operations

IDIS Activity: 3422 - Quad City Food Shelf - Food Shelf Operations

Status: Completed 5/23/2022 3:42:16 PM

Location: 8367 Enterprise Drive NE Mountain Iron, MN 55768

Objective: Create suitable living environments

Outcome: Availability/accessibility

Matrix Code: Food Banks (05W) National Objective: LMC

Activity to prevent, prepare for, and respond to Coronavirus: No

Initial Funding Date: 09/01/2020

Description:

Assistance with salary for a part-time coordinatormanager for the food shelf program. QCFS is the largest food shelf in the area and is operated primarily with volunteers.

It serves the communities of Virginia, Eveleth, Gilbert, and Mountain Iron.

Financing

	Fund Type	Grant Year	Grant	Funded Amount	Drawn In Program Year	Drawn Thru Program Year
CDBG	EN	2020	B20UC270005	\$13,000.00	\$0.00	\$13,000.00
Total	Total			\$13,000.00	\$0.00	\$13,000.00

Proposed Accomplishments

People (General): 15,564

Actual Accomplishments

Number agains	Owner		Renter		Total		Person	
Number assisted:	Total	Hispanic	Total	Hispanic	Total	Hispanic	Total	Hispanic
White:	0	0	0	0	0	0	5,219	0
Black/African American:	0	0	0	0	0	0	71	0
Asian:	0	0	0	0	0	0	1	0
American Indian/Alaskan Native:	0	0	0	0	0	0	227	0
Native Hawaiian/Other Pacific Islander:	0	0	0	0	0	0	2	0
American Indian/Alaskan Native & White:	0	0	0	0	0	0	71	0
Asian White:	0	0	0	0	0	0	0	0
Black/African American & White:	0	0	0	0	0	0	7	0
American Indian/Alaskan Native & Black/African American:	0	0	0	0	0	0	8	0
Other multi-racial:	0	0	0	0	0	0	0	0
Asian/Pacific Islander:	0	0	0	0	0	0	0	0
Hispanic:	0	0	0	0	0	0	0	0

PR03 - ST. LOUIS COUNTY Page: 14 of 160



Date: 12-Jul-2023

Time: 10:47 Page: 15

Total:	0	0	0	0	0	0	5,606	0
Female-headed Households:	0		0		0			

Income Category:				
,	Owner	Renter	Total	Person
Extremely Low	0	0	0	0
Low Mod	0	0	0	5,606
Moderate	0	0	0	0
Non Low Moderate	0	0	0	0
Total	0	0	0	5,606
Percent Low/Mod				100.0%

Annual Accomplishments

YearsAccomplishment Narrative# Benefitting2020Assistance with food supplies was provided to 5606 persons during 2020.2021Accomplishments for 2021 are reported under IDIS activity #3576

PR03 - ST. LOUIS COUNTY Page: 15 of 160



Date: 12-Jul-2023 Time: 10:47

Page: 16

PGM Year: 2020

Project: 0032 - St. Louis County Administration

IDIS Activity: 3461 - St Louis County - Administration 2020

Status: Completed 5/23/2022 3:43:45 PM

Location:

Objective: Outcome:

> Matrix Code: General Program Administration (21A)

National Objective:

Activity to prevent, prepare for, and respond to Coronavirus: No

Initial Funding Date: 09/01/2020

Description:

Provide for general administration of the CDBG Program.

Financing

	Fund Type	Grant Year	Grant	Funded Amount	Drawn In Program Year	Drawn Thru Program Year
CDBG	EN	2020	B20UC270005	\$395,843.00	\$6,486.90	\$395,843.00
Total	Total			\$395,843.00	\$6,486.90	\$395,843.00

Proposed Accomplishments

Actual Accomplishments

Number and talk	Owner		Renter		Total		Person	
Number assisted:	Total	Hispanic	Total	Hispanic	Total	Hispanic	Total	Hispanic
White:					0	0		
Black/African American:					0	0		
Asian:					0	0		
American Indian/Alaskan Native:					0	0		
Native Hawaiian/Other Pacific Islander:					0	0		
American Indian/Alaskan Native & White:					0	0		
Asian White:					0	0		
Black/African American & White:					0	0		
American Indian/Alaskan Native & Black/African American:					0	0		
Other multi-racial:					0	0		
Asian/Pacific Islander:					0	0		
Hispanic:					0	0		
Total:	0	0	0	0	0	0	0	0
Female-headed Households:					0			

Page: 16 of 160 PR03 - ST. LOUIS COUNTY



Date: 12-Jul-2023 Time: 10:47

Page: 17

Income Category:	Owner	Renter	Total	Person
Extremely Low			0	
Low Mod			0	
Moderate			0	
Non Low Moderate			0	
Total	0	0	0	0
Percent Low/Mod				

Annual Accomplishments

No data returned for this view. This might be because the applied filter excludes all data.

PR03 - ST. LOUIS COUNTY Page: 17 of 160



Date: 12-Jul-2023 Time: 10:47

Page: 18

National Objective: LMC

PGM Year: 2020

Project: 0044 - CV - Advocates for Family Peace: Temporary Housing Support

IDIS Activity: 3476 - CV - Advocates for Family Peace: Temporary Housing Support (2020)

Status: Completed 12/21/2022 11:27:45 AM

Location: 820 9th St N Ste 150 Virginia, MN 55792-2347

Objective: Create suitable living environments

Outcome: Availability/accessibility

Matrix Code: Services for victims of domestic

violence, dating violence, sexual

assault or stalking (05G)

Activity to prevent, prepare for, and respond to Coronavirus: Yes

Initial Funding Date: 11/17/2020

Description:

Funding will be used for rent, deposits, and utilities to help victims experiencing domestic violence find safe housing and connect them to additional community resources.

Financing

	Fund Type	Grant Year	Grant	Funded Amount	Drawn In Program Year	Drawn Thru Program Year
CDBG	EN	2020	B20UW270005	\$10,000.00	\$672.00	\$10,000.00
Total	Total			\$10,000.00	\$672.00	\$10,000.00

Proposed Accomplishments

People (General): 150

Actual Accomplishments

Number assisted	C	Owner	Rent	er		Total	Pe	erson
Number assisted:	Total	Hispanic	Total	Hispanic	Total	Hispanic	Total	Hispanic
White:	0	0	0	0	0	0	116	0
Black/African American:	0	0	0	0	0	0	11	0
Asian:	0	0	0	0	0	0	0	0
American Indian/Alaskan Native:	0	0	0	0	0	0	8	0
Native Hawaiian/Other Pacific Islander:	0	0	0	0	0	0	1	0
American Indian/Alaskan Native & White:	0	0	0	0	0	0	0	0
Asian White:	0	0	0	0	0	0	0	0
Black/African American & White:	0	0	0	0	0	0	0	0
American Indian/Alaskan Native & Black/African American:	0	0	0	0	0	0	0	0
Other multi-racial:	0	0	0	0	0	0	3	0
Asian/Pacific Islander:	0	0	0	0	0	0	0	0
Hispanic:	0	0	0	0	0	0	0	0
Total:	0	0	0	0	0	0	139	0

PR03 - ST. LOUIS COUNTY Page: 18 of 160



Date: 12-Jul-2023

Time: 10:47 Page: 19

Female-headed Househ	nolds:			0	0	0
Income Category:	Owner	Renter	Total	Person		
Extremely Low	0	0	0	0		
Low Mod	0	0	0	117		
Moderate	0	0	0	21		
Non Low Moderate	0	0	0	1		
Total	0	0	0	139		
Percent Low/Mod				99.3%		

Annual Accomplishments

Years	Accomplishment Narrative	# Benefitting
2020	CDBG COVID assistance assisted 1 client.	
2021	CDBG-CV funding was used to provide assistance to 4 clients.	
2022	Assisted 139 clients in 2022 with CARES Funding - CV1.	

PR03 - ST. LOUIS COUNTY Page: 19 of 160



Date: 12-Jul-2023

Time: 10:47 Page: 20

PGM Year: 2020

Project: 0046 - CV - AEOA Homeless Shelter Operations

IDIS Activity: 3478 - CV - AEOA Homeless Shelter Operations (2020)

Status: Completed 5/23/2022 5:08:49 PM

210 3rd St N Virginia, MN 55792-2414

Objective: Create suitable living environments

Outcome: Availability/accessibility

Matrix Code: Operating Costs of Homeless/AIDS

Patients Programs (03T)

National Objective: LMC

Activity to prevent, prepare for, and respond to Coronavirus: Yes

Initial Funding Date: 11/17/2020

Description:

Location:

Due to required procedures to prevent and prepare for COVID 19, shelter operations has seen a dramatic increase.

Shelter rooms need special cleaning requiring increased shelter supplies and maintenance.

Common areas require continuous cleaning and sanitizing, and personal protective wear procedures have been implemented to keep staff and residents safe.

Additional staffing costs and shelter rooms are necessary to meet these needs.

Funding will also be used to purchase a commercial washing machine to keep up with washing demands for residents.

Financing

	Fund Type	Grant Year	Grant	Funded Amount	Drawn In Program Year	Drawn Thru Program Year
CDBG	EN	2020	B20UW270005	\$31,000.00	\$0.00	\$31,000.00
Total	Total			\$31,000.00	\$0.00	\$31,000.00

Proposed Accomplishments

People (General): 125

Actual Accomplishments

Number againted	C)wner	Rent	er		Total	Pe	erson
Number assisted:	Total	Hispanic	Total	Hispanic	Total	Hispanic	Total	Hispanic
White:	0	0	0	0	0	0	61	2
Black/African American:	0	0	0	0	0	0	6	0
Asian:	0	0	0	0	0	0	2	0
American Indian/Alaskan Native:	0	0	0	0	0	0	13	0
Native Hawaiian/Other Pacific Islander:	0	0	0	0	0	0	0	0
American Indian/Alaskan Native & White:	0	0	0	0	0	0	0	0
Asian White:	0	0	0	0	0	0	1	0
Black/African American & White:	0	0	0	0	0	0	4	0
American Indian/Alaskan Native & Black/African American:	0	0	0	0	0	0	3	0
Other multi-racial:	0	0	0	0	0	0	0	0

PR03 - ST. LOUIS COUNTY Page: 20 of 160



Date: 12-Jul-2023 Time: 10:47

Page: 21

Asian/Pacific Islander:	0	0	0	0	0	0	0	0
Hispanic:	0	0	0	0	0	0	0	0
Total:	0	0	0	0	0	0	90	2
Female-headed Households:	0		0		0			

Income Category:

moome oategory.	Owner	Renter	Total	Person
Extremely Low	0	0	0	0
Low Mod	0	0	0	90
Moderate	0	0	0	0
Non Low Moderate	0	0	0	0
Total	0	0	0	90
Percent Low/Mod				100.0%

Annual Accomplishments

YearsAccomplishment Narrative# Benefitting2020CDBG COVID funding assisted with additional sanitizing and supply costs incurred with the pandemic.2021CDBG-CV funding allowed provision of assistance to an additional 22 clients during 2021.

PR03 - ST. LOUIS COUNTY Page: 21 of 160



Date: 12-Jul-2023 Time: 10:47

Page: 22

PGM Year: 2020

Project: 0050 - CV - Quad City Food Shelf - AEOA: Food Shelf Operations

IDIS Activity: 3482 - CV - Quad City Food Shelf - AEOA: Food Shelf Operations (2020)

Status: Completed 5/23/2022 5:17:06 PM

702 S 3rd Ave Virginia, MN 55792-2776

Outcome: Availability/accessibility

Matrix Code: Food Banks (05W) National Objective: LMC

Create suitable living environments

Activity to prevent, prepare for, and respond to Coronavirus: Yes

Initial Funding Date: 11/17/2020

Description:

Location:

Funds will support operating costs, food purchases, and serving supplies to accommodate curb side pick up and take out options, sanitary cleaning supplies, and personal protective equipment to prepare for, and to prevent the spread of COVID 19.

Objective:

Due to the COVID 19 unemploymentjob losses coupled with the federal eligibility changes from 200% to 300% of poverty level, the program has seen great increases in eligible households now using the services.

QCFS is the largest food shelf in the area and is operated primarily with volunteers.

It serves the communities of Virginia, Eveleth, Gilbert, and Mountain Iron.

Financing

	Fund Type	Grant Year	Grant	Funded Amount	Drawn In Program Year	Drawn Thru Program Year
CDBG	EN	2020	B20UW270005	\$10,000.00	\$0.00	\$10,000.00
Total	Total			\$10,000.00	\$0.00	\$10,000.00

Proposed Accomplishments

People (General): 15,564

Actual Accomplishments

Number assisted: White: Black/African American: Asian: American Indian/Alaskan Native: Native Hawaiian/Other Pacific Islander:	Owner		Rent	Renter		Total		Person	
Number assisted.	Total	Hispanic	Total	Hispanic	Total	Hispanic	Total	Hispanic	
White:	0	0	0	0	0	0	5,219	0	
Black/African American:	0	0	0	0	0	0	71	0	
Asian:	0	0	0	0	0	0	1	0	
American Indian/Alaskan Native:	0	0	0	0	0	0	227	0	
Native Hawaiian/Other Pacific Islander:	0	0	0	0	0	0	2	0	
American Indian/Alaskan Native & White:	0	0	0	0	0	0	71	0	
Asian White:	0	0	0	0	0	0	0	0	
Black/African American & White:	0	0	0	0	0	0	17	0	
American Indian/Alaskan Native & Black/African American:	0	0	0	0	0	0	8	0	
Other multi-racial:	0	0	0	0	0	0	0	0	

PR03 - ST. LOUIS COUNTY Page: 22 of 160



ST. LOUIS COUNTY

Date: 12-Jul-2023 Time: 10:47

Time: 10:47 Page: 23

Asian/Pacific Islander: 0 0 0 0 0 0 0 Hispanic: 0 0 0 0 0 0 Total: 0 0 0 0 0 5,616 0 0 0 0 Female-headed Households:

Income Category:

moomo catogory.	Owner	Renter	Total	Person
Extremely Low	0	0	0	0
Low Mod	0	0	0	5,606
Moderate	0	0	0	0
Non Low Moderate	0	0	0	0
Total	0	0	0	5,606
Percent Low/Mod				100.0%

Annual Accomplishments

YearsAccomplishment Narrative# Benefitting2020The QCFS food distribution program converted to a drive-up system of delivery and was very successful during the COVID-19 pandemic.2021Drive-up distribution service was provided to an additional 1,054 clients in 2021.

PR03 - ST. LOUIS COUNTY Page: 23 of 160



Date: 12-Jul-2023

Time: 10:47 Page: 24

PGM Year: 2020

Project: 0079 - CV2 - NORTHEAST ENTREPRENEUR FUND COVID BUSINESS ASSISTANCE

IDIS Activity: 3531 - CV2 - NORTHEAST ENTREPRENEUR FUND COVID BUSINESS ASSISTANCE

Status: Completed 5/24/2022 9:12:18 AM

551 Hat Trick Ave Eveleth, MN 55734-8637

Objective: Create economic opportunities

Outcome: Availability/accessibility

Matrix Code: Micro-Enterprise Assistance (18C) National Objective: LMCMC

Activity to prevent, prepare for, and respond to Coronavirus: Yes

Initial Funding Date: 07/19/2021

Description:

Operational support to deliver COVID-19 programs to area businesses and recovery grants of\$2,000 to eligible businesses.

Financing

Location:

	Fund Type	Grant Year	Grant	Funded Amount	Drawn In Program Year	Drawn Thru Program Year
CDBG	EN	2020	B20UW270005	\$50,000.00	\$0.00	\$50,000.00
Total	Total			\$50,000.00	\$0.00	\$50,000.00

Proposed Accomplishments

People (General): 100

Actual Accomplishments

No week are a conject and	Owner		Rent	Renter		Total		Person	
Number assisted:	Total	Hispanic	Total	Hispanic	Total	Hispanic	Total	Hispanic	
White:	0	0	0	0	0	0	116	0	
Black/African American:	0	0	0	0	0	0	5	0	
Asian:	0	0	0	0	0	0	3	0	
American Indian/Alaskan Native:	0	0	0	0	0	0	6	0	
Native Hawaiian/Other Pacific Islander:	0	0	0	0	0	0	2	0	
American Indian/Alaskan Native & White:	0	0	0	0	0	0	0	0	
Asian White:	0	0	0	0	0	0	0	0	
Black/African American & White:	0	0	0	0	0	0	0	0	
American Indian/Alaskan Native & Black/African American:	0	0	0	0	0	0	0	0	
Other multi-racial:	0	0	0	0	0	0	0	0	
Asian/Pacific Islander:	0	0	0	0	0	0	0	0	
Hispanic:	0	0	0	0	0	0	0	0	
Total:	0	0	0	0	0	0	132	0	

PR03 - ST. LOUIS COUNTY Page: 24 of 160



Date: 12-Jul-2023 Time: 10:47

Page: 25

Female-headed Househ	olds:			0	0	0
Income Category:	Owner	Renter	Total	Person		
Extremely Low	0	0	0	0		
Low Mod	0	0	0	82		
Moderate	0	0	0	50		
Non Low Moderate	0	0	0	0		
Total	0	0	0	132		
Percent Low/Mod				100.0%		

Annual Accomplishments

Years Accomplishment Narrative # Benefitting

2021 COVID-19 tailored financial assistance and technical assistance was provided to 132 clients.

PR03 - ST. LOUIS COUNTY Page: 25 of 160



Date: 12-Jul-2023 Time: 10:47

Page: 26

PGM Year: 2020

Project: 0080 - CV2 - AURORA FOOD SHELF - AEOA

IDIS Activity: 3532 - CV2 - AURORA FOOD SHELF - AEOA

Status: Completed 2/13/2023 5:05:53 PM

Location: 203 S 2nd St E Aurora, MN 55705-1530

Objective: Create suitable living environments

Outcome: Availability/accessibility

Matrix Code: Neighborhood Facilities (03E) National Objective: LMC

Activity to prevent, prepare for, and respond to Coronavirus: Yes

Initial Funding Date: 07/19/2021

Description:

The project will consist of rehab to the newly purchased site of the Aurora Food Shelf as well as the purchase and installation of essential equipment.

The rehab will include enlarging a side door for food deliveries, outside concrete work, purchasinginstalling alarger walk-in freezerrefrigerator unit, replacing the current heating and cooling system, and purchase and installation of shelving.

Financing

	Fund Type	Grant Year	Grant	Funded Amount	Drawn In Program Year	Drawn Thru Program Year
CDBG	EN	2020	B20UW270005	\$91,150.00	\$88,975.00	\$91,150.00
Total	Total			\$91,150.00	\$88,975.00	\$91,150.00

Proposed Accomplishments

Public Facilities: 1

Actual Accomplishments

Number assisted:	Owner		Renter		Total		Person	
Number assisted:	Total	Hispanic	Total	Hispanic	Total	Hispanic	Total	Hispanic
White:	0	0	0	0	0	0	1	0
Black/African American:	0	0	0	0	0	0	0	0
Asian:	0	0	0	0	0	0	0	0
American Indian/Alaskan Native:	0	0	0	0	0	0	0	0
Native Hawaiian/Other Pacific Islander:	0	0	0	0	0	0	0	0
American Indian/Alaskan Native & White:	0	0	0	0	0	0	0	0
Asian White:	0	0	0	0	0	0	0	0
Black/African American & White:	0	0	0	0	0	0	0	0
American Indian/Alaskan Native & Black/African American:	0	0	0	0	0	0	0	0
Other multi-racial:	0	0	0	0	0	0	0	0
Asian/Pacific Islander:	0	0	0	0	0	0	0	0
Hispanic:	0	0	0	0	0	0	0	0

PR03 - ST. LOUIS COUNTY Page: 26 of 160



Date: 12-Jul-2023

Time: 10:47 Page: 27

Total:	0	0	0	0	0	0	1	0
Female-headed Households:	0		0		0			

Income Category:				
	Owner	Renter	Total	Person
Extremely Low	0	0	0	0
Low Mod	0	0	0	1
Moderate	0	0	0	0
Non Low Moderate	0	0	0	0
Total	0	0	0	1
Percent Low/Mod				100.0%

Annual Accomplishments

YearsAccomplishment Narrative# Benefitting2021Plans/design has been completed and the project is in process of bidding. Completion is anticipated by year end 2022.2022Completed rehab to the food shelf, which was seeing increased usage due to service area unemployment during COVID-19. Rehab was done to increase and improve access for clients.

PR03 - ST. LOUIS COUNTY Page: 27 of 160



Objective:

Date: 12-Jul-2023

Time: 10:47 Page: 28

PGM Year: 2020

Project: 0081 - CV2 - CITY OF ORR - OLD CITY HALL IMPROVEMENTS

IDIS Activity: 3533 - CV2 - CITY OF ORR - OLD CITY HALL IMPROVEMENTS

Status: Completed 2/13/2023 5:08:53 PM

> Outcome: Sustainability 4540 Lake St Orr, MN 55771-8316

Location:

Matrix Code: Fire Station/Equipment (03O) National Objective: LMA

Create suitable living environments

Activity to prevent, prepare for, and respond to Coronavirus: Yes

Initial Funding Date: 03/15/2022

Description:

Health and safety improvements to the Old City Hall.

Part of the Old City Hall was converted to livingquarters for emergency response personnel to be used during the pandemic.

The HVAC system for thefacility needs replacement to provide safety and comfort for these personnel.

Financing

	Fund Type	Grant Year	Grant	Funded Amount	Drawn In Program Year	Drawn Thru Program Year
CDBG	EN	2020	B20UW270005	\$25,000.00	\$25,000.00	\$25,000.00
Total	Total			\$25,000.00	\$25,000.00	\$25,000.00

Proposed Accomplishments

Public Facilities: 1

Total Population in Service Area: 255 Census Tract Percent Low / Mod: 58.80

Annual Accomplishments

Years	Accomplishment Narrative	# Benefitting
2021	Project improvements are underway and expected to be complete by fall 2022.	
2022	Health and safety improvements to the Old City Hall. Part of the Old City Hall was converted to living quarters for emergency response personnel to be used during the pandemic. The HVAC system for the facility needs replacement to provide safety and comfort for these personnel. Living quarters for emergency response personnel related to pandemic quarantine.	

Page: 28 of 160 PR03 - ST. LOUIS COUNTY



Date: 12-Jul-2023 Time: 10:47

Page: 29

PGM Year: 2020

Project: 0082 - CV2 - QUAD CITY FOOD SHELF - AEOA

IDIS Activity: 3534 - CV2 - QUAD CITY FOOD SHELF - AEOA

Status: Completed 5/24/2022 9:36:13 AM

Location: 8367 Enterprise Dr NE 8367 ENTERPRISE DR NE Virginia,

MN 55792-4001

Objective: Create suitable living environments

Outcome: Availability/accessibility

Matrix Code: Neighborhood Facilities (03E) National Objective: LMC

Activity to prevent, prepare for, and respond to Coronavirus: Yes

Initial Funding Date: 07/19/2021

Description:

Funds will used to purchase and construct a safety canopy at all entrances.

Curbside services require extensive use of the side entrance.

There is no covering toprotect clients nor volunteers from falling rain, snow, ice, or other weather debris from the metal roof above.

Due to the COVID 19 unemploymentjob losses coupledwith the federal eligibility changes from 200% to 300% of poverty level, the program has seen great increases in eligible households now using the services.

QCFS is the largest food shelf in the area and is operated primarily with volunteers.

It serves the communities of Virginia, Eveleth, Gilbert, and Mountain Iron.

Financing

•						
	Fund Type	Grant Year	Grant	Funded Amount	Drawn In Program Year	Drawn Thru Program Year
CDBG	EN	2020	B20UW270005	\$40,000.00	\$3,232.50	\$40,000.00
Total	Total			\$40,000.00	\$3,232.50	\$40,000.00

Proposed Accomplishments

Public Facilities: 1

Actual Accomplishments

Actual Accomplishments	Owner Re		Pont	Renter		Total		erson
Number assisted:	,	JWITEI	Kent	eı		TOLAI	F	
Number addicted.	Total	Hispanic	Total	Hispanic	Total	Hispanic	Total	Hispanic
White:	0	0	0	0	0	0	3,247	0
Black/African American:	0	0	0	0	0	0	151	0
Asian:	0	0	0	0	0	0	1	0
American Indian/Alaskan Native:	0	0	0	0	0	0	147	0
Native Hawaiian/Other Pacific Islander:	0	0	0	0	0	0	2	0
American Indian/Alaskan Native & White:	0	0	0	0	0	0	45	0
Asian White:	0	0	0	0	0	0	0	0
Black/African American & White:	0	0	0	0	0	0	47	0
American Indian/Alaskan Native & Black/African American:	0	0	0	0	0	0	1	0

PR03 - ST. LOUIS COUNTY Page: 29 of 160



ST. LOUIS COUNTY

Date: 12-Jul-2023 Time: 10:47

Page: 30

Total:	0	0	0	0	0	0	3,645	0
Hispanic:	0	0	0	0	0	0	0	0
Asian/Pacific Islander:	0	0	0	0	0	0	0	0
Other multi-racial:	0	0	0	0	0	0	4	0

Female-headed Households:

Income Category:

3 ,	Owner	Renter	Total	Person
Extremely Low	0	0	0	0
Low Mod	0	0	0	3,645
Moderate	0	0	0	0
Non Low Moderate	0	0	0	0
Total	0	0	0	3,645
Percent Low/Mod				100.0%

Annual Accomplishments

Years Accomplishment Narrative # Benefitting

Addition of a canopy to the facility is complete and provides improved ability to delivery take out meals services to the community.

PR03 - ST. LOUIS COUNTY Page: 30 of 160



Date: 12-Jul-2023

Time: 10:47 Page: 31

PGM Year: 2020

Project: 0083 - CV2 - AEOA - LOCAL FOOD RELIEF EFFORTS

IDIS Activity: 3535 - CV2 - AEOA - LOCAL FOOD RELIEF EFFORTS

Status: Completed 5/24/2022 9:42:17 AM

Location: 702 S 3rd Ave Virginia, MN 55792-2776

Objective: Create suitable living environments

Outcome: Availability/accessibility

Matrix Code: Food Banks (05W) National Objective: LMC

Activity to prevent, prepare for, and respond to Coronavirus: Yes

Initial Funding Date: 07/19/2021

Description:

Project will consist of supplying and distributing boxes of food to low-income households that cannot afford to buy food or that do not have themeans to reach one of the distribution sites.

Households will also have access to personal hygiene kits, baby nutrition and care items, andcleaning supplies.

To successfully deliver these resources, a driver will need to be hired and will utilize the Senior Services' delivery van.

Financing

	Fund Type	Grant Year	Grant	Funded Amount	Drawn In Program Year	Drawn Thru Program Year
CDBG	EN	2020	B20UW270005	\$43,086.00	\$24,359.67	\$43,086.00
Total	Total			\$43,086.00	\$24,359.67	\$43,086.00

Proposed Accomplishments

People (General): 1,000

Actual Accomplishments

Alternation and interest	Owner		Rent	Renter		Total		Person	
Number assisted:	Total	Hispanic	Total	Hispanic	Total	Hispanic	Total	Hispanic	
White:	0	0	0	0	0	0	45	0	
Black/African American:	0	0	0	0	0	0	0	0	
Asian:	0	0	0	0	0	0	0	0	
American Indian/Alaskan Native:	0	0	0	0	0	0	0	0	
Native Hawaiian/Other Pacific Islander:	0	0	0	0	0	0	0	0	
American Indian/Alaskan Native & White:	0	0	0	0	0	0	0	0	
Asian White:	0	0	0	0	0	0	0	0	
Black/African American & White:	0	0	0	0	0	0	2	0	
American Indian/Alaskan Native & Black/African American:	0	0	0	0	0	0	3	0	
Other multi-racial:	0	0	0	0	0	0	0	0	
Asian/Pacific Islander:	0	0	0	0	0	0	0	0	

PR03 - ST. LOUIS COUNTY Page: 31 of 160



Date: 12-Jul-2023 Time: 10:47

Page: 32

Hispanic:	0	0	0	0	0	0	0	0
Total:	0	0	0	0	0	0	50	0
Female-headed Households:	0		0		0			

Income Category:

moomo catogory.	Owner	Renter	Total	Person
Extremely Low	0	0	0	0
Low Mod	0	0	0	10
Moderate	0	0	0	40
Non Low Moderate	0	0	0	0
Total	0	0	0	50
Percent Low/Mod				100.0%

Annual Accomplishments

Years Accomplishment Narrative # Benefitting

2021 AEOA provided food boxes containing fresh produce and other commodities to households impacted by the COVID-19 pandemic.

PR03 - ST. LOUIS COUNTY Page: 32 of 160



Date: 12-Jul-2023 Time: 10:47

Page: 33

PGM Year: 2020

Project: 0084 - CV2 - AEOA - TECHCONNECT

IDIS Activity: 3536 - CV2 - AEOA - TECHCONNECT

Status: Completed 5/24/2022 9:48:59 AM

Location: 702 S 3rd Ave Virginia, MN 55792-2776

Objective: Create suitable living environments

Outcome: Availability/accessibility

Matrix Code: Other Public Services Not Listed in

05A-05Y, 03T (05Z)

National Objective: LMC

Activity to prevent, prepare for, and respond to Coronavirus: Yes

Initial Funding Date: 07/19/2021

Description:

Project will consist of supplying 50 computers along with internet access, through T-Mobile and PCs for People, to 50 people at 200% below the poverty level. This needed resource will help families and seniors with the ability to attend appointments virtually, apply for jobs online, gain or further their education, tend to their mental health, and otherwise engage with the internet like every other person to improve their lives.

Financing

	Fund Type	Grant Year	Grant	Funded Amount	Drawn In Program Year	Drawn Thru Program Year
CDBG	EN	2020	B20UW270005	\$25,093.00	\$14,628.03	\$25,093.00
Total	Total			\$25,093.00	\$14,628.03	\$25,093.00

Proposed Accomplishments

People (General): 50

Actual Accomplishments

Number assisted	C	Owner	Renter			Total	Person	
Number assisted:	Total	Hispanic	Total	Hispanic	Total	Hispanic	Total	Hispanic
White:	0	0	0	0	0	0	44	0
Black/African American:	0	0	0	0	0	0	0	0
Asian:	0	0	0	0	0	0	1	0
American Indian/Alaskan Native:	0	0	0	0	0	0	0	0
Native Hawaiian/Other Pacific Islander:	0	0	0	0	0	0	0	0
American Indian/Alaskan Native & White:	0	0	0	0	0	0	3	0
Asian White:	0	0	0	0	0	0	0	0
Black/African American & White:	0	0	0	0	0	0	0	0
American Indian/Alaskan Native & Black/African American:	0	0	0	0	0	0	0	0
Other multi-racial:	0	0	0	0	0	0	2	0
Asian/Pacific Islander:	0	0	0	0	0	0	0	0
Hispanic:	0	0	0	0	0	0	0	0

PR03 - ST. LOUIS COUNTY Page: 33 of 160



Date: 12-Jul-2023 Time: 10:47

Page: 34

Total:	0	0	0	0	0	0	50	0
Female-headed Households:	0		0		0			

Income Category:

moome dategory.	Owner	Renter	Total	Person
Extremely Low	0	0	0	0
Low Mod	0	0	0	47
Moderate	0	0	0	3
Non Low Moderate	0	0	0	0
Total	0	0	0	50
Percent Low/Mod				100.0%

Annual Accomplishments

Years Accomplishment Narrative # Benefitting

AEOA provided 50 clients with refurbished computers, hot spots, or internet access during the COVID-19 pandemic.

PR03 - ST. LOUIS COUNTY Page: 34 of 160



Date: 12-Jul-2023 Time: 10:47

Page: 35

PGM Year: 2020

Project: 0086 - CV2 - FLOODWOOD SERVICES & TRAINING - SAFETY/PPE

IDIS Activity: 3538 - CV2 - FLOODWOOD SERVICES & TRAINING - SAFETY/PPE

Status: Completed 5/24/2022 9:57:02 AM

601 Ash St Floodwood, MN 55736-8177

Objective: Create suitable living environments

Outcome: Sustainability

Matrix Code: Services for Persons with Disabilities

National Objective: LMC

(05B)

Activity to prevent, prepare for, and respond to Coronavirus: Yes

Initial Funding Date: 07/19/2021

Description:

Location:

Floodwood Services and Training provides day services to older adults and individuals with disabilities alongwith community recycling and Meals on Wheels programs. Funding will be used for ongoing increase totransportation costs; personal protective equipment; and cleaning supplies.

Financing

	Fund Type	Grant Year	Grant	Funded Amount	Drawn In Program Year	Drawn Thru Program Year
CDBG	EN	2020	B20UW270005	\$25,500.00	\$3,839.77	\$25,500.00
Total	Total			\$25,500.00	\$3,839.77	\$25,500.00

Proposed Accomplishments

People (General): 35

Actual Accomplishments

Niverbay appleted.	C	Owner	Renter			Total	Person	
Number assisted:	Total	Hispanic	Total	Hispanic	Total	Hispanic	Total	Hispanic
White:	0	0	0	0	0	0	70	0
Black/African American:	0	0	0	0	0	0	1	0
Asian:	0	0	0	0	0	0	0	0
American Indian/Alaskan Native:	0	0	0	0	0	0	3	0
Native Hawaiian/Other Pacific Islander:	0	0	0	0	0	0	0	0
American Indian/Alaskan Native & White:	0	0	0	0	0	0	0	0
Asian White:	0	0	0	0	0	0	0	0
Black/African American & White:	0	0	0	0	0	0	0	0
American Indian/Alaskan Native & Black/African American:	0	0	0	0	0	0	0	0
Other multi-racial:	0	0	0	0	0	0	0	0
Asian/Pacific Islander:	0	0	0	0	0	0	0	0
Hispanic:	0	0	0	0	0	0	0	0

PR03 - ST. LOUIS COUNTY Page: 35 of 160



Date: 12-Jul-2023

Time: 10:47 Page: 36

Total:	0	0	0	0	0	0	74	0
Female-headed Households:	0		0		0			

Income Category:				
3 7	Owner	Renter	Total	Person
Extremely Low	0	0	0	0
Low Mod	0	0	0	74
Moderate	0	0	0	0
Non Low Moderate	0	0	0	0
Total	0	0	0	74
Percent Low/Mod				100.0%

Annual Accomplishments

Years Accomplishment Narrative # Benefitting

Floodwood Services & Training used CV round 2 funding to continue providing protective equipment and cleaning supplies for its clients and employees.

PR03 - ST. LOUIS COUNTY Page: 36 of 160



Date: 12-Jul-2023 Time: 10:47

Page: 37

PGM Year: 2020

Project: 0087 - CV2 - HIBBING HRA - MOVING TO WELLNESS COORDINATOR

IDIS Activity: 3539 - CV2 - HIBBING HRA - MOVING TO WELLNESS COORDINATOR

Status: Completed 2/13/2023 5:13:52 PM

3115 7th Ave E Hibbing, MN 55746-2625

Objective: Create suitable living environments

Outcome: Availability/accessibility

Matrix Code: Health Services (05M) National Objective: LMC

Activity to prevent, prepare for, and respond to Coronavirus: Yes

Initial Funding Date: 07/19/2021

Description:

Location:

The project consists of financing the wage for the Moving to Wellness Coordinator position and other administrative responsibilities.

The Coordinator will serve as the central liaison for all efforts to protect resident health.

Duties will include: assist in telehealth services, manage preventative screenings and free clinics for residents, educate residents to prevent the further spread of COVID-19, meet with all work able tenants to understand employment struggles, refer them to supportive services, and empower residents to succeed.

Financing

	Fund Type	Grant Year	Grant	Funded Amount	Drawn In Program Year	Drawn Thru Program Year
CDBG	EN	2020	B20UW270005	\$73,000.00	\$59,716.07	\$73,000.00
Total	Total			\$73,000.00	\$59,716.07	\$73,000.00

Proposed Accomplishments

People (General): 54

Actual Accomplishments

N. J. State	Owner		Rent	Renter		Total		Person	
Number assisted:	Total	Hispanic	Total	Hispanic	Total	Hispanic	Total	Hispanic	
White:	0	0	0	0	0	0	319	6	
Black/African American:	0	0	0	0	0	0	38	0	
Asian:	0	0	0	0	0	0	0	0	
American Indian/Alaskan Native:	0	0	0	0	0	0	12	0	
Native Hawaiian/Other Pacific Islander:	0	0	0	0	0	0	0	0	
American Indian/Alaskan Native & White:	0	0	0	0	0	0	0	0	
Asian White:	0	0	0	0	0	0	0	0	
Black/African American & White:	0	0	0	0	0	0	3	0	
American Indian/Alaskan Native & Black/African American:	0	0	0	0	0	0	0	0	
Other multi-racial:	0	0	0	0	0	0	0	0	
Asian/Pacific Islander:	0	0	0	0	0	0	0	0	

PR03 - ST. LOUIS COUNTY Page: 37 of 160



ST. LOUIS COUNTY

Date: 12-Jul-2023

Time: 10:47 Page: 38

Hispanic:	0	0	0	0	0	0	0	0
Total:	0	0	0	0	0	0	372	6
Female-headed Households:	0		0		0			

Income Category:				
meeme category.	Owner	Renter	Total	Person
Extremely Low	0	0	0	0
Low Mod	0	0	0	347
Moderate	0	0	0	25
Non Low Moderate	0	0	0	0
Total	0	0	0	372
Percent Low/Mod				100.0%

Annual Accomplishments

2022

Years Accomplishment Narrative # Benefitting

2021 Assistance was provided to 10 persons assisting with removal of barriers to their obtaining work, improved health, and quality of life.

The project consisted of financing the wage for the Moving to Wellness Coordinator position and other administrative responsibilities. The Coordinator served as the central liaison for all efforts to protect resident health. Duties included: assist in telehealth services, manage preventative screenings and free clinics for residents, educate residents to prevent the further spread of COVID-19, meet with all work able tenants to understand employment struggles, refer them to supportive services, and empower residents to succeed.

PR03 - ST. LOUIS COUNTY Page: 38 of 160



Date: 12-Jul-2023 Time: 10:47

Page: 39

PGM Year: 2020

Project: 0088 - CV2 - IRON RANGE PARTNERSHIP FOR SUSTAINABILITY - GARDEN

IDIS Activity: 3540 - CV2 - IRON RANGE PARTNERSHIP FOR SUSTAINABILITY - GARDEN

Status: Completed 12/21/2022 11:39:02 AM

442 Pine Mill Ct Virginia, MN 55792-3097

Objective: Create suitable living environments

Outcome: Availability/accessibility

Matrix Code: Food Banks (05W) National Objective: LMC

Activity to prevent, prepare for, and respond to Coronavirus: Yes

Initial Funding Date: 08/12/2021

Description:

Location:

Iron Range Partnership for Sustainability operates a community food forest and garden adjacent to the largest subsidized housing site in the community.

The food is available to anyone who wishes to access it and is a renewable resource.

With the increased food insecurity as a result of COVID-19, it is more important than ever to invest in edible localhealthy produce that reinforces a resilient local food supply into the future.

The funds will be used to hire a gardener to tend to the food forest, garden plot, and to assist the public inharvesting when the fruits and vegetables are ripe.

A small portion will pay for extra time promoting and advertising of the garden by the Growing Together Coordinator.

Financing

	Fund Type	Grant Year	Grant	Funded Amount	Drawn In Program Year	Drawn Thru Program Year
CDBG	EN	2020	B20UW270005	\$18,520.00	\$10,873.32	\$18,520.00
Total	Total			\$18,520.00	\$10,873.32	\$18,520.00

Proposed Accomplishments

People (General): 100

Actual Accomplishments

North an are interest.	Owner		Rent	Renter		Total		erson
Number assisted:	Total	Hispanic	Total	Hispanic	Total	Hispanic	Total	Hispanic
White:	0	0	0	0	0	0	144	8
Black/African American:	0	0	0	0	0	0	20	0
Asian:	0	0	0	0	0	0	2	0
American Indian/Alaskan Native:	0	0	0	0	0	0	5	0
Native Hawaiian/Other Pacific Islander:	0	0	0	0	0	0	0	0
American Indian/Alaskan Native & White:	0	0	0	0	0	0	6	0
Asian White:	0	0	0	0	0	0	0	0
Black/African American & White:	0	0	0	0	0	0	0	0
American Indian/Alaskan Native & Black/African American:	0	0	0	0	0	0	4	0
Other multi-racial:	0	0	0	0	0	0	8	0

PR03 - ST. LOUIS COUNTY Page: 39 of 160



Date: 12-Jul-2023 Time: 10:47

Page: 40

Asian/Pacific Islander:	0	0	0	0	0	0	0	0
Hispanic:	0	0	0	0	0	0	0	0
Total:	0	0	0	0	0	0	189	8
Female-headed Households:	0		0		0			

Income Category:				
	Owner	Renter	Total	Person
Extremely Low	0	0	0	0
Low Mod	0	0	0	135
Moderate	0	0	0	48
Non Low Moderate	0	0	0	0
Total	0	0	0	183
Percent Low/Mod				100.0%

Annual Accomplishments

YearsAccomplishment Narrative# Benefitting2021The garden assisted 90 persons with fresh produce to aid with impacts of the COVID-19 pandemic.2022Assisted 183 clients in 2022 with Cares Funding CV2.

PR03 - ST. LOUIS COUNTY Page: 40 of 160



Objective:

Date: 12-Jul-2023

Time: 10:47 Page: 41

PGM Year: 2020

Project: 0090 - CV2 - SALVATION ARMY HIBBING - FOOD SHELF & MELTING POT MEALS PROGRAM

IDIS Activity: 3542 - CV2 - SALVATION ARMY HIBBING - FOOD SHELF & MELTING POT MEALS PROGRAM

Status: Completed 12/21/2022 12:01:54 PM

> Outcome: Availability/accessibility 107 W Howard St Hibbing, MN 55746-1535

Location:

Matrix Code: Food Banks (05W) National Objective: LMC

Create suitable living environments

Activity to prevent, prepare for, and respond to Coronavirus: Yes

Initial Funding Date: 07/19/2021

Description:

The program provides one meal per day to homeless and low income individuals and families in the Hibbing area and operates a food shelffor families.

Funds will support operating costs, food purchases and serving supplies resulting from COVID-19 impacts.

The meals program isexperiencing increased usage and require use of "to-go" serving materials to accommodate curb side pick up and take out options.

Financing

	Fund Type	Grant Year	Grant	Funded Amount	Drawn In Program Year	Drawn Thru Program Year
CDBG	EN	2020	B20UW270005	\$6,000.00	\$459.90	\$6,000.00
Total	Total			\$6,000.00	\$459.90	\$6,000.00

Proposed Accomplishments

People (General): 3,000

Actual Accomplishments

Number assisted	Owner		Renter		Total		Person	
Number assisted:	Total	Hispanic	Total	Hispanic	Total	Hispanic	Total	Hispanic
White:	0	0	0	0	0	0	10,506	0
Black/African American:	0	0	0	0	0	0	243	0
Asian:	0	0	0	0	0	0	0	0
American Indian/Alaskan Native:	0	0	0	0	0	0	206	0
Native Hawaiian/Other Pacific Islander:	0	0	0	0	0	0	26	0
American Indian/Alaskan Native & White:	0	0	0	0	0	0	211	0
Asian White:	0	0	0	0	0	0	0	0
Black/African American & White:	0	0	0	0	0	0	337	0
American Indian/Alaskan Native & Black/African American:	0	0	0	0	0	0	0	0
Other multi-racial:	0	0	0	0	0	0	238	0
Asian/Pacific Islander:	0	0	0	0	0	0	0	0
Hispanic:	0	0	0	0	0	0	0	0

Page: 41 of 160 PR03 - ST. LOUIS COUNTY



Date: 12-Jul-2023

Time: 10:47 Page: 42

Total:	0	0	0	0	0	0	11,767	0
Female-headed Households:	0		0		0			

income Calegory.				
0 7	Owner	Renter	Total	Person
Extremely Low	0	0	0	0
Low Mod	0	0	0	10,954
Moderate	0	0	0	813
Non Low Moderate	0	0	0	428
Total	0	0	0	12,195
Percent Low/Mod				96.5%

Annual Accomplishments

YearsAccomplishment Narrative# Benefitting2021CDBG-CV funding assisted with providing to go meal supplies and additional food supplies during the COVID-19 pandemic.2022Served 4,284 clients in 2022 using CV2 funding.

PR03 - ST. LOUIS COUNTY Page: 42 of 160



Date: 12-Jul-2023

Time: 10:47 Page: 43

PGM Year: 2020

Project: 0091 - CV2 - SALVATION ARMY VIRGINIA - VIRGINIA SUPPER CLUB - COVID 19 RESPONSE

IDIS Activity: 3543 - SALVATION ARMY VIRGINIA - VIRGINIA SUPPER CLUB - COVID 19 RESPONSE

Status: Completed 8/1/2022 1:10:16 PM

507 S 12th Ave W Virginia, MN 55792-3078

Objective: Create suitable living environments Outcome:

Availability/accessibility

Matrix Code: Food Banks (05W) National Objective: LMC

Activity to prevent, prepare for, and respond to Coronavirus: Yes

Initial Funding Date: 07/19/2021

Description:

Location:

The Salvation Army Supper Club was closed for sit down meals but has continued to serve meals five days a week during the pandemic throughcarry-out.

Plans are in process to reopen for sit down serving along with continued carry-out meals.

Meals served each day has grown from 80 togreater than 100.

The special Thanksgiving and Christmas meals served 250 and 275 respectively compared with pre-COVID numbers of 80 -100.

CDBG-CV2 funding will be used to purchase additional food and carry-out supplies for meals.

Financing

	Fund Type	Grant Year	Grant	Funded Amount	Drawn In Program Year	Drawn Thru Program Year
CDBG	EN	2020	B20UW270005	\$20,000.00	\$1,362.76	\$20,000.00
Total	Total			\$20,000.00	\$1,362.76	\$20,000.00

Proposed Accomplishments

People (General): 3,000

Actual Accomplishments

Number essisted	c)wner	Rente	Renter		Total		erson
Number assisted:	Total	Hispanic	Total	Hispanic	Total	Hispanic	Total	Hispanic
White:	0	0	0	0	0	0	14,443	0
Black/African American:	0	0	0	0	0	0	1,092	0
Asian:	0	0	0	0	0	0	2	0
American Indian/Alaskan Native:	0	0	0	0	0	0	192	0
Native Hawaiian/Other Pacific Islander:	0	0	0	0	0	0	0	0
American Indian/Alaskan Native & White:	0	0	0	0	0	0	92	0
Asian White:	0	0	0	0	0	0	0	0
Black/African American & White:	0	0	0	0	0	0	0	0
American Indian/Alaskan Native & Black/African American:	0	0	0	0	0	0	0	0
Other multi-racial:	0	0	0	0	0	0	1	0

Page: 43 of 160 PR03 - ST. LOUIS COUNTY



ST. LOUIS COUNTY

Date: 12-Jul-2023 Time: 10:47

Page: 44

Asian/Pacific Islander: Hispanic: Total: 15,822 Female-headed Households:

Income Category:				
,	Owner	Renter	Total	Person
Extremely Low	0	0	0	0
Low Mod	0	0	0	15,822
Moderate	0	0	0	0
Non Low Moderate	0	0	0	0
Total	0	0	0	15,822
Percent Low/Mod				100.0%

Annual Accomplishments

Years Accomplishment Narrative # Benefitting

2021 CDBG-CV funding assisted with take out meal supplies and additional food supplies during the COVID-19 pandemic.

PR03 - ST. LOUIS COUNTY Page: 44 of 160



Date: 12-Jul-2023 Time: 10:47

Page: 45

PGM Year: 2020

Project: 0093 - CV2 - UNITED WAY OF NE MN - COVID 19 RELIEF

IDIS Activity: 3545 - CV2 - UNITED WAY OF NE MN - COVID 19 RELIEF

Status: Completed 6/15/2023 9:35:30 AM

Location: 608 East Dr Chisholm, MN 55719-2080

Objective: Provide decent affordable housing

Outcome: Availability/accessibility

Matrix Code: Subsistence Payment (05Q) National Objective: LMC

Activity to prevent, prepare for, and respond to Coronavirus: Yes

Initial Funding Date: 07/19/2021

Description:

Delivery of a program to provide financial assistance with mortgage, rent, and utilities payments to eligiblefamilies impacted by COVID-19.

The program will be coordinated with Range Transitional Housing to enableserving homelessness clients with ESG-CV resources. The United Way voluntarily returned \$150,000 of the grant because of limited requests for assistance.

The returned funding was used in the CV3 application process.

Financing

	Fund Type	Grant Year	Grant	Funded Amount	Drawn In Program Year	Drawn Thru Program Year
CDBG	EN	2020	B20UW270005	\$19,299.97	\$0.00	\$19,299.97
Total	Total			\$19,299.97	\$0.00	\$19,299.97

Proposed Accomplishments

People (General): 150

Actual Accomplishments

Number equipted	C	Owner	Rent	Renter		Total		Person	
Number assisted:	Total	Hispanic	Total	Hispanic	Total	Hispanic	Total	Hispanic	
White:	0	0	0	0	0	0	9	0	
Black/African American:	0	0	0	0	0	0	0	0	
Asian:	0	0	0	0	0	0	0	0	
American Indian/Alaskan Native:	0	0	0	0	0	0	0	0	
Native Hawaiian/Other Pacific Islander:	0	0	0	0	0	0	0	0	
American Indian/Alaskan Native & White:	0	0	0	0	0	0	0	0	
Asian White:	0	0	0	0	0	0	0	0	
Black/African American & White:	0	0	0	0	0	0	0	0	
American Indian/Alaskan Native & Black/African American:	0	0	0	0	0	0	0	0	
Other multi-racial:	0	0	0	0	0	0	0	0	
Asian/Pacific Islander:	0	0	0	0	0	0	0	0	

PR03 - ST. LOUIS COUNTY Page: 45 of 160



Date: 12-Jul-2023 Time: 10:47

Page: 46

Hispanic:	0	0	0	0	0	0	0	0
Total:	0	0	0	0	0	0	9	0
Female-headed Households:	0		0		0			

Income Category:

moomo catogory.	Owner	Renter	Total	Person
Extremely Low	0	0	0	0
Low Mod	0	0	0	0
Moderate	0	0	0	9
Non Low Moderate	0	0	0	0
Total	0	0	0	9
Percent Low/Mod				100.0%

Annual Accomplishments

Years Accomplishment Narrative # Benefitting

Financial assistance with mortgage, rent, and utilities was provided to 9 families.

PR03 - ST. LOUIS COUNTY Page: 46 of 160



Date: 12-Jul-2023 Time: 10:47

Page: 47

PGM Year: 2020

Project: 0094 - CV2 - UNITED WAY OF NE MN - SMILES UNITED PROGRAM

IDIS Activity: 3546 - CV2 - UNITED WAY OF NE MN - SMILES UNITED PROGRAM

Status: Completed 2/13/2023 5:18:19 PM

Location: 608 East Dr Chisholm, MN 55719-2080

Objective: Create suitable living environments

Outcome: Availability/accessibility

Matrix Code: Health Services (05M) National Objective: LMC

Activity to prevent, prepare for, and respond to Coronavirus: Yes

Initial Funding Date: 07/19/2021

Description:

Smiles United is a preventive and restorative dental program that provides care for uninsured and underinsured individuals of all ages.

Services are normally provided through a mobile unit that travels to area schools.

COVID-19 has prevented use of the mobile unit and increased demandfor services because of job loss, reduced income, and loss of insurance benefits to area residents.

United Way will use CDBG-CV2 funding toprovide services at its Chisholm office location.

Funding will be used for staffing, supplies, and space costs.

Financing

	Fund Type	Grant Year	Grant	Funded Amount	Drawn In Program Year	Drawn Thru Program Year
CDBG	EN	2020	B20UW270005	\$30,000.00	\$3,142.31	\$30,000.00
Total	Total			\$30,000.00	\$3,142.31	\$30,000.00

Proposed Accomplishments

People (General): 100

Actual Accomplishments

March an assistant	c	Owner	Rente	Renter		Total		erson
Number assisted:	Total	Hispanic	Total	Hispanic	Total	Hispanic	Total	Hispanic
White:	0	0	0	0	0	0	1,311	0
Black/African American:	0	0	0	0	0	0	32	0
Asian:	0	0	0	0	0	0	1	0
American Indian/Alaskan Native:	0	0	0	0	0	0	23	0
Native Hawaiian/Other Pacific Islander:	0	0	0	0	0	0	0	0
American Indian/Alaskan Native & White:	0	0	0	0	0	0	283	0
Asian White:	0	0	0	0	0	0	0	0
Black/African American & White:	0	0	0	0	0	0	32	0
American Indian/Alaskan Native & Black/African American:	0	0	0	0	0	0	0	0
Other multi-racial:	0	0	0	0	0	0	1	0

PR03 - ST. LOUIS COUNTY Page: 47 of 160



Date: 12-Jul-2023 Time: 10:47

Page: 48

Asian/Pacific Islander:	0	0	0	0	0	0	0	0
Hispanic:	0	0	0	0	0	0	0	0
Total:	0	0	0	0	0	0	1,683	0
Female-headed Households:	0		0		0			

Income Category:

moomo catogory.	Owner	Renter	Total	Person
Extremely Low	0	0	0	0
Low Mod	0	0	0	1,481
Moderate	0	0	0	82
Non Low Moderate	0	0	0	95
Total	0	0	0	1,658
Percent Low/Mod				94.3%

Annual Accomplishments

2022

Years Accomplishment Narrative # Benefitting

2021 Assistance with dental care was provided to 135 persons.

Smiles United is a preventive and restorative dental program that provides care for uninsured and underinsured individuals of all ages. Services are normally provided through a mobile unit that travels to area schools. COVID-19 has prevented use of the mobile unit and increased demand for services because of job loss, reduced income, and loss of insurance benefits to area residents. United Way used CDBG-CV2 funding to provide services at its Chisholm office location. Funding was used for staffing, supplies, and space costs.

PR03 - ST. LOUIS COUNTY Page: 48 of 160



Date: 12-Jul-2023 Time: 10:47

Page: 49

PGM Year: 2020

Project: 0095 - CV2 - ST LOUIS COUNTY - PROGRAM ADMN CV2

IDIS Activity: 3547 - CV2 - ST LOUIS COUNTY - PROGRAM ADMINISTRATION CV2

Status: Open Objective:

Location: , Outcome:

Matrix Code: General Program Administration (21A) National Objective:

Activity to prevent, prepare for, and respond to Coronavirus: Yes

Initial Funding Date: 07/19/2021

Description:

Provide for general administration of the COVID-19 funding received for the CDBG-CV and ESG-CVprograms.

Financing

	Fund Type	Grant Year	Grant	Funded Amount	Drawn In Program Year	Drawn Thru Program Year
CDBG	EN	2020	B20UW270005	\$131,349.00	\$30,700.00	\$51,046.62
Total	Total			\$131,349.00	\$30,700.00	\$51,046.62

Proposed Accomplishments

Actual Accomplishments

Number assisted:	Owner		Renter		Total		Person	
Number assisted:	Total	Hispanic	Total	Hispanic	Total	Hispanic	Total	Hispanic
White:					0	0		
Black/African American:					0	0		
Asian:					0	0		
American Indian/Alaskan Native:					0	0		
Native Hawaiian/Other Pacific Islander:					0	0		
American Indian/Alaskan Native & White:					0	0		
Asian White:					0	0		
Black/African American & White:					0	0		
American Indian/Alaskan Native & Black/African American:					0	0		
Other multi-racial:					0	0		
Asian/Pacific Islander:					0	0		
Hispanic:					0	0		
Total:	0	0	0	0	0	0	0	0
Female-headed Households:					0			

PR03 - ST. LOUIS COUNTY Page: 49 of 160



Date: 12-Jul-2023 Time: 10:47

Page: 50

Income Category:	Owner	Renter	Total	Person
Extremely Low			0	
Low Mod			0	
Moderate			0	
Non Low Moderate			0	
Total	0	0	0	0
Percent Low/Mod				

Annual Accomplishments

No data returned for this view. This might be because the applied filter excludes all data.

PR03 - ST. LOUIS COUNTY Page: 50 of 160



Date: 12-Jul-2023

Time: 10:47 Page: 51

PGM Year: 2021

Project: 0001 - Access North - Aging in Place

IDIS Activity: 3551 - ACCESS NORTH CENTER FOR INDEPENDENT LIVING OF NE MN - AGING IN PLACE

Status: Completed 8/1/2022 1:35:02 PM Objective:

Location: 1217 14th Ave E Hibbing, MN 55746-1228 Outcome: Availability/accessibility

Matrix Code: Rehab; Single-Unit Residential (14A) National Objective: LMH

Provide decent affordable housing

Activity to prevent, prepare for, and respond to Coronavirus: No

Initial Funding Date: 09/20/2021

Description:

Access North employees and local volunteers construct and install ramp modules throughout St.

Louis County for persons with a physical disability or mobility impairment .

CDBG funding is used to purchase green treated lumber for construction of home access ramps and the purchase of Rolla Ramp material.

Rolla Ramp is aluminum modular components used to provide temporary ramps to clients on the agency waiting list.

Financing

	Fund Type	Grant Year	Grant	Funded Amount	Drawn In Program Year	Drawn Thru Program Year
CDBG	EN	2018	B18UC270005	\$425.00	\$0.00	\$425.00
CDBG	EIN	2020	B20UC270005	\$19,575.00	\$146.26	\$19,575.00
Total	Total			\$20,000.00	\$146.26	\$20,000.00

Proposed Accomplishments

Housing Units: 10

Actual Accomplishments

Number and de	Owner		Rent	Renter		Total		Person	
Number assisted:	Total	Hispanic	Total	Hispanic	Total	Hispanic	Total	Hispanic	
White:	12	0	0	0	12	0	0	0	
Black/African American:	0	0	0	0	0	0	0	0	
Asian:	0	0	0	0	0	0	0	0	
American Indian/Alaskan Native:	0	0	0	0	0	0	0	0	
Native Hawaiian/Other Pacific Islander:	0	0	0	0	0	0	0	0	
American Indian/Alaskan Native & White:	0	0	0	0	0	0	0	0	
Asian White:	0	0	0	0	0	0	0	0	
Black/African American & White:	0	0	0	0	0	0	0	0	
American Indian/Alaskan Native & Black/African American:	1	0	0	0	1	0	0	0	
Other multi-racial:	0	0	0	0	0	0	0	0	

PR03 - ST. LOUIS COUNTY Page: 51 of 160



Date: 12-Jul-2023 Time: 10:47

Page: 52

Asian/Pacific Islander:	0	0	0	0	0	0	0	0
Hispanic:	0	0	0	0	0	0	0	0
Total:	13	0	0	0	13	0	0	0
Female-headed Households:	0		0		0			

Income Category:

income Galegory.				
, , , , , , , , , , , , , , , , , , ,	Owner	Renter	Total	Person
Extremely Low	0	0	0	0
Low Mod	8	0	8	0
Moderate	5	0	5	0
Non Low Moderate	0	0	0	0
Total	13	0	13	0
Percent Low/Mod	100.0%		100.0%	

Annual Accomplishments

Years Accomplishment Narrative # Benefitting

Ramp installation was provided to 14 clients allowing greater accessibility to their homes.

PR03 - ST. LOUIS COUNTY Page: 52 of 160



Date: 12-Jul-2023 Time: 10:47

Page: 53

PGM Year: 2021

Project: 0002 - AEOA - Single Family Housing Rehab

IDIS Activity: 3552 - AEOA - SINGLE FAMILY REHAB LOAN PROGRAM

Status: Open Objective: Provide decent affordable housing

Location: 317 5th St SW Chisholm, MN 55719-1925 Outcome: Sustainability

Matrix Code: Rehab; Single-Unit Residential (14A) National Objective: LMH

Activity to prevent, prepare for, and respond to Coronavirus: No

Initial Funding Date: 09/20/2021

Description:

County-wide program assists home owners with energy improvements and rehabilitation of heating, electrical, plumbing, and structural systems.

Funding is provided as a 10-year, deferred loan.

Comprehensive rehabilitation results through leveraging funds from state and federal programs AEOA administrates.

A component of the program also provides smaller grants for maintenance repair items.

Financing

	Fund Type	Grant Year	Grant	Funded Amount	Drawn In Program Year	Drawn Thru Program Year
CDBG	EN	2020	B20UC270005	\$161,124.50	\$80,236.33	\$102,524.76
CDBG	PI			\$43,875.50	\$43,875.50	\$43,875.50
Total	Total			\$205,000.00	\$124,111.83	\$146,400.26

Proposed Accomplishments

Housing Units: 15

Actual Accomplishments

Number assisted:	Owner		Rent	Renter		Total		Person	
Number assisted.	Total	Hispanic	Total	Hispanic	Total	Hispanic	Total	Hispanic	
White:	23	0	0	0	23	0	0	0	
Black/African American:	0	0	0	0	0	0	0	0	
Asian:	0	0	0	0	0	0	0	0	
American Indian/Alaskan Native:	0	0	0	0	0	0	0	0	
Native Hawaiian/Other Pacific Islander:	0	0	0	0	0	0	0	0	
American Indian/Alaskan Native & White:	0	0	0	0	0	0	0	0	
Asian White:	0	0	0	0	0	0	0	0	
Black/African American & White:	0	0	0	0	0	0	0	0	
American Indian/Alaskan Native & Black/African American:	0	0	0	0	0	0	0	0	
Other multi-racial:	0	0	0	0	0	0	0	0	

PR03 - ST. LOUIS COUNTY Page: 53 of 160



Date: 12-Jul-2023 Time: 10:47

Page: 54

Asian/Pacific Islander:	0	0	0	0	0	0	0	0
Hispanic:	0	0	0	0	0	0	0	0
Total:	23	0	0	0	23	0	0	0
Female-headed Households:	0		0		0			

Income Category:

moomo catogory.	Owner	Renter	Total	Person
Extremely Low	0	0	0	0
Low Mod	23	0	23	0
Moderate	0	0	0	0
Non Low Moderate	0	0	0	0
Total	23	0	23	0
Percent Low/Mod	100.0%		100.0%	

Annual Accomplishments

Years Accomplishment Narrative # Benefitting

During 2022 the grant assisted 8 homeowners with improvements through the CDBG Single Family Rehab (SFR) Loan Program. The average SFR loan was \$12,085, with the highest loan amount at \$24,925. Additional funding during 2022 was used to assist 15 homeowners with CDBG Maintenance grants. The average Maintenance grant was \$782.

PR03 - ST. LOUIS COUNTY Page: 54 of 160



Objective:

Date: 12-Jul-2023 Time: 10:47

Page: 55

PGM Year: 2021

Project: 0004 - One Roof Community Housing - Acq/Rehab/Resale

IDIS Activity: 3554 - ONE ROOF COMMUNITY HOUSING - ACQUISITION - REHAB - RESALE PROJECT

Status: Completed 7/6/2023 4:42:26 PM

Location: 12 E 4th St Duluth, MN 55805-3895 Outcome: Availability/accessibility

Matrix Code: Acquisition for Rehabilitation (14G) National Objective: LMH

Provide decent affordable housing

Activity to prevent, prepare for, and respond to Coronavirus: No

Initial Funding Date: 09/20/2021

Description:

Acquisition and rehabilitation of one blighted, vacant or foreclosed home targeted for southern St.

Louis County (Hermantown, Proctor, and surrounding townships).

Resale to first-time homebuyers within the One Roof land trust program provides permanent affordable units.

Financing

	Fund Type	Grant Year	Grant	Funded Amount	Drawn In Program Year	Drawn Thru Program Year
CDBG	EN	2021	B21UC270005	\$25,000.00	\$25,000.00	\$25,000.00
Total	Total			\$25,000.00	\$25,000.00	\$25,000.00

Proposed Accomplishments

Housing Units: 1

Actual Accomplishments

Number cocidade	Owner		Renter		Total		Person	
Number assisted:	Total	Hispanic	Total	Hispanic	Total	Hispanic	Total	Hispanic
White:	1	0	0	0	1	0	0	0
Black/African American:	0	0	0	0	0	0	0	0
Asian:	0	0	0	0	0	0	0	0
American Indian/Alaskan Native:	0	0	0	0	0	0	0	0
Native Hawaiian/Other Pacific Islander:	0	0	0	0	0	0	0	0
American Indian/Alaskan Native & White:	0	0	0	0	0	0	0	0
Asian White:	0	0	0	0	0	0	0	0
Black/African American & White:	0	0	0	0	0	0	0	0
American Indian/Alaskan Native & Black/African American:	0	0	0	0	0	0	0	0
Other multi-racial:	0	0	0	0	0	0	0	0
Asian/Pacific Islander:	0	0	0	0	0	0	0	0
Hispanic:	0	0	0	0	0	0	0	0

PR03 - ST. LOUIS COUNTY Page: 55 of 160



Date: 12-Jul-2023 Time: 10:47

Page: 56

Total:	1	0	0	0	1	0	0	0
Female-headed Households:	0		0		0			

Income Category:				
,	Owner	Renter	Total	Person
Extremely Low	0	0	0	0
Low Mod	1	0	1	0
Moderate	0	0	0	0
Non Low Moderate	0	0	0	0
Total	1	0	1	0
Percent Low/Mod	100.0%		100.0%	

Annual Accomplishments

Years	Accomplishment Narrative	# Benefitting
2021	No activity during 2021. Search for an affordable home to acquire and rehabilitate has been impacted by a shortage of available homes and rising market prices.	
2023	One Roof Community Housing purchased a home at 4844 Hermantown Road in Hermantown, Minnesota. They then fully rehabilitated the home. Finally, they sold it to a first-time low income home buyer through their Community Land Trust, ensuring ongoing permanent affordability for all future resales of the home.	

PR03 - ST. LOUIS COUNTY Page: 56 of 160



Date: 12-Jul-2023 Time: 10:47

Page: 57

PGM Year: 2021

Project: 0005 - Entrepreneur Fund - Microenterprise Business Assistance

IDIS Activity: 3555 - NE ENTREPRENEUR FUND - MICROENTERPRISE BUSINESS ASSISTANCE

Status: Completed 5/26/2022 10:33:14 AM

551 Hat Trick Ave Eveleth, MN 55734-8637

Objective: Create economic opportunities
Outcome: Availability/accessibility

Outcome. Availability/accessibility

Matrix Code: Micro-Enterprise Assistance (18C) National Objective: LMCMC

Activity to prevent, prepare for, and respond to Coronavirus: No

Initial Funding Date: 09/20/2021

Description:

Location:

County-wide program provides technical assistance and educational training to individual entrepreneurs and start-up businesses through group workshops and one-on-one counseling. CDBG assistance leverages loan funding.

Entrepreneur Fund operations are based in Eveleth.

Financing

	Fund Type	Grant Year	Grant	Funded Amount	Drawn In Program Year	Drawn Thru Program Year
CDBG	EN	2021	B21UC270005	\$20,000.00	\$0.00	\$20,000.00
Total	Total			\$20,000.00	\$0.00	\$20,000.00

Proposed Accomplishments

People (General): 10

Actual Accomplishments

Number cocietad	Owner		Renter		Total		Person	
Number assisted:	Total	Hispanic	Total	Hispanic	Total	Hispanic	Total	Hispanic
White:	0	0	0	0	0	0	140	0
Black/African American:	0	0	0	0	0	0	9	0
Asian:	0	0	0	0	0	0	1	0
American Indian/Alaskan Native:	0	0	0	0	0	0	10	0
Native Hawaiian/Other Pacific Islander:	0	0	0	0	0	0	5	0
American Indian/Alaskan Native & White:	0	0	0	0	0	0	0	0
Asian White:	0	0	0	0	0	0	0	0
Black/African American & White:	0	0	0	0	0	0	0	0
American Indian/Alaskan Native & Black/African American:	0	0	0	0	0	0	0	0
Other multi-racial:	0	0	0	0	0	0	10	0
Asian/Pacific Islander:	0	0	0	0	0	0	0	0
Hispanic:	0	0	0	0	0	0	0	0

PR03 - ST. LOUIS COUNTY Page: 57 of 160



Date: 12-Jul-2023

Time: 10:47 Page: 58

 Total:
 0
 0
 0
 0
 0
 175
 0

 Female-headed Households:
 0
 0
 0
 0
 0
 0
 0
 0
 0
 0
 0
 0
 0
 0
 0
 0
 0
 0
 0
 0
 0
 0
 0
 0
 0
 0
 0
 0
 0
 0
 0
 0
 0
 0
 0
 0
 0
 0
 0
 0
 0
 0
 0
 0
 0
 0
 0
 0
 0
 0
 0
 0
 0
 0
 0
 0
 0
 0
 0
 0
 0
 0
 0
 0
 0
 0
 0
 0
 0
 0
 0
 0
 0
 0
 0
 0
 0
 0
 0
 0
 0
 0
 0
 0
 0
 0
 0
 0
 0
 0
 0
 0
 0
 0
 0
 <

Income Category: Owner Renter Total Person Extremely Low 0 0 0 0 Low Mod 0 0 146 0 Moderate 29 0 0 Non Low Moderate 0 0 0 0 Total 0 0 0 175 100.0% Percent Low/Mod

Annual Accomplishments

Years Accomplishment Narrative # Benefitting

2021 Technical assistance was provided to 175 clients during 2021.

PR03 - ST. LOUIS COUNTY Page: 58 of 160



Date: 12-Jul-2023

Time: 10:47 Page: 59

PGM Year: 2021

Project: 0006 - SOAR Career Solutions - Employment Training

IDIS Activity: 3556 - SOAR CAREER SOLUTIONS - SUBSIDIZED EMPLOYMENT SERVICES

Status: Completed 5/26/2022 10:49:33 AM

205 W 2nd St Ste 101 SUITE 101 Duluth, MN 55802-1920

Objective: Create economic opportunities

Availability/accessibility

Matrix Code: Employment Training (05H)

National Objective: LMC

Activity to prevent, prepare for, and respond to Coronavirus: No

Initial Funding Date: 09/20/2021

Description:

Location:

Program assists unemployed and underemployed persons develop a career plan and gain entry into livable wage employment or self-employment through workshops, classes and oneon-one focus.

Outcome:

Additional services include short term case management to overcome identified employment barriers prior to enrolling in pre-employment training to increase access to employment for low-moderate income clients.

SOAR is a community based development organization, CBDO.

Financing

	Fund Type	Grant Year	Grant	Funded Amount	Drawn In Program Year	Drawn Thru Program Year
CDBG	EN	2021	B21UC270005	\$20,000.00	\$0.00	\$20,000.00
Total	Total			\$20,000.00	\$0.00	\$20,000.00

Proposed Accomplishments

People (General): 15

Actual Accomplishments

Number espicadi	Owner		Rent	Renter		Total		Person	
Number assisted:	Total	Hispanic	Total	Hispanic	Total	Hispanic	Total	Hispanic	
White:	0	0	0	0	0	0	10	0	
Black/African American:	0	0	0	0	0	0	0	0	
Asian:	0	0	0	0	0	0	0	0	
American Indian/Alaskan Native:	0	0	0	0	0	0	2	0	
Native Hawaiian/Other Pacific Islander:	0	0	0	0	0	0	1	0	
American Indian/Alaskan Native & White:	0	0	0	0	0	0	0	0	
Asian White:	0	0	0	0	0	0	0	0	
Black/African American & White:	0	0	0	0	0	0	0	0	
American Indian/Alaskan Native & Black/African American:	0	0	0	0	0	0	0	0	
Other multi-racial:	0	0	0	0	0	0	1	0	

Page: 59 of 160 PR03 - ST. LOUIS COUNTY



Date: 12-Jul-2023 Time: 10:47

Page: 60

Asian/Pacific Islander:	0	0	0	0	0	0	0	0
Hispanic:	0	0	0	0	0	0	0	0
Total:	0	0	0	0	0	0	14	0
Female-headed Households:	0		0		0			

Income Category:

moome oategory.	Owner	Renter	Total	Person
Extremely Low	0	0	0	0
Low Mod	0	0	0	10
Moderate	0	0	0	4
Non Low Moderate	0	0	0	0
Total	0	0	0	14
Percent Low/Mod				100.0%

Annual Accomplishments

Years Accomplishment Narrative # Benefitting

SOAR programs assisted 14 clients during the 2021 program year.

PR03 - ST. LOUIS COUNTY Page: 60 of 160



Date: 12-Jul-2023 Time: 10:47

Page: 61

PGM Year: 2021

Project: 0008 - East Range Developmental Achievement Center - Site Rehab

IDIS Activity: 3558 - EAST RANGE DEVELOPMENTAL ACHIEVEMENT CENTER - SITE SAFETY IMPROVEMENTS

Status: Open Objective: Create suitable living environments

Location: 800 A Ave Eveleth, MN 55734-1405 Outcome: Availability/accessibility

Matrix Code: Facility for Persons with Disabilities National Objective: LMC

(03B)

Activity to prevent, prepare for, and respond to Coronavirus: No

Initial Funding Date: 09/20/2021

Description:

Building improvements to include accessible entrance doors, safe floor covering materials, and painting.

The current functionality and safety of these items negatively impact the 96 clients with disabilities who use the facility.

Financing

	Fund Type	Grant Year	Grant	Funded Amount	Drawn In Program Year	Drawn Thru Program Year
CDBG	EN	2021	B21UC270005	\$75,000.00	\$35,000.00	\$66,165.06
Total	Total			\$75,000.00	\$35,000.00	\$66,165.06

Proposed Accomplishments

Public Facilities: 1

Actual Accomplishments

	Owner		Renter		Total		Person	
Number assisted:	Total	Hispanic	Total	Hispanic	Total	Hispanic	Total	Hispanic
White:	0	0	0	0	0	0		0
Black/African American:	0	0	0	0	0	0	0	0
Asian:	0	0	0	0	0	0	0	0
American Indian/Alaskan Native:	0	0	0	0	0	0	0	0
Native Hawaiian/Other Pacific Islander:	0	0	0	0	0	0	0	0
American Indian/Alaskan Native & White:	0	0	0	0	0	0	0	0
Asian White:	0	0	0	0	0	0	0	0
Black/African American & White:	0	0	0	0	0	0	0	0
American Indian/Alaskan Native & Black/African American:	0	0	0	0	0	0	0	0
Other multi-racial:	0	0	0	0	0	0	0	0
Asian/Pacific Islander:	0	0	0	0	0	0	0	0
Hispanic:	0	0	0	0	0	0	0	0

PR03 - ST. LOUIS COUNTY Page: 61 of 160



Date: 12-Jul-2023 Time: 10:47

Page: 62

 Total:
 0
 0
 0
 0
 0
 0
 0
 0
 0

 Female-headed Households:
 0
 0
 0
 0
 0
 0
 0
 0
 0
 0
 0
 0
 0
 0
 0
 0
 0
 0
 0
 0
 0
 0
 0
 0
 0
 0
 0
 0
 0
 0
 0
 0
 0
 0
 0
 0
 0
 0
 0
 0
 0
 0
 0
 0
 0
 0
 0
 0
 0
 0
 0
 0
 0
 0
 0
 0
 0
 0
 0
 0
 0
 0
 0
 0
 0
 0
 0
 0
 0
 0
 0
 0
 0
 0
 0
 0
 0
 0
 0
 0
 0
 0
 0
 0
 0
 0
 0
 0
 0
 0
 0
 0
 0
 <td

Income Category: Renter Total Person Owner Extremely Low 0 0 0 0 Low Mod 0 0 0 0 Moderate 0 0 0 Non Low Moderate 0 0 0 0 Total 0 0 0 0

Annual Accomplishments

Percent Low/Mod

Years Accomplishment Narrative # Benefitting

2021 Partial rehabilitation work has been completed. Contractor time and availability of materials are impacting completion of the project.

PR03 - ST. LOUIS COUNTY Page: 62 of 160



Date: 12-Jul-2023 Time: 10:47

Page: 63

PGM Year: 2021

Project: 0009 - City of Gilbert - Community Center Improvements

IDIS Activity: 3559 - CITY OF GILBERT - COMMUNITY CENTER ACCESSIBILITY IMPROVEMENTS

Status: Completed 2/15/2023 3:59:11 PM

18 N Broadway Ave Gilbert, MN 55741-5007

Outcome: Availability/accessibility

Matrix Code: Neighborhood Facilities (03E) National Objective: LMC

Create suitable living environments

Activity to prevent, prepare for, and respond to Coronavirus: No

Initial Funding Date: 09/20/2021

Description:

Location:

Accessibility improvements to the Gilbert Community CenterLibrary building including improved entrance access and power doors, bathroom improvements, other general accessibility improvements.

Objective:

CDBG funding targeted to the entrance doors.

Financing

	Fund Type	Grant Year	Grant	Funded Amount	Drawn In Program Year	Drawn Thru Program Year
CDBG	EN	2021	B21UC270005	\$33,191.00	\$0.00	\$33,191.00
Total	Total			\$33,191.00	\$0.00	\$33,191.00

Proposed Accomplishments

Public Facilities: 1

Actual Accomplishments

Number assisted:	Owner		Renter		Total		Person	
Number assisted.	Total	Hispanic	Total	Hispanic	Total	Hispanic	Total	Hispanic
White:	0	0	0	0	0	0	1	0
Black/African American:	0	0	0	0	0	0	0	0
Asian:	0	0	0	0	0	0	0	0
American Indian/Alaskan Native:	0	0	0	0	0	0	0	0
Native Hawaiian/Other Pacific Islander:	0	0	0	0	0	0	0	0
American Indian/Alaskan Native & White:	0	0	0	0	0	0	0	0
Asian White:	0	0	0	0	0	0	0	0
Black/African American & White:	0	0	0	0	0	0	0	0
American Indian/Alaskan Native & Black/African American:	0	0	0	0	0	0	0	0
Other multi-racial:	0	0	0	0	0	0	0	0
Asian/Pacific Islander:	0	0	0	0	0	0	0	0
Hispanic:	0	0	0	0	0	0	0	0

PR03 - ST. LOUIS COUNTY Page: 63 of 160



Date: 12-Jul-2023 Time: 10:47

Page: 64

Total:	0	0	0	0	0	0	1	0
Female-headed Households:	0		0		0			

Income Category:				
	Owner	Renter	Total	Person
Extremely Low	0	0	0	0
Low Mod	0	0	0	1
Moderate	0	0	0	0
Non Low Moderate	0	0	0	0
Total	0	0	0	1
Percent Low/Mod				100.0%

Annual Accomplishments

Years Accomplishment Narrative # Benefitting

Accessibility improvements completed to the Gilbert Community Center/Library building including improved entrance access and power doors, bathroom improvements, other general accessibility improvements. CDBG funding used for ada entrance doors.

PR03 - ST. LOUIS COUNTY Page: 64 of 160



Date: 12-Jul-2023 Time: 10:47

Page: 65

PGM Year: 2021

Project: 0011 - City of Aurora - Infrastructure

IDIS Activity: 3561 - CITY OF AURORA - WASTEWATER TREATMENT FACILITY SCREENING PROJECT

Status: Completed 6/1/2022 9:17:03 AM

Location: 16 W 2nd Ave N Aurora, MN 55705-1389

Objective: Create suitable living environments

Outcome: Sustainability

Matrix Code: Water/Sewer Improvements (03J) National Objective: LMA

Activity to prevent, prepare for, and respond to Coronavirus: No

Initial Funding Date: 10/19/2021

Description:

Improvements to the screening system at the City's Wastewater Treatment Facility to reduce future digestion system failures and improve operations, monitoring, and safety for staff working in the facility.

Financing

	Fund Type	Grant Year	Grant	Funded Amount	Drawn In Program Year	Drawn Thru Program Year
CDBG	EN	2021	B21UC270005	\$100,000.00	\$0.00	\$100,000.00
Total	Total			\$100,000.00	\$0.00	\$100,000.00

Proposed Accomplishments

People (General): 1,665

Total Population in Service Area: 1,665 Census Tract Percent Low / Mod: 53.15

Annual Accomplishments

Years Accomplishment Narrative # Benefitting

Improvements to the wastewater treatment facility have been completed and provide greater health and safety to the city residents and facility

workers.

PR03 - ST. LOUIS COUNTY Page: 65 of 160



Date: 12-Jul-2023 Time: 10:47

Page: 66

PGM Year: 2021

Project: 0018 - City of Mt. Iron - Infrastructure

IDIS Activity: 3568 - CITY OF MT IRON - SEWER PHASE 3 INFRASTRUCTURE

Status: Completed 2/15/2023 4:21:42 PM Objective:

Location: 8586 Enterprise Dr S Mountain Iron, MN 55768-8260 Outcome: Sustainability

Matrix Code: Water/Sewer Improvements (03J) National Objective: LMA

Create suitable living environments

Activity to prevent, prepare for, and respond to Coronavirus: Yes

Initial Funding Date: 10/19/2021

Description:

Structural lining of approximately 3000 feet of sanity sewer main along Mineral Avenue in Mt.

.....

Financing

	Fund Type	Grant Year	Grant	Funded Amount	Drawn In Program Year	Drawn Thru Program Year
CDBG	EN	2021	B21UC270005	\$50,000.00	\$50,000.00	\$50,000.00
Total	Total			\$50,000.00	\$50,000.00	\$50,000.00

Proposed Accomplishments

People (General): 43

Total Population in Service Area: 43 Census Tract Percent Low / Mod: 69.70

Annual Accomplishments

Years	Accomplishment Narrative	# Benefitting
2021	Project has been bid, pre-construction meeting completed, and construction is underway. Completion is anticipated for fall 2022.	
2022	Completed structural lining of approximately 3000 feet of sanity sewer main along Mineral Avenue within an LMI Community area of Mt. Iron.	

PR03 - ST. LOUIS COUNTY Page: 66 of 160



Date: 12-Jul-2023 Time: 10:47

Page: 67

National Objective: LMC

PGM Year: 2021

Project: 0020 - Advocates for Family Peace - Children's Program

IDIS Activity: 3570 - ADVOCATES FOR FAMILY PEACE - CHILDREN & DOMESTIC VIOLENCE PREVENTION & INTERVENTION

Status: Completed 12/23/2022 4:54:49 PM

Location: 809 9th St N SUITE 150 Virginia, MN 55792-2323

Objective: Create suitable living environments
Outcome: Availability/accessibility

Outcome. Availability/accessibility

Matrix Code: Services for victims of domestic

violence, dating violence, sexual

assault or stalking (05G)

Activity to prevent, prepare for, and respond to Coronavirus: No

Initial Funding Date: 09/20/2021

Description:

Provides direct and extended services to children witnessing domestic violence and their parents.

The program consists of services designed to increase victim safety, access to stable housing and help a child or adolescent with trauma he or she experienced.

Financing

	Fund Type	Grant Year	Grant	Funded Amount	Drawn In Program Year	Drawn Thru Program Year
CDBG	EN	2021	B21UC270005	\$18,000.00	\$10,125.97	\$18,000.00
Total	Total			\$18,000.00	\$10,125.97	\$18,000.00

Proposed Accomplishments

People (General): 150

Actual Accomplishments

Number assisted	Owner		Renter		Total		Person	
Number assisted:	Total	Hispanic	Total	Hispanic	Total	Hispanic	Total	Hispanic
White:	0	0	0	0	0	0	222	0
Black/African American:	0	0	0	0	0	0	9	0
Asian:	0	0	0	0	0	0	1	0
American Indian/Alaskan Native:	0	0	0	0	0	0	7	0
Native Hawaiian/Other Pacific Islander:	0	0	0	0	0	0	3	0
American Indian/Alaskan Native & White:	0	0	0	0	0	0	0	0
Asian White:	0	0	0	0	0	0	0	0
Black/African American & White:	0	0	0	0	0	0	0	0
American Indian/Alaskan Native & Black/African American:	0	0	0	0	0	0	0	0
Other multi-racial:	0	0	0	0	0	0	33	0
Asian/Pacific Islander:	0	0	0	0	0	0	0	0
Hispanic:	0	0	0	0	0	0	0	0

PR03 - ST. LOUIS COUNTY Page: 67 of 160



Date: 12-Jul-2023

Time: 10:47 Page: 68

Total:	0	0	0	0	0	0	275	0
Female-headed Households:	0		0		0			

Income Category:				
,	Owner	Renter	Total	Person
Extremely Low	0	0	0	0
Low Mod	0	0	0	232
Moderate	0	0	0	62
Non Low Moderate	0	0	0	0
Total	0	0	0	294
Percent Low/Mod				100.0%

Annual Accomplishments

Years Accomplishment Narrative # Benefitting

2021 Domestic violence services and education were provide to 62 clients during 2021.

2022 Domestic violence services and education were provide to 274 clients.

PR03 - ST. LOUIS COUNTY Page: 68 of 160



Date: 12-Jul-2023 Time: 10:47

Page: 69

PGM Year: 2021

Project: 0021 - AEOA - Homeless Shelter

IDIS Activity: 3571 - AEOA - HOMELESS SHELTER OPERATION

Status: Completed 11/7/2022 3:09:42 PM

Location: 210 3rd St N Virginia, MN 55792-2414

Objective: Create suitable living environments

Outcome: Availability/accessibility

Matrix Code: Operating Costs of Homeless/AIDS

Patients Programs (03T)

National Objective: LMC

Activity to prevent, prepare for, and respond to Coronavirus: No

Initial Funding Date: 09/20/2021

Description:

The only emergency shelter service for homeless population in rural St.

Louis County.

Funds will support shelter aide, crisis interventioncase management, and operations.

Essential component of the Continuum of Care.

Financing

	Fund Type	Grant Year	Grant	Funded Amount	Drawn In Program Year	Drawn Thru Program Year		
CDBG	EN	2021	B21UC270005	\$43,000.00	\$25,701.56	\$43,000.00		
Total	Total			\$43,000.00	\$25,701.56	\$43,000.00		

Proposed Accomplishments

People (General): 125

Actual Accomplishments

All de la contraction de la co	Owner		Renter		Total		Person	
Number assisted:	Total	Hispanic	Total	Hispanic	Total	Hispanic	Total	Hispanic
White:	0	0	0	0	0	0	43	0
Black/African American:	0	0	0	0	0	0	16	0
Asian:	0	0	0	0	0	0	0	0
American Indian/Alaskan Native:	0	0	0	0	0	0	5	0
Native Hawaiian/Other Pacific Islander:	0	0	0	0	0	0	0	0
American Indian/Alaskan Native & White:	0	0	0	0	0	0	4	0
Asian White:	0	0	0	0	0	0	0	0
Black/African American & White:	0	0	0	0	0	0	0	0
American Indian/Alaskan Native & Black/African American:	0	0	0	0	0	0	1	0
Other multi-racial:	0	0	0	0	0	0	2	0
Asian/Pacific Islander:	0	0	0	0	0	0	0	0

PR03 - ST. LOUIS COUNTY Page: 69 of 160



Date: 12-Jul-2023 Time: 10:47

Page: 70

Hispanic:	0	0	0	0	0	0	0	0
Total:	0	0	0	0	0	0	71	0
Female-headed Households:	0		0		0			

Income Category:						
moomo category.	Owner	Renter	Total	Person		
Extremely Low	0	0	0	59		
Low Mod	0	0	0	54		
Moderate	0	0	0	0		
Non Low Moderate	0	0	0	0		
Total	0	0	0	113		
Percent Low/Mod				100.0%		

Annual Accomplishments

Years	Accomplishment Narrative	# Benefitting
2021	Homeless shelter services and support were provided to 54 clients during 2021. The COVID-19 pandemic amplifies the problem of moving clients from shelter to permanent housing and stagnates the Continuum of Care system. The result is serving fewer clients for longer terms of shelter and increasing the number of turn-away clients.	
2022	Homeless shelter services and support were provided to 59 clients during 2022. The homeless shelter is an important piece to the CoC.	

PR03 - ST. LOUIS COUNTY Page: 70 of 160



Date: 12-Jul-2023 Time: 10:47

Page: 71

PGM Year: 2021

Project: 0022 - AEOA - Homeless Youth Services

IDIS Activity: 3572 - AEOA - HOMELESS YOUTH SERVICES

Status: Completed 10/24/2022 3:58:18 PM

Location: 302 12th St S Virginia, MN 55792-2952

Objective: Create suitable living environments

Outcome: Availability/accessibility

Matrix Code: Youth Services (05D) National Objective: LMC

Activity to prevent, prepare for, and respond to Coronavirus: No

Initial Funding Date: 09/20/2021

Description:

Case management services to youth participating in the Virginia Youth Foyer housing project.

Supportive services provided include comprehensive employment services, continuing education, access to mental and physical health care, social and recreational activities and independent living skills.

Financing

	Fund Type	Grant Year	Grant	Funded Amount	Drawn In Program Year	Drawn Thru Program Year
CDBG	EN	2021	B21UC270005	\$23,000.00	\$7,577.49	\$23,000.00
Total	Total			\$23,000.00	\$7,577.49	\$23,000.00

Proposed Accomplishments

People (General): 50

Actual Accomplishments

Number assisted	Owner		Renter		Total		Person	
Number assisted:	Total	Hispanic	Total	Hispanic	Total	Hispanic	Total	Hispanic
White:	0	0	0	0	0	0	168	0
Black/African American:	0	0	0	0	0	0	0	0
Asian:	0	0	0	0	0	0	0	0
American Indian/Alaskan Native:	0	0	0	0	0	0	1	0
Native Hawaiian/Other Pacific Islander:	0	0	0	0	0	0	0	0
American Indian/Alaskan Native & White:	0	0	0	0	0	0	9	0
Asian White:	0	0	0	0	0	0	2	0
Black/African American & White:	0	0	0	0	0	0	2	0
American Indian/Alaskan Native & Black/African American:	0	0	0	0	0	0	2	0
Other multi-racial:	0	0	0	0	0	0	5	0
Asian/Pacific Islander:	0	0	0	0	0	0	0	0
Hispanic:	0	0	0	0	0	0	0	0

PR03 - ST. LOUIS COUNTY Page: 71 of 160



Date: 12-Jul-2023 Time: 10:47

Page: 72

Total:	0	0	0	0	0	0	189	0
Female-headed Households:	0		0		0			

Income Category:				
,	Owner	Renter	Total	Person
Extremely Low	0	0	0	0
Low Mod	0	0	0	186
Moderate	0	0	0	22
Non Low Moderate	0	0	0	0
Total	0	0	0	208
Percent Low/Mod				100.0%

Annual Accomplishments

YearsAccomplishment Narrative# Benefitting2021AEOA assisted 186 youth during 2021.2022AEOA assisted 78 youth during 2022.

PR03 - ST. LOUIS COUNTY Page: 72 of 160



Date: 12-Jul-2023 Time: 10:47

Page: 73

PGM Year: 2021

Project: 0023 - Hibbing Housing and Redevelopment Authority - Moving to Work

IDIS Activity: 3573 - HIBBING HRA - MOVING TO WORK PROGRAM

Status: Completed 12/22/2022 10:03:13 AM

3115 7th Ave E Hibbing, MN 55746-2625

Objective: Create suitable living environments

Outcome: Availability/accessibility

Matrix Code: Transportation Services (05E) National Objective: LMC

Activity to prevent, prepare for, and respond to Coronavirus: No

Initial Funding Date: 09/20/2021

Description:

Location:

The Moving to Work Program (MTW) will provide a transportation expense scholarship to residents of Hibbing public housing who are enrolled in the Program and experience a temporary or unexpected transportation barrier.

The resident must also be employed or attending educational classes to be eligible.

The MTW Program is designed to build resident self-sufficiency and reduce reliance on public support.

Financing

	Fund Type	Grant Year	Grant	Funded Amount	Drawn In Program Year	Drawn Thru Program Year
CDBG	EN	2021	B21UC270005	\$8,000.00	\$6,730.60	\$8,000.00
Total	Total			\$8,000.00	\$6,730.60	\$8,000.00

Proposed Accomplishments

People (General): 54

Actual Accomplishments

umber assisted:	C	Owner	Rent	Renter		Total		erson
Number assisted.	Total	Hispanic	Total	Hispanic	Total	Hispanic	Total	Hispanic
White:	0	0	0	0	0	0	31	0
Black/African American:	0	0	0	0	0	0	3	0
Asian:	0	0	0	0	0	0	0	0
American Indian/Alaskan Native:	0	0	0	0	0	0	0	0
Native Hawaiian/Other Pacific Islander:	0	0	0	0	0	0	0	0
American Indian/Alaskan Native & White:	0	0	0	0	0	0	0	0
Asian White:	0	0	0	0	0	0	0	0
Black/African American & White:	0	0	0	0	0	0	0	0
American Indian/Alaskan Native & Black/African American:	0	0	0	0	0	0	0	0
Other multi-racial:	0	0	0	0	0	0	0	0
Asian/Pacific Islander:	0	0	0	0	0	0	0	0

PR03 - ST. LOUIS COUNTY Page: 73 of 160



Date: 12-Jul-2023 Time: 10:47

Page: 74

Hispanic:	0	0	0	0	0	0	0	0
Total:	0	0	0	0	0	0	34	0
Female-headed Households:	0		0		0			

Income Category:	Owner	Renter	Total	Person
Extremely Low	0	0	0	0
Low Mod	0	0	0	31
Moderate	0	0	0	3
Non Low Moderate	0	0	0	0
Total	0	0	0	34
Percent Low/Mod				100.0%

Annual Accomplishments

Years	Accomplishment Narrative	# Benefitting
2021	Assistance with barrier to improved health and employment was provided to 10 clients. The program continues to grow is service and usage by the HRA clients.	
2022	Assistance with barrier to improved health and employment was provided to 34 clients. The program continues to grow is service and usage by the HRA clients.	

PR03 - ST. LOUIS COUNTY Page: 74 of 160



Date: 12-Jul-2023 Time: 10:47

Page: 75

PGM Year: 2021

Project: 0024 - Legal Aid Service - Legal Services Program

IDIS Activity: 3574 - LEGAL AID SERVIE OF NE MN - HOUSING COUNSELING, INFORMATION, & LITIGATION PROJECT

Status: Completed 8/1/2022 3:19:36 PM

820 9th St N Ste 200 SUITE 200 Virginia, MN 55792-2300

Objective: Create suitable living environments
Outcome: Availability/accessibility

Matrix Code: Legal Services (05C) National Objective: LMC

Activity to prevent, prepare for, and respond to Coronavirus: No

Initial Funding Date: 09/20/2021

Description:

Location:

Funds will support staff in providing homelessness prevention and essential legal services to those at risk of homelessness and very low income clients.

Essential component of the Continuum of Care.

Financing

	Fund Type	Grant Year	Grant	Funded Amount	Drawn In Program Year	Drawn Thru Program Year
CDBG	EN	2021	B21UC270005	\$33,000.00	\$8,022.50	\$33,000.00
Total	Total			\$33,000.00	\$8,022.50	\$33,000.00

Proposed Accomplishments

People (General): 250

Actual Accomplishments

Number of control	Owner		Renter		Total		Person	
Number assisted:	Total	Hispanic	Total	Hispanic	Total	Hispanic	Total	Hispanic
White:	0	0	0	0	0	0	68	0
Black/African American:	0	0	0	0	0	0	17	0
Asian:	0	0	0	0	0	0	0	0
American Indian/Alaskan Native:	0	0	0	0	0	0	7	0
Native Hawaiian/Other Pacific Islander:	0	0	0	0	0	0	0	0
American Indian/Alaskan Native & White:	0	0	0	0	0	0	0	0
Asian White:	0	0	0	0	0	0	0	0
Black/African American & White:	0	0	0	0	0	0	0	0
American Indian/Alaskan Native & Black/African American:	0	0	0	0	0	0	0	0
Other multi-racial:	0	0	0	0	0	0	1	0
Asian/Pacific Islander:	0	0	0	0	0	0	0	0
Hispanic:	0	0	0	0	0	0	0	0

PR03 - ST. LOUIS COUNTY Page: 75 of 160



Date: 12-Jul-2023

Time: 10:47 Page: 76

Total:	0	0	0	0	0	0	93	0
Female-headed Households:	0		0		0			

Income Category: Renter Total Person Owner Extremely Low 0 0 0 0 Low Mod 0 93 0 0 Moderate 0 Non Low Moderate 0 0 0 0 Total 0 0 0 93 Percent Low/Mod 100.0%

Annual Accomplishments

Years Accomplishment Narrative # Benefitting

2021 Provided homelessness prevention and essential legal services to those at risk of homelessness and very low income clients.

PR03 - ST. LOUIS COUNTY Page: 76 of 160



Date: 12-Jul-2023 Time: 10:47

Page: 77

PGM Year: 2021

Project: 0026 - Quad City Food Shelf - Operations

IDIS Activity: 3576 - QUAD CITY FOOD SHELF - AEOA - FOOD SHELF OPERATIONS

Status: Completed 6/2/2022 4:18:50 PM

8367 Enterprise Dr NE Virginia, MN 55792-4001

Objective: Create suitable living environments

Outcome: Availability/accessibility

Matrix Code: Food Banks (05W) National Objective: LMC

Activity to prevent, prepare for, and respond to Coronavirus: No

Initial Funding Date: 09/20/2021

Description:

Location:

Assistance with salary for a part-time coordinatormanager for the food shelf program. QCFS is the largest food shelf in the area and is operated primarily with volunteers. It serves the communities of Virginia, Eveleth, Gilbert, and Mountain Iron.

Essential component of the Continuum of Care.

Financing

	Fund Type	Grant Year	Grant	Funded Amount	Drawn In Program Year	Drawn Thru Program Year
CDBG	EN	2021	B21UC270005	\$13,000.00	\$0.00	\$13,000.00
Total	Total			\$13,000.00	\$0.00	\$13,000.00

Proposed Accomplishments

People (General): 6,600

Actual Accomplishments

lumber assisted:	C)wner	Rent	Renter		Total		Person	
Number assisted.	Total	Hispanic	Total	Hispanic	Total	Hispanic	Total	Hispanic	
White:	0	0	0	0	0	0	5,154	0	
Black/African American:	0	0	0	0	0	0	317	0	
Asian:	0	0	0	0	0	0	1	0	
American Indian/Alaskan Native:	0	0	0	0	0	0	240	0	
Native Hawaiian/Other Pacific Islander:	0	0	0	0	0	0	2	0	
American Indian/Alaskan Native & White:	0	0	0	0	0	0	57	0	
Asian White:	0	0	0	0	0	0	0	0	
Black/African American & White:	0	0	0	0	0	0	57	0	
American Indian/Alaskan Native & Black/African American:	0	0	0	0	0	0	1	0	
Other multi-racial:	0	0	0	0	0	0	5	0	
Asian/Pacific Islander:	0	0	0	0	0	0	0	0	

Page: 77 of 160 PR03 - ST. LOUIS COUNTY



Date: 12-Jul-2023 Time: 10:47

Page: 78

Hispanic:	0	0	0	0	0	0	0	0
Total:	0	0	0	0	0	0	5,834	0
Female-headed Households:	0		0		0			

Income Category: Person Owner Renter Total Extremely Low 0 0 0 0 Low Mod 0 0 0 0 Moderate 0 0 5,834 Non Low Moderate 0 0 0 0 Total 0 0 5,834

Annual Accomplishments

Percent Low/Mod

Years Accomplishment Narrative # Benefitting

The Quad City Food Shelf assisted 5,834 clients during 2021 and modified its delivery system to drive through during the COVID pandemic.

100.0%

PR03 - ST. LOUIS COUNTY Page: 78 of 160



Date: 12-Jul-2023 Time: 10:47

Page: 79

PGM Year: 2021

Project: 0027 - Range Transitional Housing - Housing Programs

IDIS Activity: 3577 - RANGE TRANSITIONAL HOUSING - TRANSITIONAL & PERMANENT HOUSING PROGRAMS

Status: Completed 8/1/2022 3:25:45 PM

220 5th St N Virginia, MN 55792-2425

Objective: Create suitable living environments

Outcome: Availability/accessibility

Matrix Code: Operating Costs of Homeless/AIDS

Patients Programs (03T)

National Objective: LMC

Activity to prevent, prepare for, and respond to Coronavirus: No

Initial Funding Date: 09/20/2021

Description:

Location:

RTH provides the only full term transitional housing program for homeless families in rural St.

Louis County.

Funds will support case management and operations.

Essential component of the Continuum of Care.

Financing

	Fund Type	Grant Year	Grant	Funded Amount	Drawn In Program Year	Drawn Thru Program Year
CDBG	EN	2021	B21UC270005	\$40,000.00	\$9,209.11	\$40,000.00
Total	Total			\$40,000.00	\$9,209.11	\$40,000.00

Proposed Accomplishments

People (General): 70

Actual Accomplishments

Alternation and interest	Owner		Rent	Renter		Total	Person	
Number assisted:	Total	Hispanic	Total	Hispanic	Total	Hispanic	Total	Hispanic
White:	0	0	0	0	0	0	166	0
Black/African American:	0	0	0	0	0	0	24	0
Asian:	0	0	0	0	0	0	0	0
American Indian/Alaskan Native:	0	0	0	0	0	0	42	0
Native Hawaiian/Other Pacific Islander:	0	0	0	0	0	0	0	0
American Indian/Alaskan Native & White:	0	0	0	0	0	0	0	0
Asian White:	0	0	0	0	0	0	0	0
Black/African American & White:	0	0	0	0	0	0	0	0
American Indian/Alaskan Native & Black/African American:	0	0	0	0	0	0	0	0
Other multi-racial:	0	0	0	0	0	0	0	0
Asian/Pacific Islander:	0	0	0	0	0	0	0	0

PR03 - ST. LOUIS COUNTY Page: 79 of 160



In a a man Cata a a m ...

U.S. Department of Housing and Urban Development
Office of Community Planning and Development
Integrated Disbursement and Information System
CDBG Activity Summary Report (GPR) for Program Year 2022
ST. LOUIS COUNTY

Date: 12-Jul-2023 Time: 10:47

Page: 80

Hispanic:	0	0	0	0	0	0	0	0
Total:	0	0	0	0	0	0	232	0
Female-headed Households:	0		0		0			

income Category:				
	Owner	Renter	Total	Person
Extremely Low	0	0	0	0
Low Mod	0	0	0	225
Moderate	0	0	0	7
Non Low Moderate	0	0	0	0
Total	0	0	0	232
Percent Low/Mod				100.0%

Annual Accomplishments

Years Accomplishment Narrative # Benefitting

2021 Assistance was provided to 232 persons during 2021.

PR03 - ST. LOUIS COUNTY Page: 80 of 160



Date: 12-Jul-2023 Time: 10:47

Page: 81

PGM Year: 2021

Project: 0028 - Salvation Army Hibbing - Melting Pot Meals Program

IDIS Activity: 3578 - SALVATION ARMY HIBBING - MELTING POTS MEALS PROGRAM

Status: Completed 12/22/2022 10:49:33 AM

107 W Howard St Hibbing, MN 55746-1535

Objective: Create suitable living environments

Outcome: Availability/accessibility

Matrix Code: Food Banks (05W) National Objective: LMC

Activity to prevent, prepare for, and respond to Coronavirus: No

Initial Funding Date: 09/20/2021

Description:

Location:

Provides one meal per day to homeless and low income individuals and families in the Hibbing area.

Funds support a full-time coordinator to train volunteers and oversee daily operation.

Essential component of the Continuum of Care.

Financing

	Fund Type	Grant Year	Grant	Funded Amount	Drawn In Program Year	Drawn Thru Program Year
CDBG	EN	2021	B21UC270005	\$17,000.00	\$17,000.00	\$17,000.00
Total	Total			\$17,000.00	\$17,000.00	\$17,000.00

Proposed Accomplishments

People (General): 7,500

Actual Accomplishments

Number assisted:	Owner		Renter		Total		Person	
Number assisted.	Total	Hispanic	Total	Hispanic	Total	Hispanic	Total	Hispanic
White:	0	0	0	0	0	0	10,506	0
Black/African American:	0	0	0	0	0	0	243	0
Asian:	0	0	0	0	0	0	0	0
American Indian/Alaskan Native:	0	0	0	0	0	0	206	0
Native Hawaiian/Other Pacific Islander:	0	0	0	0	0	0	166	0
American Indian/Alaskan Native & White:	0	0	0	0	0	0	237	0
Asian White:	0	0	0	0	0	0	0	0
Black/African American & White:	0	0	0	0	0	0	569	0
American Indian/Alaskan Native & Black/African American:	0	0	0	0	0	0	36	0
Other multi-racial:	0	0	0	0	0	0	238	0
Asian/Pacific Islander:	0	0	0	0	0	0	0	0
Hispanic:	0	0	0	0	0	0	0	0

Page: 81 of 160 PR03 - ST. LOUIS COUNTY



Date: 12-Jul-2023 Time: 10:47

Page: 82

Total:	0	0	0	0	0	0	12,201	0
Female-headed Households:	0		0		0			

Income Category:				
5 ,	Owner	Renter	Total	Person
Extremely Low	0	0	0	0
Low Mod	0	0	0	11,767
Moderate	0	0	0	0
Non Low Moderate	0	0	0	0
Total	0	0	0	11,767
Percent Low/Mod				100.0%

Annual Accomplishments

YearsAccomplishment Narrative# Benefitting2021During the COVID-19 pandemic, meal distribution transitioned to a drive through, take-out system. The Salvation Army adapted quickly to meet the needs of its clients and creatively continued to provide service.2022Provided a warm meal to 6,935 clients through the Melting Pots Meal Program.

PR03 - ST. LOUIS COUNTY Page: 82 of 160



Date: 12-Jul-2023 Time: 10:47

Page: 83

PGM Year: 2021

Project: 0029 - Salvation Army Virginia - Virginia Supper Club

IDIS Activity: 3579 - SALVATION ARMY VIRGNIA - VIRGINIA SUPPER CLUB

Status: Completed 6/1/2022 3:12:16 PM

Location: 507 S 12th Ave W Virginia, MN 55792-3078

Objective: Create suitable living environments

Outcome: Availability/accessibility

Matrix Code: Food Banks (05W) National Objective: LMC

Activity to prevent, prepare for, and respond to Coronavirus: No

Initial Funding Date: 09/20/2021

Description:

Serves one meal per day to homeless and low income individuals and families in the Virginia area.

Funds support a coordinator to train volunteers and oversee daily operations.

Essential component of the Continuum of Care.

Financing

	Fund Type	Grant Year	Grant	Funded Amount	Drawn In Program Year	Drawn Thru Program Year
CDBG	EN	2021	B21UC270005	\$17,000.00	\$0.00	\$17,000.00
Total	Total			\$17,000.00	\$0.00	\$17,000.00

Proposed Accomplishments

People (General): 12,000

Actual Accomplishments

Number assisted:	Owner		Renter		Total		Person	
Number assisted.	Total	Hispanic	Total	Hispanic	Total	Hispanic	Total	Hispanic
White:	0	0	0	0	0	0	14,443	0
Black/African American:	0	0	0	0	0	0	1,092	0
Asian:	0	0	0	0	0	0	2	0
American Indian/Alaskan Native:	0	0	0	0	0	0	192	0
Native Hawaiian/Other Pacific Islander:	0	0	0	0	0	0	0	0
American Indian/Alaskan Native & White:	0	0	0	0	0	0	92	0
Asian White:	0	0	0	0	0	0	0	0
Black/African American & White:	0	0	0	0	0	0	0	0
American Indian/Alaskan Native & Black/African American:	0	0	0	0	0	0	0	0
Other multi-racial:	0	0	0	0	0	0	1	0
Asian/Pacific Islander:	0	0	0	0	0	0	0	0
Hispanic:	0	0	0	0	0	0	0	0

PR03 - ST. LOUIS COUNTY Page: 83 of 160



Date: 12-Jul-2023

Time: 10:47 Page: 84

Total:	0	0	0	0	0	0	15,822	0
Famale-headed Households:	0		0		0			

Income Category:	Owner	Renter	Total	Person
Extremely Low	0	0	0	0
Low Mod	0	0	0	15,822
Moderate	0	0	0	0
Non Low Moderate	0	0	0	0
Total	0	0	0	15,822
Percent Low/Mod				100.0%

Annual Accomplishments

Years Accomplishment Narrative # Benefitting

The Virginia Supper Club program assisted 15,822 persons with a meal during 2021. The COVID-19 pandemic required transitioning the program to take-out meals. The program staff creatively adapted to the needs of clients and provided uninterrupted service.

PR03 - ST. LOUIS COUNTY Page: 84 of 160



Date: 12-Jul-2023 Time: 10:47

Page: 85

PGM Year: 2021

Project: 0030 - Sexual Assault Program of NE Minnesota - Youth Services

IDIS Activity: 3580 - SEXUAL ASSAULT PROGRAM OF NORTHERN SLC - YOUTH OUTREACH SERVICES

Status: Completed 12/22/2022 10:27:53 AM

> Outcome: Availability/accessibility

Location: 327 1st St S SUITE 17 Virginia, MN 55792-2623

> Matrix Code: Abused and Neglected Children (05N) National Objective: LMC

Create suitable living environments

Activity to prevent, prepare for, and respond to Coronavirus: No

Initial Funding Date: 09/20/2021

Description:

The program is dedicated to the elimination of child abuse and sexual assault, while providing comprehensive support to victims and their families, through prevention, education and early intervention.

Objective:

Financing

	Fund Type	Grant Year	Grant	Funded Amount	Drawn In Program Year	Drawn Thru Program Year
CDBG	EN	2021	B21UC270005	\$23,000.00	\$23,000.00	\$23,000.00
Total	Total			\$23,000.00	\$23,000.00	\$23,000.00

Proposed Accomplishments

People (General): 225

Actual Accomplishments

Number accided	Owner		Rent	Renter		Total		Person	
Number assisted:	Total	Hispanic	Total	Hispanic	Total	Hispanic	Total	Hispanic	
White:	0	0	0	0	0	0	333	0	
Black/African American:	0	0	0	0	0	0	10	0	
Asian:	0	0	0	0	0	0	0	0	
American Indian/Alaskan Native:	0	0	0	0	0	0	21	0	
Native Hawaiian/Other Pacific Islander:	0	0	0	0	0	0	0	0	
American Indian/Alaskan Native & White:	0	0	0	0	0	0	0	0	
Asian White:	0	0	0	0	0	0	0	0	
Black/African American & White:	0	0	0	0	0	0	0	0	
American Indian/Alaskan Native & Black/African American:	0	0	0	0	0	0	0	0	
Other multi-racial:	0	0	0	0	0	0	36	0	
Asian/Pacific Islander:	0	0	0	0	0	0	0	0	
Hispanic:	0	0	0	0	0	0	0	0	

Page: 85 of 160 PR03 - ST. LOUIS COUNTY



Date: 12-Jul-2023

Time: 10:47 Page: 86

Total:	0	0	0	0	0	0	400	0
Female-headed Households:	0		0		0			

Income Category:				
,	Owner	Renter	Total	Person
Extremely Low	0	0	0	0
Low Mod	0	0	0	400
Moderate	0	0	0	0
Non Low Moderate	0	0	0	0
Total	0	0	0	400
Percent Low/Mod				100.0%

Annual Accomplishments

Years Accomplishment Narrative # Benefitting

No activity during the 2021 program year.

2022 Using CDBG funding, the Sexual Assault Program served 400 clients with comprehensive support to victims and their families, through prevention, education and early intervention.

PR03 - ST. LOUIS COUNTY Page: 86 of 160



Date: 12-Jul-2023 Time: 10:47

Page: 87

PGM Year: 2021

Project: 0031 - St. Louis County - CDBG Administration

IDIS Activity: 3581 - ST LOUIS COUNTY CDBG ADMINISTRATION 2021

Status: Completed 5/16/2023 3:06:34 PM

Location: ,

Objective:

Outcome:

Matrix Code: General Program Administration (21A)

National Objective:

Activity to prevent, prepare for, and respond to Coronavirus: No

Initial Funding Date: 09/20/2021

Description:

Provide for general administration of the CDBG program.

Financing

	Fund Type	Grant Year	Grant	Funded Amount	Drawn In Program Year	Drawn Thru Program Year
CDBG	EN	2021	B21UC270005	\$402,385.00	\$402,385.00	\$402,385.00
Total	Total			\$402,385.00	\$402,385.00	\$402,385.00

Proposed Accomplishments

Actual Accomplishments

		Owner	Renter		Total		Person	
Number assisted:	Total	Hispanic	Total	Hispanic	Total	Hispanic	Total	Hispanic
White:					0	0		
Black/African American:					0	0		
Asian:					0	0		
American Indian/Alaskan Native:					0	0		
Native Hawaiian/Other Pacific Islander:					0	0		
American Indian/Alaskan Native & White:					0	0		
Asian White:					0	0		
Black/African American & White:					0	0		
American Indian/Alaskan Native & Black/African American:					0	0		
Other multi-racial:					0	0		
Asian/Pacific Islander:					0	0		
Hispanic:					0	0		
Total:	0	0	0	0	0	0	0	0
Female-headed Households:					0			

PR03 - ST. LOUIS COUNTY Page: 87 of 160



Date: 12-Jul-2023 Time: 10:47

Page: 88

Income Category:	Owner	Renter	Total	Person
Extremely Low			0	
Low Mod			0	
Moderate			0	
Non Low Moderate			0	
Total	0	0	0	0
Percent Low/Mod				

Annual Accomplishments

No data returned for this view. This might be because the applied filter excludes all data.

PR03 - ST. LOUIS COUNTY Page: 88 of 160



Date: 12-Jul-2023

Time: 10:47 Page: 89

PGM Year: 2022

Project: 0001 - Access North - Aging in Place

IDIS Activity: 3609 - Access North - Aging in Place

Status: Open

1309 E 40th St Hibbing, MN 55746-3609

Objective: Provide decent affordable housing

Outcome: Availability/accessibility

Matrix Code: Rehab; Single-Unit Residential (14A) National Objective: LMH

Activity to prevent, prepare for, and respond to Coronavirus: No

Initial Funding Date: 10/05/2022

Description:

Location:

Access North employees and local volunteers construct and install ramp modules throughout St.

Louis County for persons with a physical disability or mobility impairment .

CDBG funding is used to purchase green treated lumber for construction of home access ramps and the purchase of Rolla Ramp material.

Rolla Ramp is aluminum modular components used to provide temporary ramps to clients on the agency waiting list.

Financing

	Fund Type	Grant Year	Grant	Funded Amount	Drawn In Program Year	Drawn Thru Program Year
CDBG	EN	2022	B22UC270005	\$20,000.00	\$7,352.56	\$7,352.56
Total	Total			\$20,000.00	\$7,352.56	\$7,352.56

Proposed Accomplishments

Housing Units: 10

Actual Accomplishments

Number assisted:	Owner		Rent	Renter		Total		Person	
Number assisted.	Total	Hispanic	Total	Hispanic	Total	Hispanic	Total	Hispanic	
White:	3	0	0	0	3	0	0	0	
Black/African American:	0	0	0	0	0	0	0	0	
Asian:	0	0	0	0	0	0	0	0	
American Indian/Alaskan Native:	0	0	0	0	0	0	0	0	
Native Hawaiian/Other Pacific Islander:	0	0	0	0	0	0	0	0	
American Indian/Alaskan Native & White:	0	0	0	0	0	0	0	0	
Asian White:	0	0	0	0	0	0	0	0	
Black/African American & White:	0	0	0	0	0	0	0	0	
American Indian/Alaskan Native & Black/African American:	0	0	0	0	0	0	0	0	
Other multi-racial:	1	0	0	0	1	0	0	0	
Asian/Pacific Islander:	0	0	0	0	0	0	0	0	

Page: 89 of 160 PR03 - ST. LOUIS COUNTY



Date: 12-Jul-2023 Time: 10:47

Page: 90

Hispanic: 0 0 0 0 Total: 4 0 0 0 0 0 0 Female-headed Households:

Income Category:

moomo catogory.	Owner	Renter	Total	Person
Extremely Low	0	0	0	0
Low Mod	3	0	3	0
Moderate	1	0	1	0
Non Low Moderate	0	0	0	0
Total	4	0	4	0
Percent Low/Mod	100.0%		100.0%	

Annual Accomplishments

Accomplishment Narrative Years # Benefitting

2022 Assisted 4 LMI persons with a physical disability or mobility impairment with a ramp to enter and exit their home.

Page: 90 of 160 PR03 - ST. LOUIS COUNTY



Date: 12-Jul-2023 Time: 10:47

Page: 91

PGM Year: 2022

Project: 0002 - AEOA-Single Family Rehabilitation Loan Program

IDIS Activity: 3610 - AEOA - SINGLE FAMILY REHAB LOAN PROGRAM

Status: Open Objective: Provide decent affordable housing

Location: 702 S 3rd Ave Virginia, MN 55792-2776 Outcome: Sustainability

Matrix Code: Rehab; Single-Unit Residential (14A) National Objective: LMH

Activity to prevent, prepare for, and respond to Coronavirus: No

Initial Funding Date: 10/05/2022

Description:

County-wide program assists home owners with energy improvements and rehabilitation of heating, electrical, plumbing, and structural systems.

Funding is provided as a 10-year, deferred loan.

Comprehensive rehabilitation results through leveraging funds from state and federal programs AEOA administrates.

A component of the program also provides small grants for maintenance repair items.

Financing

	Fund Type	Grant Year	Grant	Funded Amount	Drawn In Program Year	Drawn Thru Program Year
		2019	B19UC270005	\$58,952.10	\$0.00	\$0.00
CDBG	EN	2020	B20UC270005	\$137,403.88	\$0.00	\$0.00
		2021	B21UC270005	\$3,644.02	\$0.00	\$0.00
Total	Total			\$200,000.00	\$0.00	\$0.00

Proposed Accomplishments

Housing Units: 15

Actual Accomplishments

Number assisted:	Owner		Renter		Total		Person	
Number assisted:	_	Hispanic	Total	Hispanic	Total	Hispanic	Total	Hispanic
White:	0	0	0	0	0	0	0	0
Black/African American:	0	0	0	0	0	0	0	0
Asian:	0	0	0	0	0	0	0	0
American Indian/Alaskan Native:	0	0	0	0	0	0	0	0
Native Hawaiian/Other Pacific Islander:	0	0	0	0	0	0	0	0
American Indian/Alaskan Native & White:	0	0	0	0	0	0	0	0
Asian White:	0	0	0	0	0	0	0	0
Black/African American & White:	0	0	0	0	0	0	0	0
American Indian/Alaskan Native & Black/African American:	0	0	0	0	0	0	0	0

PR03 - ST. LOUIS COUNTY Page: 91 of 160



ST. LOUIS COUNTY

Date: 12-Jul-2023 Time: 10:47

Page: 92

Other multi-racial:	0	0	0	0	0	0	0	0
Asian/Pacific Islander:	0	0	0	0	0	0	0	0
Hispanic:	0	0	0	0	0	0	0	0
Total:	0	0	0	0	0	0	0	0
Female-headed Households:	0		0		0			

Income Category:

Female-headed Households:

moome category.	Owner	Renter	Total	Person
Extremely Low	0	0	0	0
Low Mod	0	0	0	0
Moderate	0	0	0	0
Non Low Moderate	0	0	0	0
Total	0	0	0	0

Percent Low/Mod

Annual Accomplishments

Accomplishment Narrative # Benefitting Years

2022 Funding for 2022 3610 have not been drawn as 2021 funding still has a balance.

Page: 92 of 160 PR03 - ST. LOUIS COUNTY



Date: 12-Jul-2023 Time: 10:47

Page: 93

PGM Year: 2022

Project: 0003 - Chisholm HRA - Maple View Rehabilitation

IDIS Activity: 3611 - Chisholm HRA - Sunny Slope and Maple View Rehabilitation

Status: Open Objective: Provide decent affordable housing

Location: 429 2nd St SW A-H Chisholm, MN 55719-1976 Outcome: Sustainability

Matrix Code: Public Housing Modernization (14C) National Objective: LMH

Activity to prevent, prepare for, and respond to Coronavirus: No

Initial Funding Date: 10/05/2022

Description:

Rehabilitation of 8 units within the Mapleview public housing project.

Project activities include asbestos abatement, individual unit reconstruction, air-handlingventilation improvements, and roofing replacement.

The units have been vacant and unable to rent until these improvement are completed.

Financing

	Fund Type	Grant Year	Grant	Funded Amount	Drawn In Program Year	Drawn Thru Program Year
CDBG	EN	2022	B22UC270005	\$38,000.00	\$32,495.70	\$32,495.70
Total	Total			\$38,000.00	\$32,495.70	\$32,495.70

Proposed Accomplishments

Housing Units: 8

Actual Accomplishments

Number againted	C	Owner	Renter		Total		Person	
Number assisted:	Total	Hispanic	Total	Hispanic	Total	Hispanic	Total	Hispanic
White:	0	0	0	0	0	0		0
Black/African American:	0	0	0	0	0	0	0	0
Asian:	0	0	0	0	0	0	0	0
American Indian/Alaskan Native:	0	0	0	0	0	0	0	0
Native Hawaiian/Other Pacific Islander:	0	0	0	0	0	0	0	0
American Indian/Alaskan Native & White:	0	0	0	0	0	0	0	0
Asian White:	0	0	0	0	0	0	0	0
Black/African American & White:	0	0	0	0	0	0	0	0
American Indian/Alaskan Native & Black/African American:	0	0	0	0	0	0	0	0
Other multi-racial:	0	0	0	0	0	0	0	0
Asian/Pacific Islander:	0	0	0	0	0	0	0	0
Hispanic:	0	0	0	0	0	0	0	0

PR03 - ST. LOUIS COUNTY Page: 93 of 160



Date: 12-Jul-2023

Time: 10:47 Page: 94

Total:	0	0	0	0	0	0	0	0
Female-headed Households:	0		0		0			

Income Category:				
	Owner	Renter	Total	Person
Extremely Low	0	0	0	0
Low Mod	0	0	0	0
Moderate	0	0	0	0
Non Low Moderate	0	0	0	0
Total	0	0	0	0
Percent Low/Mod				

Annual Accomplishments

No data returned for this view. This might be because the applied filter excludes all data.

PR03 - ST. LOUIS COUNTY Page: 94 of 160



Date: 12-Jul-2023

Time: 10:47 Page: 95

PGM Year: 2022

Project: 0004 - Cook HRA - Homestead Apartments Rehabilitation

IDIS Activity: 3612 - Cook HRA - Homestead Apartments Rehabiliation

Status: Open Objective: Provide decent affordable housing

Location: 111 5th St SE Cook, MN 55723-9743 Outcome: Sustainability

Matrix Code: Public Housing Modernization (14C) National Objective: LMH

Activity to prevent, prepare for, and respond to Coronavirus: No

Initial Funding Date: 10/05/2022

Description:

Rehabilitation of public housing units.

Flooring replacement to the community areas of the Homestead Apartment building that contains 24 units.

Project will replace deteriorated carpet and tile in these areas.

Financing

	Fund Type	Grant Year	Grant	Funded Amount	Drawn In Program Year	Drawn Thru Program Year
CDBG	EN	2022	B22UC270005	\$17,000.00	\$0.00	\$0.00
Total	Total			\$17,000.00	\$0.00	\$0.00

Proposed Accomplishments

Housing Units: 24

Actual Accomplishments

Number assisted	Owner		Renter		Total		Person	
Number assisted:	Total	Hispanic	Total	Hispanic	Total	Hispanic	Total	Hispanic
White:	0	0	0	0	0	0		0
Black/African American:	0	0	0	0	0	0	0	0
Asian:	0	0	0	0	0	0	0	0
American Indian/Alaskan Native:	0	0	0	0	0	0	0	0
Native Hawaiian/Other Pacific Islander:	0	0	0	0	0	0	0	0
American Indian/Alaskan Native & White:	0	0	0	0	0	0	0	0
Asian White:	0	0	0	0	0	0	0	0
Black/African American & White:	0	0	0	0	0	0	0	0
American Indian/Alaskan Native & Black/African American:	0	0	0	0	0	0	0	0
Other multi-racial:	0	0	0	0	0	0	0	0
Asian/Pacific Islander:	0	0	0	0	0	0	0	0
Hispanic:	0	0	0	0	0	0	0	0

PR03 - ST. LOUIS COUNTY Page: 95 of 160



Date: 12-Jul-2023 Time: 10:47

Page: 96

Total:	0	0	0	0	0	0	0	0
Female-headed Households:	0		0		0			

Income Category:				
	Owner	Renter	Total	Person
Extremely Low	0	0	0	0
Low Mod	0	0	0	0
Moderate	0	0	0	0
Non Low Moderate	0	0	0	0
Total	0	0	0	0

Percent Low/Mod

Annual Accomplishments

No data returned for this view. This might be because the applied filter excludes all data.

PR03 - ST. LOUIS COUNTY Page: 96 of 160



Date: 12-Jul-2023 Time: 10:47

Page: 97

PGM Year: 2022

Project: 0005 - Eveleth HRA - Hilltop Homes Rehabilitation

IDIS Activity: 3613 - Eveleth HRA - Hilltop Homes Rehab

Status: Open Objective:

Location: 100 McKinley Ave Eveleth, MN 55734-1665 Outcome: Affordability

Matrix Code: Public Housing Modernization (14C) National Objective: LMH

Provide decent affordable housing

Activity to prevent, prepare for, and respond to Coronavirus: No

Initial Funding Date: 10/05/2022

Description:

Rehabilitation of public housing units.

Project consists of exterior door and hardware replacement, window replacement, and lead-based paint abatement.

Hilltop provides 34 units of affordable rental housing.

Financing

	Fund Type	Grant Year	Grant	Funded Amount	Drawn In Program Year	Drawn Thru Program Year
CDBG	EN	2022	B22UC270005	\$50,000.00	\$0.00	\$0.00
Total	Total			\$50,000.00	\$0.00	\$0.00

Proposed Accomplishments

Housing Units: 34

Actual Accomplishments

Number assisted:	C	Owner	Renter		Total		Person	
Number assisted.	Total	Hispanic	Total	Hispanic	Total	Hispanic	Total	Hispanic
White:	0	0	0	0	0	0		0
Black/African American:	0	0	0	0	0	0	0	0
Asian:	0	0	0	0	0	0	0	0
American Indian/Alaskan Native:	0	0	0	0	0	0	0	0
Native Hawaiian/Other Pacific Islander:	0	0	0	0	0	0	0	0
American Indian/Alaskan Native & White:	0	0	0	0	0	0	0	0
Asian White:	0	0	0	0	0	0	0	0
Black/African American & White:	0	0	0	0	0	0	0	0
American Indian/Alaskan Native & Black/African American:	0	0	0	0	0	0	0	0
Other multi-racial:	0	0	0	0	0	0	0	0
Asian/Pacific Islander:	0	0	0	0	0	0	0	0
Hispanic:	0	0	0	0	0	0	0	0

PR03 - ST. LOUIS COUNTY Page: 97 of 160



Date: 12-Jul-2023 Time: 10:47

Page: 98

Total:	0	0	0	0	0	0	0	0
Female-headed Households:	0		0		0			

Income Category:	Owner	Renter	Total	Person
Extremely Low	0	0	0	0
Low Mod	0	0	0	0
Moderate	0	0	0	0
Non Low Moderate	0	0	0	0
Total	0	0	0	0
Percent Low/Mod				

Annual Accomplishments

No data returned for this view. This might be because the applied filter excludes all data.

PR03 - ST. LOUIS COUNTY Page: 98 of 160



Date: 12-Jul-2023

Time: 10:47 Page: 99

PGM Year: 2022

Project: 0006 - North St Louis County Habitat for Humanity - Habitat Building Program

IDIS Activity: 3614 - NSLC - Habitat Building Program

Status: Open Objective: Provide decent affordable housing

Location: 5558 Enterprise Dr NE Virginia, MN 55792-3692 Outcome: Availability/accessibility

Matrix Code: Acquisition of Real Property (01) National Objective: LMH

Activity to prevent, prepare for, and respond to Coronavirus: No

Initial Funding Date: 10/05/2022

Description:

Acquisition of lots for new construction of homes, rehabilitation of recycled homes, and potential acquisitionrehabilitation of an existing home for resale to Habitat partner families. The developed homes are sold to low-income, first-time homebuyer families on a 0 percent, 30 year mortgage.

Financing

	Fund Type	Grant Year	Grant	Funded Amount	Drawn In Program Year	Drawn Thru Program Year
CDBG	EN	2022	B22UC270005	\$25,000.00	\$2,500.00	\$2,500.00
Total	Total			\$25,000.00	\$2,500.00	\$2,500.00

Proposed Accomplishments

Housing Units: 2

Actual Accomplishments

Number assisted:	C	Owner	Renter		Total		Person	
Number assisted:	Total	Hispanic	Total	Hispanic	Total	Hispanic	Total	Hispanic
White:	3	0	0	0	3	0	0	0
Black/African American:	0	0	0	0	0	0	0	0
Asian:	0	0	0	0	0	0	0	0
American Indian/Alaskan Native:	0	0	0	0	0	0	0	0
Native Hawaiian/Other Pacific Islander:	0	0	0	0	0	0	0	0
American Indian/Alaskan Native & White:	0	0	0	0	0	0	0	0
Asian White:	0	0	0	0	0	0	0	0
Black/African American & White:	0	0	0	0	0	0	0	0
American Indian/Alaskan Native & Black/African American:	0	0	0	0	0	0	0	0
Other multi-racial:	0	0	0	0	0	0	0	0
Asian/Pacific Islander:	0	0	0	0	0	0	0	0
Hispanic:	0	0	0	0	0	0	0	0

PR03 - ST. LOUIS COUNTY Page: 99 of 160



Date: 12-Jul-2023 Time: 10:47

Page: 100

Total:	3	0	0	0	3	0	0	0
Female-headed Households:	0		0		0			

Income Category:

	Owner	Renter	Total	Person
Extremely Low	0	0	0	0
Low Mod	3	0	3	0
Moderate	0	0	0	0
Non Low Moderate	0	0	0	0
Total	3	0	3	0
Percent Low/Mod	100.0%		100.0%	

Annual Accomplishments

Years Accomplishment Narrative # Benefitting

2022 Habitat for Humanity purchased 5 lots from the City of Eveleth. They will adjust the lots to build 3 LMI homes.

PR03 - ST. LOUIS COUNTY Page: 100 of 160



Date: 12-Jul-2023 Time: 10:47

Page: 101

PGM Year: 2022

Project: 0007 - Northeast Entrepreneur Fund - Microenterprise Business Assistance

IDIS Activity: 3615 - Entrepreneur Fund - Microenterprise Business Assistance

Status: Completed 6/21/2023 4:32:19 PM

551 Hat Trick Ave Eveleth, MN 55734-8637

Objective: Create economic opportunities

Outcome: Availability/accessibility

Matrix Code: Micro-Enterprise Assistance (18C) National Objective: LMCMC

Activity to prevent, prepare for, and respond to Coronavirus: No

Initial Funding Date: 10/05/2022

Description:

Location:

County-wide program provides technical assistance and educational training to individual entrepreneurs and start-up businesses through group workshops and one-on-one counseling. CDBG assistance leverages loan funding.

Entrepreneur Fund operations are based in Eveleth.

Financing

	Fund Type	Grant Year	Grant	Funded Amount	Drawn In Program Year	Drawn Thru Program Year
CDBG	EN	2022	B22UC270005	\$11,404.83	\$11,404.83	\$11,404.83
CDBG	PI			\$8,595.17	\$8,595.17	\$8,595.17
Total	Total			\$20,000.00	\$20,000.00	\$20,000.00

Proposed Accomplishments

People (General): 10

Actual Accomplishments

Number assisted:	C	Owner	Renter		Total		Person	
Number assisted.	Total	Hispanic	Total	Hispanic	Total	Hispanic	Total	Hispanic
White:	0	0	0	0	0	0	158	3
Black/African American:	0	0	0	0	0	0	9	1
Asian:	0	0	0	0	0	0	2	0
American Indian/Alaskan Native:	0	0	0	0	0	0	8	2
Native Hawaiian/Other Pacific Islander:	0	0	0	0	0	0	2	0
American Indian/Alaskan Native & White:	0	0	0	0	0	0	0	0
Asian White:	0	0	0	0	0	0	0	0
Black/African American & White:	0	0	0	0	0	0	0	0
American Indian/Alaskan Native & Black/African American:	0	0	0	0	0	0	0	0
Other multi-racial:	0	0	0	0	0	0	6	4
Asian/Pacific Islander:	0	0	0	0	0	0	0	0

Page: 101 of 160 PR03 - ST. LOUIS COUNTY



Date: 12-Jul-2023 Time: 10:47

Page: 102

Hispanic: 0 0 0 0 0 0 Total: 0 0 0 0 0 0 185 10 0 0 0 Female-headed Households:

Income Category:

come category.	Owner	Renter	Total	Person
Extremely Low	0	0	0	0
Low Mod	0	0	0	150
Moderate	0	0	0	35
Non Low Moderate	0	0	0	0
Total	0	0	0	185
Percent Low/Mod				100.0%

Annual Accomplishments

Years Accomplishment Narrative # Benefitting

2022 Project provided technical assistance and educational training to low/mod income individual entrepreneurs and start-up business owners through group workshops and one-on-one counseling.

PR03 - ST. LOUIS COUNTY Page: 102 of 160



Date: 12-Jul-2023 Time: 10:47

Page: 103

PGM Year: 2022

Project: 0008 - SOAR Career Solutions

IDIS Activity: 3616 - SOAR Career Solutions - Living Wage Employment Services

Status: Completed 6/21/2023 4:26:10 PM

205 W 2nd St Ste 101 SUITE 101 Duluth, MN 55802-1920

Outcome: Availability/accessibility

Create economic opportunities

Matrix Code: Employment Training (05H) National Objective: LMC

Activity to prevent, prepare for, and respond to Coronavirus: No

Initial Funding Date: 10/05/2022

Description:

Location:

Program assists unemployed and underemployed persons develop a career plan and gain entry into livable wage employment or self-employment through workshops, classes and one-one focus.

Objective:

Additional services include short term case management to overcome identified employment barriers prior to enrolling in pre-employment training to increase access to employment for low-moderate income clients.

SOAR is a community based development organization, CBDO.

Financing

	Fund Type	Grant Year	Grant	Funded Amount	Drawn In Program Year	Drawn Thru Program Year
CDBG	EN	2022	B22UC270005	\$20,000.00	\$18,977.64	\$18,977.64
Total	Total			\$20,000.00	\$18,977.64	\$18,977.64

Proposed Accomplishments People (General): 25

Actual Accomplishments

lumber assisted:	Owner		Renter		Total		Person	
Number assisted.	Total	Hispanic	Total	Hispanic	Total	Hispanic	Total	Hispanic
White:	0	0	0	0	0	0	112	0
Black/African American:	0	0	0	0	0	0	1	0
Asian:	0	0	0	0	0	0	0	0
American Indian/Alaskan Native:	0	0	0	0	0	0	12	0
Native Hawaiian/Other Pacific Islander:	0	0	0	0	0	0	0	0
American Indian/Alaskan Native & White:	0	0	0	0	0	0	7	0
Asian White:	0	0	0	0	0	0	0	0
Black/African American & White:	0	0	0	0	0	0	0	0
American Indian/Alaskan Native & Black/African American:	0	0	0	0	0	0	0	0
Other multi-racial:	0	0	0	0	0	0	5	0

PR03 - ST. LOUIS COUNTY Page: 103 of 160



ST. LOUIS COUNTY

Date: 12-Jul-2023 Time: 10:47

Page: 104

Asian/Pacific Islander:	0	0	0	0	0	0	0	0
Hispanic:	0	0	0	0	0	0	0	0
Total:	0	0	0	0	0	0	137	0
Female-headed Households:	0		0		0			

Income Category:

moome oategory.	Owner	Renter	Total	Person
Extremely Low	0	0	0	0
Low Mod	0	0	0	113
Moderate	0	0	0	3
Non Low Moderate	0	0	0	21
Total	0	0	0	137
Percent Low/Mod				84.7%

Annual Accomplishments

Years Accomplishment Narrative # Benefitting

2022 Program assisted unemployed and underemployed persons to develop a career plan and gain entry into livable wage employment or self-employment through workshops, classes and one-on-one focus.

PR03 - ST. LOUIS COUNTY Page: 104 of 160



Objective:

Outcome:

Date: 12-Jul-2023 Time: 10:47

Page: 105

PGM Year: 2022

Project: 0009 - City of Buhl - Buhl/Kinney Senior Center Improvements

IDIS Activity: 3617 - City of Buhl - Buhl/Kinney Senior Center Improvements

Status: Completed 2/24/2023 3:38:50 PM

Location: 302 Frantz St Buhl, MN 55713-4411

Matrix Code: Senior Centers (03A)

Sustainability

Create suitable living environments

National Objective: LMC

Activity to prevent, prepare for, and respond to Coronavirus: No

Initial Funding Date: 10/05/2022

Description:

Project improvements include covering old, worn floors with new flooring, the replacement of windows with newer, energy efficient windows, and installation of ADA compliant bathroom doors

The Senior Center serves the communities of Buhl and Kinney.

Financing

	Fund Type	Grant Year	Grant	Funded Amount	Drawn In Program Year	Drawn Thru Program Year
CDBG	EN	2022	B22UC270005	\$48,000.00	\$48,000.00	\$48,000.00
Total	Total			\$48,000.00	\$48,000.00	\$48,000.00

Proposed Accomplishments

Public Facilities: 1

Actual Accomplishments

Number assisted:	Owner		Renter		Total		Person	
Number assisted.	Total	Hispanic	Total	Hispanic	Total	Hispanic	Total	Hispanic
White:	0	0	0	0	0	0	1	0
Black/African American:	0	0	0	0	0	0	0	0
Asian:	0	0	0	0	0	0	0	0
American Indian/Alaskan Native:	0	0	0	0	0	0	0	0
Native Hawaiian/Other Pacific Islander:	0	0	0	0	0	0	0	0
American Indian/Alaskan Native & White:	0	0	0	0	0	0	0	0
Asian White:	0	0	0	0	0	0	0	0
Black/African American & White:	0	0	0	0	0	0	0	0
American Indian/Alaskan Native & Black/African American:	0	0	0	0	0	0	0	0
Other multi-racial:	0	0	0	0	0	0	0	0
Asian/Pacific Islander:	0	0	0	0	0	0	0	0
Hispanic:	0	0	0	0	0	0	0	0

PR03 - ST. LOUIS COUNTY Page: 105 of 160



Date: 12-Jul-2023 Time: 10:47

Page: 106

Total:	0	0	0	0	0	0	1	0
Female-headed Households:	0		0		0			

Income Category:				
	Owner	Renter	Total	Person
Extremely Low	0	0	0	0
Low Mod	0	0	0	1
Moderate	0	0	0	0
Non Low Moderate	0	0	0	0
Total	0	0	0	1
Percent Low/Mod				100.0%

Annual Accomplishments

Years Accomplishment Narrative # Benefitting

Project improvements included covering old, worn floors with new flooring, the replacement of windows with newer, energy efficient windows, and installation of ADA compliant bathroom doors. The Senior Center serves the communities of Buhl and Kinney.

PR03 - ST. LOUIS COUNTY Page: 106 of 160



Date: 12-Jul-2023 Time: 10:47

Page: 107

PGM Year: 2022

Project: 0010 - City of Gilbert - Community Center Accessibility Improvements - Phase II

IDIS Activity: 3618 - City of Gilbert - Community Center Accessibility Improvements - Phase II

Status: Open Objective: Create suitable living environments

Location: 18 N Broadway Ave Gilbert, MN 55741-5007 Outcome: Availability/accessibility

Matrix Code: Neighborhood Facilities (03E) National Objective: LMC

Activity to prevent, prepare for, and respond to Coronavirus: No

Initial Funding Date: 10/05/2022

Description:

Phase II of the project involves reconstruction of the existing bathroom facilities to create accessibility for persons with a physical disability or mobility impairment and other accessibility improvements to the lower level of the facility.

Financing

	Fund Type	Grant Year	Grant	Funded Amount	Drawn In Program Year	Drawn Thru Program Year
CDBG	EN	2022	B22UC270005	\$50,000.00	\$0.00	\$0.00
Total	Total			\$50,000.00	\$0.00	\$0.00

Proposed Accomplishments

Public Facilities: 1

Actual Accomplishments

Niverbou appleted.	Owner		Renter		Total		Person	
Number assisted:	Total	Hispanic	Total	Hispanic	Total	Hispanic	Total	Hispanic
White:	0	0	0	0	0	0		0
Black/African American:	0	0	0	0	0	0	0	0
Asian:	0	0	0	0	0	0	0	0
American Indian/Alaskan Native:	0	0	0	0	0	0	0	0
Native Hawaiian/Other Pacific Islander:	0	0	0	0	0	0	0	0
American Indian/Alaskan Native & White:	0	0	0	0	0	0	0	0
Asian White:	0	0	0	0	0	0	0	0
Black/African American & White:	0	0	0	0	0	0	0	0
American Indian/Alaskan Native & Black/African American:	0	0	0	0	0	0	0	0
Other multi-racial:	0	0	0	0	0	0	0	0
Asian/Pacific Islander:	0	0	0	0	0	0	0	0
Hispanic:	0	0	0	0	0	0	0	0

PR03 - ST. LOUIS COUNTY Page: 107 of 160



Date: 12-Jul-2023

Time: 10:47 Page: 108

Total:	0	0	0	0	0	0	0	0
Female-headed Households:	0		0		0			

Income Category:				
0 1	Owner	Renter	Total	Person
Extremely Low	0	0	0	0
Low Mod	0	0	0	0
Moderate	0	0	0	0
Non Low Moderate	0	0	0	0
Total	0	0	0	0

Percent Low/Mod

Annual Accomplishments

No data returned for this view. This might be because the applied filter excludes all data.

PR03 - ST. LOUIS COUNTY Page: 108 of 160



Date: 12-Jul-2023 Time: 10:47

Page: 109

PGM Year: 2022

Project: 0011 - City of Aurora - Water Treatment Facility Construction

IDIS Activity: 3619 - City of Aurora - Water Treatment Facility Construction

Status: Open Objective: Create suitable living environments

Location: 14 W 2nd Ave N Aurora, MN 55705-1314 Outcome: Sustainability

Matrix Code: Water/Sewer Improvements (03J) National Objective: LMA

Activity to prevent, prepare for, and respond to Coronavirus: No

Initial Funding Date: 10/05/2022

Description:

CDBG funds will be targeted to construction of a new water intake and treatment facility immediately west of the City of Aurora water tower at 1 Industrial Drive, Aurora, MN, providing a capacity of 1 million gallons of water a day.

The new facility will replace the current City of Aurora water treatment plant that is unable to provide the water quality and volume proposed.

Financing

	Fund Type	Grant Year	Grant	Funded Amount	Drawn In Program Year	Drawn Thru Program Year
CDBG	EN	2022	B22UC270005	\$150,000.00	\$0.00	\$0.00
Total	Total			\$150,000.00	\$0.00	\$0.00

Proposed Accomplishments

People (General): 1,761

Total Population in Service Area: 1,665 Census Tract Percent Low / Mod: 53.15

Annual Accomplishments

No data returned for this view. This might be because the applied filter excludes all data.

PR03 - ST. LOUIS COUNTY Page: 109 of 160



Date: 12-Jul-2023 Time: 10:47

Page: 110

PGM Year: 2022

Project: 0012 - Township of Breitung - Infrastructure

IDIS Activity: 3620 - Township of Breitung - Infrastructure

Status: Open

41 1st Ave Soudan, MN 55782-5000 Outcome: Sustainability

Matrix Code: Water/Sewer Improvements (03J) National Objective: LMA

Create suitable living environments

Activity to prevent, prepare for, and respond to Coronavirus: No

Initial Funding Date: 10/05/2022

Description:

Location:

The project is replacement of sanitary sewer lines, manholes to improve inflow and infiltration into the sanitary sewer system along Poplar Street, Church Street, and Spring Road, all within Soudan MN

Objective:

The installation will be in the same trench and same elevation as the existing sanitary sewer line is located.

Financing

	Fund Type	Grant Year	Grant	Funded Amount	Drawn In Program Year	Drawn Thru Program Year
CDBG	EN	2022	B22UC270005	\$90,000.00	\$10,800.00	\$10,800.00
Total	Total			\$90,000.00	\$10,800.00	\$10,800.00

Proposed Accomplishments

People (General): 413

Total Population in Service Area: 414 Census Tract Percent Low / Mod: 50.20

Annual Accomplishments

No data returned for this view. This might be because the applied filter excludes all data.

PR03 - ST. LOUIS COUNTY Page: 110 of 160



Date: 12-Jul-2023 Time: 10:47

Page: 111

PGM Year: 2022

Project: 0013 - City of Ely - Wastewater Treatment Facility Improvements

IDIS Activity: 3621 - City of Ely - Wastewater Treatment Facility Improvements

Status: Open Objective: Create suitable living environments

Location: 25 W Chandler St Ely, MN 55731-1001 Outcome: Sustainability

Matrix Code: Water/Sewer Improvements (03J) National Objective: LMA

Activity to prevent, prepare for, and respond to Coronavirus: No

Initial Funding Date: 10/05/2022

Description:

Proposed wastewater treatment facility improvements include the design and construction of a new filtration system to handle peak flows and to reduce mercury discharge to meet Minnesota Pollution Control discharge permit requirements.

The MPCA compliance deadline for permit standards is March 2023.

Financing

	Fund Type	Grant Year	Grant	Funded Amount	Drawn In Program Year	Drawn Thru Program Year
CDBG	EN	2022	B22UC270005	\$140,000.00	\$140,000.00	\$140,000.00
Total	Total			\$140,000.00	\$140,000.00	\$140,000.00

Proposed Accomplishments

People (General): 3,225

Total Population in Service Area: 3,220 Census Tract Percent Low / Mod: 53.11

Annual Accomplishments

Years	Accomplishment Narrative	# Benefitting
2022	Project has started and is still underway. Estimated completion date is towards the end of 2023.	

PR03 - ST. LOUIS COUNTY Page: 111 of 160



Date: 12-Jul-2023 Time: 10:47

Page: 112

PGM Year: 2022

Project: 0014 - City of Eveleth - Infrastructure

IDIS Activity: 3622 - City of Eveleth - Infrastructure

Status: Completed 2/15/2023 4:27:01 PM

Location: 413 Pierce St Eveleth, MN 55734-1538

Objective: Create suitable living environments

Outcome: Sustainability

Matrix Code: Water/Sewer Improvements (03J) National Objective: LMA

Activity to prevent, prepare for, and respond to Coronavirus: No

Initial Funding Date: 10/05/2022

Description:

The project includes reconstruction of water main, sanitary sewer, and storm sewer between 700-1000 block on Douglas Avenue and 100-400 Block of Roosevelt Ave within the City of

CDBG funding will be concentrated to Douglas Avenue.

Financing

	Fund Type	Grant Year	Grant	Funded Amount	Drawn In Program Year	Drawn Thru Program Year
CDBG	EN	2022	B22UC270005	\$100,000.00	\$100,000.00	\$100,000.00
Total	Total			\$100,000.00	\$100,000.00	\$100,000.00

Proposed Accomplishments

People (General): 365

Total Population in Service Area: 365 Census Tract Percent Low / Mod: 49.32

Annual Accomplishments

Years	Accomplishment Narrative	# Benefitting
2022	The project included reconstruction of water main, sanitary sewer, and storm sewer between 700-1000 block on Douglas Avenue and 100-400 Block of Roosevelt Ave within the LMI Community area of the City of Eveleth. CDBG funding was concentrated to Douglas Avenue.	

PR03 - ST. LOUIS COUNTY Page: 112 of 160



Date: 12-Jul-2023 Time: 10:47

Page: 113

PGM Year: 2022

Project: 0015 - City of Floodwood - Infrastructure

IDIS Activity: 3623 - City of Floodwood - Infrastructure

Status: Open Objective: Create suitable living environments

Location: 111 8th Ave W Floodwood, MN 55736-4544 Outcome: Sustainability

Matrix Code: Water/Sewer Improvements (03J) National Objective: LMA

Activity to prevent, prepare for, and respond to Coronavirus: No

Initial Funding Date: 10/05/2022

Description:

Rehabilitation to the lift station that handles all of the city sanitary waste. The structure and two pumps are beyond repair and require replacement. Improvements will also reduce inflow and infiltration to the city treatment facility.

Financing

	Fund Type	Grant Year	Grant	Funded Amount	Drawn In Program Year	Drawn Thru Program Year
CDBG	EN	2022	B22UC270005	\$140,000.00	\$0.00	\$0.00
Total	Total			\$140,000.00	\$0.00	\$0.00

Proposed Accomplishments

People (General): 470

Total Population in Service Area: 785 Census Tract Percent Low / Mod: 54.14

Annual Accomplishments

No data returned for this view. This might be because the applied filter excludes all data.

PR03 - ST. LOUIS COUNTY Page: 113 of 160



Date: 12-Jul-2023 Time: 10:47

Page: 114

PGM Year: 2022

Project: 0016 - City of Hibbing - Infrastructure

IDIS Activity: 3624 - City of Hibbing - Infrastructure

Status: Completed 2/15/2023 4:29:46 PM

Location: 401 E 21st St Hibbing, MN 55746-1854

Objective: Create suitable living environments

Outcome: Sustainability

Matrix Code: Water/Sewer Improvements (03J) National Objective: LMA

Activity to prevent, prepare for, and respond to Coronavirus: No

Initial Funding Date: 10/05/2022

Description:

Phase 10 rehabilitation of sanitary sewer pipe by placing a structural liner in approximately 12,000 feet of piping in LMI areas in the city.

The project will reduce sanitary sewer failures, backups, and inflow and infiltration entering the wastewater treatment facility.

Locations: Homeacres and Rosemount Addition neighborhoods, which is from 1st Avenue to 5th Avenue East and 37th Street to Highway 169.

Financing

	Fund Type	Grant Year	Grant	Funded Amount	Drawn In Program Year	Drawn Thru Program Year
CDBG	EN	2022	B22UC270005	\$150,000.00	\$150,000.00	\$150,000.00
Total	Total			\$150,000.00	\$150,000.00	\$150,000.00

Proposed Accomplishments

People (General): 1,120

Total Population in Service Area: 1,120 Census Tract Percent Low / Mod: 62.50

Annual Accomplishments

Years	Accomplishment Narrative	# Benefitting
2022	Completed Phase 10 rehabilitation of sanitary sewer pipe by placing a structural liner in approximately 12,000 feet of piping in LMI areas in the city. The project reduced sanitary sewer failures, backups, and inflow and infiltration entering the wastewater treatment facility. LMI Locations: Homeacres and Rosemount Addition neighborhoods, which is from 1st Avenue to 5th Avenue East and 37th Street to Highway 169.	

PR03 - ST. LOUIS COUNTY Page: 114 of 160



Date: 12-Jul-2023 Time: 10:47

Page: 115

PGM Year: 2022

Project: 0017 - Hibbing Public Utilities Commission - Infrastructure

IDIS Activity: 3625 - Hibbing Public Utilities Commission - Infrastructure

Status: Completed 2/15/2023 4:31:37 PM

Location: 1902 6th Ave E Hibbing, MN 55746-2154 Outcome: Sustainability

Matrix Code: Water/Sewer Improvements (03J) National Objective: LMA

Create suitable living environments

Activity to prevent, prepare for, and respond to Coronavirus: No

Initial Funding Date: 10/05/2022

Description:

Project consists of reconstruction of approximately 1,900 feet of aged and deteriorating watermain and service lines within Park Addition - 3rd Ave East & 18th Street, Hibbing to improve water pressure, eliminate watermain break emergencies, and costly repairs.

Objective:

Financing

	Fund Type	Grant Year	Grant	Funded Amount	Drawn In Program Year	Drawn Thru Program Year
CDBG	EN	2022	B22UC270005	\$77,000.00	\$77,000.00	\$77,000.00
Total	Total			\$77,000.00	\$77,000.00	\$77,000.00

Proposed Accomplishments

People (General): 690

Total Population in Service Area: 690 Census Tract Percent Low / Mod: 57.25

Annual Accomplishments

Years	Accomplishment Narrative	# Benefitting
2022	Project consisted of reconstruction of approximately 1,900 feet of aged and deteriorating watermain and service lines within LMI areas of Park Addition - 3rd Ave East & 18th Street, Hibbing which improved water pressure, eliminate watermain break emergencies, and costly repairs.	

PR03 - ST. LOUIS COUNTY Page: 115 of 160



Date: 12-Jul-2023 Time: 10:47

Page: 116

PGM Year: 2022

Project: 0018 - City of Orr - Infrastructure

IDIS Activity: 3626 - City of Orr - Infrastructure

Status: Open

10557 King Rd Orr, MN 55771-8321

Objective: Create suitable living environments

Outcome: Sustainability

Matrix Code: Water/Sewer Improvements (03J) National Objective: LMA

Activity to prevent, prepare for, and respond to Coronavirus: No

Initial Funding Date: 10/05/2022

Description:

Location:

Project is the rehabilitation of the lift station and forcemain on King Road in Orr to improve service, reduce inflow and infiltration, and create a more stable flow to the wastewater treatment plant.

Financing

	Fund Type	Grant Year	Grant	Funded Amount	Drawn In Program Year	Drawn Thru Program Year
CDBG	EN	2022	B22UC270005	\$90,000.00	\$0.00	\$0.00
Total	Total			\$90,000.00	\$0.00	\$0.00

Proposed Accomplishments

People (General): 255

Total Population in Service Area: 1,755 Census Tract Percent Low / Mod: 53.56

Annual Accomplishments

No data returned for this view. This might be because the applied filter excludes all data.

PR03 - ST. LOUIS COUNTY Page: 116 of 160



Date: 12-Jul-2023 Time: 10:47

Page: 117

PGM Year: 2022

Project: 0019 - City of Virginia - Infrastructure

IDIS Activity: 3627 - City of Virginia - Infrastructure

Status: Open Objective:

Location: 327 1st St S SUITE 17 Virginia, MN 55792-2623 Outcome: Sustainability

Matrix Code: Water/Sewer Improvements (03J) National Objective: LMA

Create suitable living environments

Activity to prevent, prepare for, and respond to Coronavirus: No

Initial Funding Date: 10/05/2022

Description:

The project proposes rehabilitation of the City of Virginia lift stations that are out of date and in need of upgrading. The four (4) Lift Station Sites eligible for CDBG funding are:Hoover Road, Northwoods, Silver Lake, and Finn Town.

Financing

	Fund Type	Grant Year	Grant	Funded Amount	Drawn In Program Year	Drawn Thru Program Year
CDBG	EN	2022	B22UC270005	\$65,000.00	\$0.00	\$0.00
Total	Total			\$65,000.00	\$0.00	\$0.00

Proposed Accomplishments

People (General): 850

Total Population in Service Area: 850 Census Tract Percent Low / Mod: 72.94

Annual Accomplishments

No data returned for this view. This might be because the applied filter excludes all data.

PR03 - ST. LOUIS COUNTY Page: 117 of 160



Date: 12-Jul-2023 Time: 10:47

Page: 118

PGM Year: 2022

Project: 0020 - City of Winton - Infrastructure

IDIS Activity: 3628 - City of Winton - Infrastructure

Status: Open Objective: Create suitable living environments

Location: 102 Main St N po box 163 Winton, MN 55796-2206 Outcome: Sustainability

Matrix Code: Water/Sewer Improvements (03J) National Objective: LMA

Activity to prevent, prepare for, and respond to Coronavirus: No

Initial Funding Date: 10/05/2022

Description:

The Winton water supply system experienced freezing and loss of water to the entire city because of deficiencies in the vault structure beneath the elevated storage tank.

The vault structure contains recirculating pumps and heating equipment to prevent freezing.

Improvement will be made to the vault structure, pumps, and heating equipment to prevent future failure.

Financing

	Fund Type	Grant Year	Grant	Funded Amount	Drawn In Program Year	Drawn Thru Program Year
CDBG	EN	2022	B22UC270005	\$50,000.00	\$0.00	\$0.00
Total	Total			\$50,000.00	\$0.00	\$0.00

Proposed Accomplishments

People (General): 105

Total Population in Service Area: 105 Census Tract Percent Low / Mod: 61.90

Annual Accomplishments

No data returned for this view. This might be because the applied filter excludes all data.

PR03 - ST. LOUIS COUNTY Page: 118 of 160



Date: 12-Jul-2023 Time: 10:47

Page: 119

National Objective: LMC

PGM Year: 2022

Project: 0021 - Advocates for Family Peace - Children's Program

IDIS Activity: 3629 - Advocates for Family Peace - Children & Domestic Violence Prevention & Intervention

Status: Open Objective: Create suitable living environments

Location: 820 9th St N Ste 150 SUITE 150 Virginia, MN 55792-2347 Outcome: Availability/accessibility

Matrix Code: Services for victims of domestic

violence, dating violence, sexual

assault or stalking (05G)

Activity to prevent, prepare for, and respond to Coronavirus: No

Initial Funding Date: 10/05/2022

Description:

Provides direct and extended services to children witnessing domestic violence and their parents.

The program consists of services designed to increase victim safety, access to stable housing and help a child or adolescent with trauma he or she experienced.

Financing

	Fund Type	Grant Year	Grant	Funded Amount	Drawn In Program Year	Drawn Thru Program Year
CDBG	EN	2022	B22UC270005	\$18,000.00	\$6,715.66	\$6,715.66
Total	Total			\$18,000.00	\$6,715.66	\$6,715.66

Proposed Accomplishments

People (General): 150

Actual Accomplishments

Niverbou appleted.	Owner		Renter		Total		Person	
Number assisted:	Total	Hispanic	Total	Hispanic	Total	Hispanic	Total	Hispanic
White:	0	0	0	0	0	0	337	0
Black/African American:	0	0	0	0	0	0	10	0
Asian:	0	0	0	0	0	0	0	0
American Indian/Alaskan Native:	0	0	0	0	0	0	13	0
Native Hawaiian/Other Pacific Islander:	0	0	0	0	0	0	3	0
American Indian/Alaskan Native & White:	0	0	0	0	0	0	0	0
Asian White:	0	0	0	0	0	0	0	0
Black/African American & White:	0	0	0	0	0	0	0	0
American Indian/Alaskan Native & Black/African American:	0	0	0	0	0	0	0	0
Other multi-racial:	0	0	0	0	0	0	13	0
Asian/Pacific Islander:	0	0	0	0	0	0	0	0
Hispanic:	0	0	0	0	0	0	0	0

PR03 - ST. LOUIS COUNTY Page: 119 of 160



Date: 12-Jul-2023 Time: 10:47

Page: 120

Total:	0	0	0	0	0	0	376	0
Female-headed Households:	0		0		0			

Income Category:				
, , , , , , , , , , , , , , , , , , ,	Owner	Renter	Total	Person
Extremely Low	0	0	0	0
Low Mod	0	0	0	318
Moderate	0	0	0	58
Non Low Moderate	0	0	0	0
Total	0	0	0	376
Percent Low/Mod				100.0%

Annual Accomplishments

Years Accomplishment Narrative # Benefitting

2022 Provided direct and extended services to children witnessing domestic violence and their parents. The program consisted of services designed to increase victim safety, access to stable housing and help a child or adolescent with trauma he or she experienced.

PR03 - ST. LOUIS COUNTY Page: 120 of 160



Date: 12-Jul-2023 Time: 10:47

Page: 121

PGM Year: 2022

Project: 0022 - Arrowhead Economic Opportunity Agency - Homeless Shelter Operations

IDIS Activity: 3630 - Arrowhead Economic Opportunity Agency - Homeless Shelter Operations

Status: Open

Location: 210 3rd St N Virginia, MN 55792-2414

Objective: Create suitable living environments

Outcome: Availability/accessibility

Matrix Code: Operating Costs of Homeless/AIDS

Patients Programs (03T)

National Objective: LMC

Activity to prevent, prepare for, and respond to Coronavirus: No

Initial Funding Date: 10/05/2022

Description:

The only emergency shelter service for homeless population in rural St.

Louis County.

Funds will support shelter aide, crisis interventioncase management, and operations.

Essential component of the Continuum of Care.

Financing

	Fund Type	Grant Year	Grant	Funded Amount	Drawn In Program Year	Drawn Thru Program Year
CDBG	EN	2022	B22UC270005	\$43,000.00	\$10,970.33	\$10,970.33
Total	Total			\$43,000.00	\$10,970.33	\$10,970.33

Proposed Accomplishments

People (General): 125

Actual Accomplishments

Number assisted:	Owner		Rent	Renter		Total		Person	
Number assisted.	Total	Hispanic	Total	Hispanic	Total	Hispanic	Total	Hispanic	
White:	0	0	0	0	0	0	100	2	
Black/African American:	0	0	0	0	0	0	12	0	
Asian:	0	0	0	0	0	0	0	0	
American Indian/Alaskan Native:	0	0	0	0	0	0	20	0	
Native Hawaiian/Other Pacific Islander:	0	0	0	0	0	0	0	0	
American Indian/Alaskan Native & White:	0	0	0	0	0	0	14	0	
Asian White:	0	0	0	0	0	0	0	0	
Black/African American & White:	0	0	0	0	0	0	0	0	
American Indian/Alaskan Native & Black/African American:	0	0	0	0	0	0	10	0	
Other multi-racial:	0	0	0	0	0	0	0	0	
Asian/Pacific Islander:	0	0	0	0	0	0	0	0	

PR03 - ST. LOUIS COUNTY Page: 121 of 160



Date: 12-Jul-2023 Time: 10:47

Page: 122

Hispanic:	0	0	0	0	0	0	0	0
Total:	0	0	0	0	0	0	156	2
Female-headed Households:	0		0		0			

Income Category:

moomo catogory.	Owner	Renter	Total	Person
Extremely Low	0	0	0	0
Low Mod	0	0	0	153
Moderate	0	0	0	3
Non Low Moderate	0	0	0	0
Total	0	0	0	156
Percent Low/Mod				100.0%

Annual Accomplishments

Years Accomplishment Narrative # Benefitting

2022 Funds supported shelter aide, crisis intervention/case management, and operations.

PR03 - ST. LOUIS COUNTY Page: 122 of 160



Date: 12-Jul-2023 Time: 10:47

Page: 123

PGM Year: 2022

Project: 0023 - Arrowhead Economic Opportunity Agency - Homeless Youth Services

IDIS Activity: 3631 - Arrowhead Economic Opportunity Agency - Homeless Youth Services

Status: Open Objective: Create suitable living environments

Location: 302 12th St S Virginia, MN 55792-2952 Outcome: Availability/accessibility

Matrix Code: Youth Services (05D) National Objective: LMC

Activity to prevent, prepare for, and respond to Coronavirus: No

Initial Funding Date: 10/05/2022

Description:

Case management services to youth participating in the Virginia Youth Foyer housing project.

Supportive services provided include comprehensive employment services, continuing education, access to mental and physical health care, social and recreational activities and independent living skills.

Financing

	Fund Type	Grant Year	Grant	Funded Amount	Drawn In Program Year	Drawn Thru Program Year
CDBG	EN	2022	B22UC270005	\$23,000.00	\$15,359.46	\$15,359.46
Total	Total			\$23,000.00	\$15,359.46	\$15,359.46

Proposed Accomplishments

People (General): 50

Actual Accomplishments

Number assisted:	Owner		Renter		Total		Person	
Number assisted.	Total	Hispanic	Total	Hispanic	Total	Hispanic	Total	Hispanic
White:	0	0	0	0	0	0	148	1
Black/African American:	0	0	0	0	0	0	5	0
Asian:	0	0	0	0	0	0	0	0
American Indian/Alaskan Native:	0	0	0	0	0	0	1	0
Native Hawaiian/Other Pacific Islander:	0	0	0	0	0	0	0	0
American Indian/Alaskan Native & White:	0	0	0	0	0	0	5	0
Asian White:	0	0	0	0	0	0	2	0
Black/African American & White:	0	0	0	0	0	0	2	0
American Indian/Alaskan Native & Black/African American:	0	0	0	0	0	0	0	0
Other multi-racial:	0	0	0	0	0	0	16	0
Asian/Pacific Islander:	0	0	0	0	0	0	0	0
Hispanic:	0	0	0	0	0	0	0	0

PR03 - ST. LOUIS COUNTY Page: 123 of 160



Date: 12-Jul-2023

Time: 10:47 Page: 124

Total:	0	0	0	0	0	0	179	1
	_		_		_			

Female-headed Households: 0 0

Income Category:

0 ,	Owner	Renter	Total	Person
Extremely Low	0	0	0	0
Low Mod	0	0	0	127
Moderate	0	0	0	52
Non Low Moderate	0	0	0	0
Total	0	0	0	179
Percent Low/Mod				100.0%

Annual Accomplishments

Years Accomplishment Narrative # Benefitting

Case management services to youth participating in the Virginia Youth Foyer housing project. Supportive services provided included comprehensive employment services, continuing education, access to mental and physical health care, social and recreational activities and independent living skills.

PR03 - ST. LOUIS COUNTY Page: 124 of 160



Date: 12-Jul-2023 Time: 10:47

Page: 125

PGM Year: 2022

Project: 0024 - Legal Aid Service of NE Minnesota - Housing Counseling, Information & Litigation Project

IDIS Activity: 3632 - Legal Aid Service of NE Minnesota - Housing Counseling, Information & Litigation Project

Status: Open Objective: Create suitable living environments

Location: 820 9th St N Ste 200 SUITE 200 Virginia, MN 55792-2300 Outcome: Availability/accessibility

Matrix Code: Legal Services (05C) National Objective: LMC

Activity to prevent, prepare for, and respond to Coronavirus: No

Initial Funding Date: 10/05/2022

Description:

Funds will support staff in providing homelessness prevention and essential legal services to those at risk of homelessness and very low income clients.

Essential component of the Continuum of Care.

Financing

	Fund Type	Grant Year	Grant	Funded Amount	Drawn In Program Year	Drawn Thru Program Year
CDBG	EN	2022	B22UC270005	\$33,000.00	\$30,801.43	\$30,801.43
Total	Total			\$33,000.00	\$30,801.43	\$30,801.43

Proposed Accomplishments

People (General): 250

Actual Accomplishments

Niverbou appleted.	Owner		Renter		Total		Person	
Number assisted:	Total	Hispanic	Total	Hispanic	Total	Hispanic	Total	Hispanic
White:	0	0	0	0	0	0	197	1
Black/African American:	0	0	0	0	0	0	14	0
Asian:	0	0	0	0	0	0	2	0
American Indian/Alaskan Native:	0	0	0	0	0	0	29	0
Native Hawaiian/Other Pacific Islander:	0	0	0	0	0	0	0	0
American Indian/Alaskan Native & White:	0	0	0	0	0	0	0	0
Asian White:	0	0	0	0	0	0	0	0
Black/African American & White:	0	0	0	0	0	0	0	0
American Indian/Alaskan Native & Black/African American:	0	0	0	0	0	0	0	0
Other multi-racial:	0	0	0	0	0	0	7	0
Asian/Pacific Islander:	0	0	0	0	0	0	0	0
Hispanic:	0	0	0	0	0	0	0	0

PR03 - ST. LOUIS COUNTY Page: 125 of 160



Date: 12-Jul-2023 Time: 10:47

Page: 126

Total:	0	0	0	0	0	0	249	1
Female-headed Households:	0		0		0			

Income Category:	Owner	Renter	Total	Person
Extremely Low	0	0	0	0
Low Mod	0	0	0	85
Moderate	0	0	0	68
Non Low Moderate	0	0	0	96
Total	0	0	0	249
Percent Low/Mod				61.4%

Annual Accomplishments

Years Accomplishment Narrative # Benefitting

Funds supported staff in providing homelessness prevention and essential legal services to those at risk of homelessness and very low-income clients. Essential component of the Continuum of Care. With the number of households experiencing homelessness continuing to rise and the number of available units continues to decrease, this made it essential to assist households in maintaining their housing and aiding in securing housing for those without.

PR03 - ST. LOUIS COUNTY Page: 126 of 160



Date: 12-Jul-2023 Time: 10:47

Page: 127

PGM Year: 2022

Project: 0025 - Project Care Free Clinic - Clinic Operations

IDIS Activity: 3633 - Project Care Free Clinic - Clinic Operations

Status: Completed 2/14/2023 5:15:19 PM

Location: 3112 6th Ave E Hibbing, MN 55746-2697

Objective: Create suitable living environments

Outcome: Availability/accessibility

Matrix Code: Health Services (05M) National Objective: LMC

Activity to prevent, prepare for, and respond to Coronavirus: No

Initial Funding Date: 10/05/2022

Description:

Funding assistance for the administrator and site coordinator salaries.

The program provides healthcare access and outreach to people who are uninsured or under insured while networking with other community-based organizations to facilitate continued treatment, screenings, and education.

Offices are located in Hibbing and Virginia.

Financing

	Fund Type	Grant Year	Grant	Funded Amount	Drawn In Program Year	Drawn Thru Program Year
CDBG	EN	2022	B22UC270005	\$15,000.00	\$15,000.00	\$15,000.00
Total	Total			\$15,000.00	\$15,000.00	\$15,000.00

Proposed Accomplishments

People (General): 1,800

Actual Accomplishments

Ni waka wa a sista di	Owner		Renter		Total		Person	
Number assisted:	Total	Hispanic	Total	Hispanic	Total	Hispanic	Total	Hispanic
White:	0	0	0	0	0	0	223	0
Black/African American:	0	0	0	0	0	0	19	0
Asian:	0	0	0	0	0	0	1	0
American Indian/Alaskan Native:	0	0	0	0	0	0	1	0
Native Hawaiian/Other Pacific Islander:	0	0	0	0	0	0	0	0
American Indian/Alaskan Native & White:	0	0	0	0	0	0	0	0
Asian White:	0	0	0	0	0	0	0	0
Black/African American & White:	0	0	0	0	0	0	0	0
American Indian/Alaskan Native & Black/African American:	0	0	0	0	0	0	0	0
Other multi-racial:	0	0	0	0	0	0	9	0
Asian/Pacific Islander:	0	0	0	0	0	0	0	0

PR03 - ST. LOUIS COUNTY Page: 127 of 160



Time: 10:47

Page: 128

Date: 12-Jul-2023

AN DEAE

Hispanic:	0	0	0	0	0	0	0	0
Total:	0	0	0	0	0	0	253	0
Female-headed Households:	0		0		0			

Income Category:

	Owner	Renter	Total	Person
Extremely Low	0	0	0	0
Low Mod	0	0	0	227
Moderate	0	0	0	26
Non Low Moderate	0	0	0	0
Total	0	0	0	253
Percent Low/Mod				100.0%

Annual Accomplishments

2022

Years Accomplishment Narrative # Benefitting

Assisted the administrator and site coordinator salaries. The program provides healthcare access and outreach to people who are uninsured or under insured while networking with other community-based organizations to facilitate continued treatment, screenings, and education. Offices are located in Hibbing and Virginia.

PR03 - ST. LOUIS COUNTY Page: 128 of 160



Date: 12-Jul-2023 Time: 10:47

Page: 129

PGM Year: 2022

Project: 0026 - Quad City Food Shelf - AEOA - Food Shelf Operations

IDIS Activity: 3634 - Quad City Food Shelf - AEOA - Food Shelf Operations

Status: Completed 6/26/2023 11:09:10 AM

Location: 8367 Enterprise Dr NE Virginia, MN 55792-4001

Objective: Create suitable living environments

Outcome: Availability/accessibility

Matrix Code: Food Banks (05W) National Objective: LMC

Activity to prevent, prepare for, and respond to Coronavirus: No

Initial Funding Date: 10/05/2022

Description:

Assistance with salary for a part-time coordinatormanager for the food shelf program. QCFS is the largest food shelf in the area and is operated primarily with volunteers.

It serves the communities of Virginia, Eveleth, Gilbert, and Mountain Iron.

Essential component of the Continuum of Care.

Financing

	Fund Type	Grant Year	Grant	Funded Amount	Drawn In Program Year	Drawn Thru Program Year	
CDBG	EN	2022	B22UC270005	\$13,000.00	\$12,580.00	\$12,580.00	
Total	Total			\$13,000.00	\$12,580.00	\$12,580.00	

Proposed Accomplishments

People (General): 6,600

Actual Accomplishments

Number assisted:	C)wner	Rent	Renter		Total		Person	
Number assisted.	Total	Hispanic	Total	Hispanic	Total	Hispanic	Total	Hispanic	
White:	0	0	0	0	0	0	7,107	0	
Black/African American:	0	0	0	0	0	0	71	0	
Asian:	0	0	0	0	0	0	3	0	
American Indian/Alaskan Native:	0	0	0	0	0	0	422	0	
Native Hawaiian/Other Pacific Islander:	0	0	0	0	0	0	1	0	
American Indian/Alaskan Native & White:	0	0	0	0	0	0	8	0	
Asian White:	0	0	0	0	0	0	1	0	
Black/African American & White:	0	0	0	0	0	0	5	0	
American Indian/Alaskan Native & Black/African American:	0	0	0	0	0	0	0	0	
Other multi-racial:	0	0	0	0	0	0	10	0	
Asian/Pacific Islander:	0	0	0	0	0	0	0	0	

PR03 - ST. LOUIS COUNTY Page: 129 of 160



Date: 12-Jul-2023 Time: 10:47

Page: 130

Hispanic: 0 0 0 0 0 0 Total: 0 0 0 0 0 0 7,628 0 0 0 0 Female-headed Households:

Income Category:

moomo catogory.	Owner	Renter	Total	Person
Extremely Low	0	0	0	0
Low Mod	0	0	0	0
Moderate	0	0	0	7,628
Non Low Moderate	0	0	0	0
Total	0	0	0	7,628
Percent Low/Mod				100.0%

Annual Accomplishments

Years **Accomplishment Narrative** # Benefitting

2022 Assisted with salary for a part-time coordinator/manager for the food shelf program. QCFS is the largest food shelf in the area and is operated primarily with volunteers. It serves the communities of Virginia, Eveleth, Gilbert, and Mountain Iron.

PR03 - ST. LOUIS COUNTY Page: 130 of 160



Date: 12-Jul-2023 Time: 10:47

Page: 131

PGM Year: 2022

Project: 0027 - Range Transitional Housing - Transitional & Permanent Housing Program

IDIS Activity: 3635 - Range Transitional Housing - Transitional & Permanent Housing Program

Status: Open

000 Fil O(N) \/" : : NN) FF700 040F

220 5th St N Virginia, MN 55792-2425

Objective: Create suitable living environments

Outcome: Availability/accessibility

Matrix Code: Operating Costs of Homeless/AIDS

Patients Programs (03T)

National Objective: LMC

Activity to prevent, prepare for, and respond to Coronavirus: No

Initial Funding Date: 10/05/2022

Description:

Location:

RTH provides the only full term transitional housing program for homeless families in rural St.

Louis County.

Funds will support case management and operations.

Essential component of the Continuum of Care.

Financing

	Fund Type	Grant Year	Grant	Funded Amount	Drawn In Program Year	Drawn Thru Program Year
CDBG	EN	2022	B22UC270005	\$40,000.00	\$33,646.71	\$33,646.71
Total	Total			\$40,000.00	\$33,646.71	\$33,646.71

Proposed Accomplishments

People (General): 70

Actual Accomplishments

Alternation and to the	C)wner	Rent	Renter		Total		Person	
Number assisted:	Total	Hispanic	Total	Hispanic	Total	Hispanic	Total	Hispanic	
White:	0	0	0	0	0	0	268	0	
Black/African American:	0	0	0	0	0	0	40	0	
Asian:	0	0	0	0	0	0	3	0	
American Indian/Alaskan Native:	0	0	0	0	0	0	54	0	
Native Hawaiian/Other Pacific Islander:	0	0	0	0	0	0	0	0	
American Indian/Alaskan Native & White:	0	0	0	0	0	0	0	0	
Asian White:	0	0	0	0	0	0	0	0	
Black/African American & White:	0	0	0	0	0	0	0	0	
American Indian/Alaskan Native & Black/African American:	0	0	0	0	0	0	0	0	
Other multi-racial:	0	0	0	0	0	0	0	0	
Asian/Pacific Islander:	0	0	0	0	0	0	0	0	

PR03 - ST. LOUIS COUNTY Page: 131 of 160



Date: 12-Jul-2023 Time: 10:47

Page: 132

Hispanic: 0 0 0 0 0 0 Total: 0 0 0 0 0 0 365 0 0 0 0 Female-headed Households:

Income Category:

come category.	Owner	Renter	Total	Person
Extremely Low	0	0	0	0
Low Mod	0	0	0	355
Moderate	0	0	0	10
Non Low Moderate	0	0	0	0
Total	0	0	0	365
Percent Low/Mod				100.0%

Annual Accomplishments

Years Accomplishment Narrative # Benefitting

2022 RTH provided the only full term transitional and permanent supporting housing program for homeless families in rural St. Louis County. Funds supported case management and operations.

PR03 - ST. LOUIS COUNTY Page: 132 of 160



Date: 12-Jul-2023 Time: 10:47

Page: 133

PGM Year: 2022

Project: 0028 - The Salvation Army - Hibbing - Melting Pot Meals Program

IDIS Activity: 3636 - The Salvation Army - Hibbing - Melting Pot Meals Program

Status: Completed 2/16/2023 9:39:19 AM

107 W Howard St Hibbing, MN 55746-1535

Objective: Create suitable living environments

Outcome: Availability/accessibility

Matrix Code: Food Banks (05W) National Objective: LMC

Activity to prevent, prepare for, and respond to Coronavirus: No

Initial Funding Date: 10/05/2022

Description:

Location:

Provides one meal per day to homeless and low income individuals and families in the Hibbing area.

Funds support a full-time coordinator to train volunteers and oversee daily operation.

Essential component of the Continuum of Care.

Financing

	Fund Type	Grant Year	Grant	Funded Amount	Drawn In Program Year	Drawn Thru Program Year	
CDBG	EN	2022	B22UC270005	\$17,000.00	\$17,000.00	\$17,000.00	
Total	Total			\$17,000.00	\$17,000.00	\$17,000.00	

Proposed Accomplishments

People (General): 7,500

Actual Accomplishments

Number assisted:	C)wner	Renter		Total		Person	
Number assisted.	Total	Hispanic	Total	Hispanic	Total	Hispanic	Total	Hispanic
White:	0	0	0	0	0	0	1,386	0
Black/African American:	0	0	0	0	0	0	15	0
Asian:	0	0	0	0	0	0	28	0
American Indian/Alaskan Native:	0	0	0	0	0	0	3	0
Native Hawaiian/Other Pacific Islander:	0	0	0	0	0	0	7	0
American Indian/Alaskan Native & White:	0	0	0	0	0	0	71	0
Asian White:	0	0	0	0	0	0	3	0
Black/African American & White:	0	0	0	0	0	0	1	0
American Indian/Alaskan Native & Black/African American:	0	0	0	0	0	0	1	0
Other multi-racial:	0	0	0	0	0	0	3	0
Asian/Pacific Islander:	0	0	0	0	0	0	0	0
Hispanic:	0	0	0	0	0	0	0	0

PR03 - ST. LOUIS COUNTY Page: 133 of 160



Income Cotomou

U.S. Department of Housing and Urban Development
Office of Community Planning and Development
Integrated Disbursement and Information System
CDBG Activity Summary Report (GPR) for Program Year 2022
ST. LOUIS COUNTY

Date: 12-Jul-2023 Time: 10:47

Page: 134

Total:	0	0	0	0	0	0	1,518	0
Female-headed Households:	0		0		0			

income Category:				
moome dategory.	Owner	Renter	Total	Person
Extremely Low	0	0	0	0
Low Mod	0	0	0	1,518
Moderate	0	0	0	0
Non Low Moderate	0	0	0	0
Total	0	0	0	1,518
Percent Low/Mod				100.0%

Annual Accomplishments

Years Accomplishment Narrative # Benefitting

2022 Provided one meal per day to homeless and low income individuals and families in the Hibbing area. Funds supported a full-time coordinator to train volunteers and oversee daily operation. Essential component of the Continuum of Care.

PR03 - ST. LOUIS COUNTY Page: 134 of 160



Date: 12-Jul-2023

Time: 10:47 Page: 135

PGM Year: 2022

Project: 0029 - The Salvation Army - Virginia - Virginia Supper Club

IDIS Activity: 3637 - The Salvation Army - Virginia - Virginia Supper Club

Status: Completed 6/15/2023 3:15:28 PM

Location: 507 S 12th Ave W Virginia, MN 55792-3078

Objective: Create suitable living environments

Outcome: Availability/accessibility

Matrix Code: Food Banks (05W) National Objective: LMC

Activity to prevent, prepare for, and respond to Coronavirus: No

Initial Funding Date: 10/05/2022

Description:

Serves one meal per day to homeless and low income individuals and families in the Virginia area.

Funds support a coordinator to train volunteers and oversee daily operations.

Essential component of the Continuum of Care.

Financing

	Fund Type	Grant Year	Grant	Funded Amount	Drawn In Program Year	Drawn Thru Program Year	
CDBG	EN	2022	B22UC270005	\$17,000.00	\$6,976.89	\$6,976.89	
Total	Total			\$17,000.00	\$6,976.89	\$6,976.89	

Proposed Accomplishments

People (General): 12,000

Actual Accomplishments

Alumbayasaistad	C	Owner	Renter		Total		Person	
Number assisted:	Total	Hispanic	Total	Hispanic	Total	Hispanic	Total	Hispanic
White:	0	0	0	0	0	0	23,744	0
Black/African American:	0	0	0	0	0	0	545	0
Asian:	0	0	0	0	0	0	481	0
American Indian/Alaskan Native:	0	0	0	0	0	0	491	0
Native Hawaiian/Other Pacific Islander:	0	0	0	0	0	0	13	0
American Indian/Alaskan Native & White:	0	0	0	0	0	0	11	0
Asian White:	0	0	0	0	0	0	3	0
Black/African American & White:	0	0	0	0	0	0	3	0
American Indian/Alaskan Native & Black/African American:	0	0	0	0	0	0	0	0
Other multi-racial:	0	0	0	0	0	0	1	0
Asian/Pacific Islander:	0	0	0	0	0	0	0	0
Hispanic:	0	0	0	0	0	0	0	0

PR03 - ST. LOUIS COUNTY Page: 135 of 160



Date: 12-Jul-2023 Time: 10:47

Page: 136

Total: 0 0 0 0 0 0 0 25,292 0

Female-headed Households: 0 0 0

Income Category:

moomo catogory.	Owner	Renter	Total	Person
Extremely Low	0	0	0	0
Low Mod	0	0	0	25,292
Moderate	0	0	0	0
Non Low Moderate	0	0	0	0
Total	0	0	0	25,292
Percent Low/Mod				100.0%

Annual Accomplishments

Years Accomplishment Narrative # Benefitting

Served one meal per day to homeless and low income individuals and families in the Virginia area. Funds supported a coordinator to train volunteers and oversee daily operations.

PR03 - ST. LOUIS COUNTY Page: 136 of 160



Date: 12-Jul-2023 Time: 10:47

Page: 137

PGM Year: 2022

Project: 0030 - Sexual Assault Program of Northern St Louis County - Youth Outreach Services

IDIS Activity: 3638 - Sexual Assault Program of Northern St Louis County - Youth Outreach Services

Status: Completed 6/15/2023 3:21:03 PM

Outcome:

Availability/accessibility Location: 327 1st St S SUITE 17 Virginia, MN 55792-2623

> Matrix Code: Abused and Neglected Children (05N) National Objective: LMC

Create suitable living environments

Activity to prevent, prepare for, and respond to Coronavirus: No

Initial Funding Date: 10/05/2022

Description:

The program is dedicated to the elimination of child abuse and sexual assault, while providing comprehensive support to victims and their families, through prevention, education and early intervention.

Objective:

Financing

	Fund Type	Grant Year	Grant	Funded Amount	Drawn In Program Year	Drawn Thru Program Year
CDBG	EN	2022	B22UC270005	\$23,000.00	\$17,942.91	\$17,942.91
Total	Total			\$23,000.00	\$17,942.91	\$17,942.91

Proposed Accomplishments

People (General): 225

Actual Accomplishments

Number assisted	Owner		Renter		Total		Person	
Number assisted:	Total	Hispanic	Total	Hispanic	Total	Hispanic	Total	Hispanic
White:	0	0	0	0	0	0	292	0
Black/African American:	0	0	0	0	0	0	11	0
Asian:	0	0	0	0	0	0	1	0
American Indian/Alaskan Native:	0	0	0	0	0	0	3	0
Native Hawaiian/Other Pacific Islander:	0	0	0	0	0	0	0	0
American Indian/Alaskan Native & White:	0	0	0	0	0	0	0	0
Asian White:	0	0	0	0	0	0	0	0
Black/African American & White:	0	0	0	0	0	0	0	0
American Indian/Alaskan Native & Black/African American:	0	0	0	0	0	0	0	0
Other multi-racial:	0	0	0	0	0	0	23	0
Asian/Pacific Islander:	0	0	0	0	0	0	0	0
Hispanic:	0	0	0	0	0	0	0	0

Page: 137 of 160 PR03 - ST. LOUIS COUNTY



Date: 12-Jul-2023 Time: 10:47

Page: 138

Total:	0	0	0	0	0	0	330	0
Female-headed Households:	0		0		0			

Income Category

income dategory.	Owner	Renter	Total	Person
Extremely Low	0	0	0	0
Low Mod	0	0	0	330
Moderate	0	0	0	0
Non Low Moderate	0	0	0	0
Total	0	0	0	330
Percent Low/Mod				100.0%

Annual Accomplishments

Years Accomplishment Narrative # Benefitting

2022 Provided comprehensive support to youth victims and their families, through prevention, education and early intervention.

PR03 - ST. LOUIS COUNTY Page: 138 of 160



Date: 12-Jul-2023 Time: 10:47

Page: 139

PGM Year: 2022

Project: 0031 - United Way of Northeastern MN - Buddy Backpacks Program

IDIS Activity: 3639 - United Way of Northeastern MN - Buddy Backpacks Program

Status: Completed 3/9/2023 9:39:54 AM

Location: 608 East Dr Chisholm, MN 55719-2080

Objective: Create suitable living environments

Outcome: Availability/accessibility

Matrix Code: Child Care Services (05L) National Objective: LMC

Activity to prevent, prepare for, and respond to Coronavirus: No

Initial Funding Date: 10/05/2022

Description:

The Buddy Backpacks program provides a meal kit each Friday filled with nutritious, nonperishable, child-friendly fooditems to food-insecure children who would otherwise suffer from hunger over the weekends.

In addition to COVID-19 impacts, the program has experienced increased demand for services, reduced donations, and rising costs for food.

Financing

	Fund Type	Grant Year	Grant	Funded Amount	Drawn In Program Year	Drawn Thru Program Year
CDBG	EN	2022	B22UC270005	\$18,000.00	\$18,000.00	\$18,000.00
Total	Total			\$18,000.00	\$18,000.00	\$18,000.00

Proposed Accomplishments

People (General): 1,200

Actual Accomplishments

Number assisted:	Owner		Renter		Total		Person	
Number assisted.	Total	Hispanic	Total	Hispanic	Total	Hispanic	Total	Hispanic
White:	0	0	0	0	0	0	100	0
Black/African American:	0	0	0	0	0	0	0	0
Asian:	0	0	0	0	0	0	0	0
American Indian/Alaskan Native:	0	0	0	0	0	0	0	0
Native Hawaiian/Other Pacific Islander:	0	0	0	0	0	0	0	0
American Indian/Alaskan Native & White:	0	0	0	0	0	0	0	0
Asian White:	0	0	0	0	0	0	0	0
Black/African American & White:	0	0	0	0	0	0	0	0
American Indian/Alaskan Native & Black/African American:	0	0	0	0	0	0	0	0
Other multi-racial:	0	0	0	0	0	0	0	0
Asian/Pacific Islander:	0	0	0	0	0	0	0	0
Hispanic:	0	0	0	0	0	0	0	0

PR03 - ST. LOUIS COUNTY Page: 139 of 160



Date: 12-Jul-2023 Time: 10:47

Page: 140

Total:	0	0	0	0	0	0	100	0
Female-headed Households:	0		0		0			

Income Category:	Owner	Renter	Total	Person
Extremely Low	0	0	0	0
Low Mod	0	0	0	90
Moderate	0	0	0	10
Non Low Moderate	0	0	0	0
Total	0	0	0	100
Percent Low/Mod				100.0%

Annual Accomplishments

Years Accomplishment Narrative # Benefitting

The Buddy Backpacks program provided a meal kit each Friday filled with nutritious, nonperishable, child-friendly food items to food-insecure children who would otherwise suffer from hunger over the weekends. In addition to COVID-19 impacts, the program has experienced increased demand for services, reduced donations, and rising costs for food.

PR03 - ST. LOUIS COUNTY Page: 140 of 160



Date: 12-Jul-2023 Time: 10:47

Page: 141

PGM Year: 2022

Project: 0032 - St Louis County - General Administration

IDIS Activity: 3640 - St Louis County - General Administration - 2022

Status: Open Objective: Location: Outcome:

Matrix Code: General Program Administration (21A) National Objective:

Activity to prevent, prepare for, and respond to Coronavirus: No

Initial Funding Date: 10/05/2022

Description:

Provide for general administration of the CDBG program.

Financing

	Fund Type	Grant Year	Grant	Funded Amount	Drawn In Program Year	Drawn Thru Program Year
CDBG	EN	2021	B21UC270005	\$35,160.00	\$35,160.00	\$35,160.00
CDBG	EIN	2022	B22UC270005	\$356,049.00	\$41,904.70	\$41,904.70
Total	Total			\$391,209.00	\$77,064.70	\$77,064.70

Proposed Accomplishments

Actual Accomplishments

Number assisted:		Owner		Renter		Total		Person
Number assisted.	Total	Hispanic	Total	Hispanic	Total	Hispanic	Total	Hispanic
White:					0	0		
Black/African American:					0	0		
Asian:					0	0		
American Indian/Alaskan Native:					0	0		
Native Hawaiian/Other Pacific Islander:					0	0		
American Indian/Alaskan Native & White:					0	0		
Asian White:					0	0		
Black/African American & White:					0	0		
American Indian/Alaskan Native & Black/African American:					0	0		
Other multi-racial:					0	0		
Asian/Pacific Islander:					0	0		
Hispanic:					0	0		
Total:	0	0	0	0	0	0	0	0

PR03 - ST. LOUIS COUNTY Page: 141 of 160



Date: 12-Jul-2023 Time: 10:47

Page: 142

0

Female-headed Households:

Income Category:	Owner	Renter	Total	Person
Extremely Low			0	
Low Mod			0	
Moderate			0	
Non Low Moderate			0	
Total	0	0	0	0
Percent Low/Mod				

Annual Accomplishments

No data returned for this view. This might be because the applied filter excludes all data.

PR03 - ST. LOUIS COUNTY Page: 142 of 160



Date: 12-Jul-2023 Time: 10:47

Page: 143

PGM Year: 2020

Project: 0105 - CV3 - Access North Center for Independent Living of NE Minnesota

IDIS Activity: 3681 - CV3 - ACCESS NORTH CENTER RAMP PROJECT

Status: Completed 6/7/2023 1:38:12 PM

Location: 1309 E 40th St Hibbing, MN 55746-3609

Objective: Provide decent affordable housing

Outcome: Availability/accessibility

Matrix Code: Rehab; Single-Unit Residential (14A) National Objective: LMH

Activity to prevent, prepare for, and respond to Coronavirus: Yes

Initial Funding Date: 10/04/2022

Description:

Access North constructs and installs ramp modules throughout St.

Louis County for persons with a physical disability or mobility impairment.

Before COVID-19, the majority of these activities were provided by volunteer work crews from the Sentence to Service Program (STS) and the MN Dept.

of Corrections.

COVID-19 has caused discontinuation of the STS Program and loss of these volunteers.

Access North will use CDBG-CV funding to hire additional staff or contractors to construct and install ramps.

Financing

	Fund Type	Grant Year	Grant	Funded Amount	Drawn In Program Year	Drawn Thru Program Year
CDBG	EN	2020	B20UW270005	\$25,000.00	\$25,000.00	\$25,000.00
Total	Total			\$25.000.00	\$25,000,00	\$25.000.00

Proposed Accomplishments

Housing Units: 25

Actual Accomplishments

Number assistant	Owner		Renter		Total		Person	
Number assisted:	Total	Hispanic	Total	Hispanic	Total	Hispanic	Total	Hispanic
White:	39	0	0	0	39	0	0	0
Black/African American:	0	0	0	0	0	0	0	0
Asian:	0	0	0	0	0	0	0	0
American Indian/Alaskan Native:	0	0	0	0	0	0	0	0
Native Hawaiian/Other Pacific Islander:	0	0	0	0	0	0	0	0
American Indian/Alaskan Native & White:	0	0	0	0	0	0	0	0
Asian White:	0	0	0	0	0	0	0	0
Black/African American & White:	0	0	0	0	0	0	0	0
American Indian/Alaskan Native & Black/African American:	0	0	0	0	0	0	0	0
Other multi-racial:	2	0	0	0	2	0	0	0

PR03 - ST. LOUIS COUNTY Page: 143 of 160



ST. LOUIS COUNTY

Date: 12-Jul-2023 Time: 10:47

Page: 144

Asian/Pacific Islander:	0	0	0	0	0	0	0	0
Hispanic:	0	0	0	0	0	0	0	0
Total:	41	0	0	0	41	0	0	0
Fomale headed Households:	2		0		2			

Income Category:

Female-headed Households:

moomo catogory.	Owner	Renter	Total	Person
Extremely Low	0	0	0	0
Low Mod	39	0	39	0
Moderate	2	0	2	0
Non Low Moderate	0	0	0	0
Total	41	0	41	0
Percent Low/Mod	100.0%		100.0%	

Annual Accomplishments

Benefitting Years **Accomplishment Narrative**

2022 Access North constructs and installs ramp modules throughout St. Louis County for persons with a physical disability or mobility impairment. Before COVID-19, the majority of these activities were provided by volunteer work crews from the Sentence to Service Program (STS) and the MN Dept. of Corrections. COVID-19 has caused discontinuation of the STS Program and loss of these volunteers. Access North used \$25,000 of CDBG-CV funding to hire additional staff or contractors to construct and install ramps. With the funds, they were able to provide ramps for 41 households. Of those households, 2 were moderate income, 6 were low income, and 34 were presumed to be low income due to their status as elderly and/or disabled households. Of 41 households served, 39 were white, and 2 were other/multi-racial. Two of the households were female-headed households.

Page: 144 of 160 PR03 - ST. LOUIS COUNTY



Date: 12-Jul-2023 Time: 10:47

Page: 145

PGM Year: 2020

Project: 0106 - CV3 - City of Aurora - Community-Senior Center Improvements

IDIS Activity: 3682 - CV3 - City of Aurora - Community-Senior Center Improvements

Status: Open Objective: Create suitable living environments

Location: 15 W 1st Ave N Aurora, MN 55705-1356 Outcome: Sustainability

Matrix Code: Neighborhood Facilities (03E) National Objective: LMA

Activity to prevent, prepare for, and respond to Coronavirus: Yes

Initial Funding Date: 10/05/2022

Description:

The Community-Senior Center is used as a COVID-19 vaccination and testing center.

It has seen considerable use during the pandemic and is in need of improvements including flooring, HVAC, windows, and interior wall rehabilitation to maintain its health and safety for public use.

Financing

	Fund Type	Grant Year	Grant	Funded Amount	Drawn In Program Year	Drawn Thru Program Year
CDBG	EN	2020	B20UW270005	\$45,134.00	\$36,706.25	\$36,706.25
Total	Total			\$45,134.00	\$36,706.25	\$36,706.25

Proposed Accomplishments

Public Facilities: 1

Total Population in Service Area: 1,665 Census Tract Percent Low / Mod: 53.15

Annual Accomplishments

Years	Accomplishment Narrative	# Benefitting
2022	The Community-Senior Center is used as a COVID-19 vaccination and testing center. It has seen considerable use during the pandemic and is in need of improvements including flooring, HVAC, windows, and interior wall rehabilitation to maintain its health and safety for public use. Due to supply chain issues and contractor delays project started in Feb 2023. Project will be completed in the summer of 2023.	
2023	The City of Aurora's Community Senior Center project finished in the summer 2023. The Community Center is a site for Covid 19 and emergency response testing and vaccinations site as well as a shelter for the East Range Community. Buckling and chipped flooring was replaced to remove structural tripping hazards and prevent safety-related closure of the site. HVAC system was upgraded to ensure good air quality, improve energy efficiency, and ensure the cooling and warming operations of the whole HVAC system are appropriate to aid in preventing harmful health concerns during the emergency responses. The repairs were needed to keep the building a viable emergency response site.	

PR03 - ST. LOUIS COUNTY Page: 145 of 160



Date: 12-Jul-2023 Time: 10:47

Page: 146

PGM Year: 2020

Project: 0107 - CV3 - AEOA - Local Food Distribution

IDIS Activity: 3683 - CV3 - AEOA - Local Food Distribution

Status: Open

702 S 3rd Ave Virginia, MN 55792-2776

Objective: Create suitable living environments

Outcome: Availability/accessibility

Matrix Code: Food Banks (05W) National Objective: LMC

Activity to prevent, prepare for, and respond to Coronavirus: Yes

Initial Funding Date: 10/05/2022

Description:

Location:

AEOA will use the funding to purchase fresh produce items that are boxed for distribution to householdsimpacted by the COVID-19 pandemic and for partial costs of delivery and administration of the program.

Financing

	Fund Type	Grant Year	Grant	Funded Amount	Drawn In Program Year	Drawn Thru Program Year
CDBG	EN	2020	B20UW270005	\$82,514.00	\$0.00	\$0.00
Total	Total			\$82,514.00	\$0.00	\$0.00

Proposed Accomplishments

People (General): 7,800

Actual Accomplishments

Niverbou appleted.	Owner Renter		er	Total		Person		
Number assisted:	Total	Hispanic	Total	Hispanic	Total	Hispanic	Total	Hispanic
White:	0	0	0	0	0	0	0	0
Black/African American:	0	0	0	0	0	0	0	0
Asian:	0	0	0	0	0	0	0	0
American Indian/Alaskan Native:	0	0	0	0	0	0	0	0
Native Hawaiian/Other Pacific Islander:	0	0	0	0	0	0	0	0
American Indian/Alaskan Native & White:	0	0	0	0	0	0	0	0
Asian White:	0	0	0	0	0	0	0	0
Black/African American & White:	0	0	0	0	0	0	0	0
American Indian/Alaskan Native & Black/African American:	0	0	0	0	0	0	0	0
Other multi-racial:	0	0	0	0	0	0	0	0
Asian/Pacific Islander:	0	0	0	0	0	0	0	0
Hispanic:	0	0	0	0	0	0	0	0

Page: 146 of 160 PR03 - ST. LOUIS COUNTY



Date: 12-Jul-2023 Time: 10:47

Page: 147

Total:	0	0	0	0	0	0	0	0
Female-headed Households:	0		0		0			

Owner	Renter	Total	Person
0	0	0	0
0	0	0	0
0	0	0	0
0	0	0	0
0	0	0	0
	0 0	0 0 0 0 0 0 0 0	0 0 0 0 0 0 0 0 0 0 0 0

Percent Low/Mod

2022

Annual Accomplishments

Years Accomplishment Narrative # Benefitting

AEOA will use the funding to purchase fresh produce items that are boxed for distribution to households impacted by the COVID-19 pandemic and for partial costs of delivery and administration of the program.

AEOA has not drawn down funding through the 2022 PY. They will use the funding by the end of 2023 calendar year.

COVID-19 Impact: Clients have reduced income and ability to afford food.

COVID-19 Response: Provision of fresh produce boxes to eligible clients.

PR03 - ST. LOUIS COUNTY Page: 147 of 160



Date: 12-Jul-2023 Time: 10:47

Page: 148

PGM Year: 2020

Project: 0108 - CV3 - AEOA - Homeless Shelter Operations

IDIS Activity: 3684 - CV3 - AEOA - HOMELESS SHELTER OPERATION

Status: Completed 6/15/2023 2:41:53 PM

Location: 210 3rd St N Virginia, MN 55792-2414

Objective: Create suitable living environments

Outcome: Availability/accessibility

Matrix Code: Operating Costs of Homeless/AIDS

Patients Programs (03T)

National Objective: LMC

Activity to prevent, prepare for, and respond to Coronavirus: Yes

Initial Funding Date: 10/04/2022

Description:

Ongoing required health and safety procedures to prevent COVID 19 at the shelter have caused operationalcosts to increase substantially. Funding will be used to purchase supplies for cleaning, sanitizing, and personal protective wear to keep staff and residents safe.

Financing

	Fund Type	Grant Year	Grant	Funded Amount	Drawn In Program Year	Drawn Thru Program Year
CDBG	EN	2020	B20UW270005	\$12,000.00	\$7,406.71	\$7,406.71
Total	Total			\$12,000.00	\$7,406.71	\$7,406.71

Proposed Accomplishments

People (General): 125

Actual Accomplishments

Number assisted:	Owner Renter		er	Total			Person	
Number assisted.	Total	Hispanic	Total	Hispanic	Total	Hispanic	Total	Hispanic
White:	0	0	0	0	0	0	1	0
Black/African American:	0	0	0	0	0	0	0	0
Asian:	0	0	0	0	0	0	0	0
American Indian/Alaskan Native:	0	0	0	0	0	0	0	0
Native Hawaiian/Other Pacific Islander:	0	0	0	0	0	0	0	0
American Indian/Alaskan Native & White:	0	0	0	0	0	0	0	0
Asian White:	0	0	0	0	0	0	0	0
Black/African American & White:	0	0	0	0	0	0	0	0
American Indian/Alaskan Native & Black/African American:	0	0	0	0	0	0	0	0
Other multi-racial:	0	0	0	0	0	0	0	0
Asian/Pacific Islander:	0	0	0	0	0	0	0	0
Hispanic:	0	0	0	0	0	0	0	0

PR03 - ST. LOUIS COUNTY Page: 148 of 160



Date: 12-Jul-2023 Time: 10:47

Page: 149

Total:	0	0	0	0	0	0	1	0
Female-headed Households:	0		0		0			

Income Category:	Owner	Renter	Total	Person
Extremely Low	0	0	0	1
Low Mod	0	0	0	0
Moderate	0	0	0	0
Non Low Moderate	0	0	0	0
Total	0	0	0	1
Percent Low/Mod				100.0%

Annual Accomplishments

2022

Years Accomplishment Narrative # Benefitting

Ongoing required health and safety procedures to prevent COVID 19 at the shelter have caused operational costs to increase substantially. Funding was used to purchase supplies for cleaning, sanitizing, and personal protective wear to keep staff and residents safe. Accomplishment data is reported under 2022 CBDG IDIS#: 3630.

COVID Impact: Increased costs for cleaning and sanitizing at the shelter.

COVID Response: Purchased of supplies.

PR03 - ST. LOUIS COUNTY Page: 149 of 160



Date: 12-Jul-2023

Time: 10:47 Page: 150

PGM Year: 2020

Project: 0109 - CV3 - Project Care Free Clinic - Medical Care

IDIS Activity: 3685 - CV3 - PROJECT CARE FREE CLINIC - Medical Care

Status: Completed 2/13/2023 5:24:39 PM

Location: 3112 6th Ave E Hibbing, MN 55746-2697

Objective: Create suitable living environments
Outcome: Availability/accessibility

Matrix Code: Health Services (05M) National Objective: LMC

Activity to prevent, prepare for, and respond to Coronavirus: Yes

Initial Funding Date: 10/04/2022

Description:

Funding assistance for purchase of computer technology to aid tele-health and remote patient assistance.

Project Care has been offering phoneconsultation during COVID-19 spikes and for clients unable to travel. The Project Care program provides healthcare access and outreach to peoplewho are uninsured or under insured while networking with other community-based organizations to facilitate continued treatment, screenings, andeducation.

Offices are located in Hibbing and Virginia.

Financing

	Fund Type	Grant Year	Grant	Funded Amount	Drawn In Program Year	Drawn Thru Program Year
CDBG	EN	2020	B20UW270005	\$1,400.00	\$1,400.00	\$1,400.00
Total	Total			\$1,400.00	\$1,400.00	\$1,400.00

Proposed Accomplishments

People (General): 1

Actual Accomplishments

Number assisted:	C)wner	Rent	Renter		Total	Person	
Number assisted.	Total	Hispanic	Total	Hispanic	Total	Hispanic	Total	Hispanic
White:	0	0	0	0	0	0	178	0
Black/African American:	0	0	0	0	0	0	15	0
Asian:	0	0	0	0	0	0	1	0
American Indian/Alaskan Native:	0	0	0	0	0	0	0	0
Native Hawaiian/Other Pacific Islander:	0	0	0	0	0	0	0	0
American Indian/Alaskan Native & White:	0	0	0	0	0	0	0	0
Asian White:	0	0	0	0	0	0	0	0
Black/African American & White:	0	0	0	0	0	0	0	0
American Indian/Alaskan Native & Black/African American:	0	0	0	0	0	0	0	0
Other multi-racial:	0	0	0	0	0	0	26	0
Asian/Pacific Islander:	0	0	0	0	0	0	0	0

PR03 - ST. LOUIS COUNTY Page: 150 of 160



Date: 12-Jul-2023 Time: 10:47

Page: 151

Hispanic: 0 0 0 0 0 0 0 0 0 220 0 Total: 0 0 0 0 0 0 Female-headed Households:

Income Category:

, , , , , , , , , , , , , , , , , , ,	Owner	Renter	Total	Person
Extremely Low	0	0	0	0
Low Mod	0	0	0	220
Moderate	0	0	0	0
Non Low Moderate	0	0	0	0
Total	0	0	0	220
Percent Low/Mod				100.0%

Annual Accomplishments

2022

Years Accomplishment Narrative # Benefitting

Funding assisted the purchase of computer technology to aid tele-health and remote patient assistance. Project Care has been offering phone consultation during COVID-19 spikes and for clients unable to travel. The Project Care program provides healthcare access and outreach to people who are uninsured or under insured while networking with other community-based organizations to facilitate continued treatment, screenings, and education. Offices are located in Hibbing and Virginia.

PR03 - ST. LOUIS COUNTY Page: 151 of 160



Objective:

Date: 12-Jul-2023 Time: 10:47

Page: 152

PGM Year: 2020

Project: 0110 - CV3 - The Salvation Army - Hibbing - Melting Pot Meals Program

IDIS Activity: 3686 - CV3 - The Salvation Army - Hibbing - Melting Pot Meals Program

Status: Completed 5/16/2023 3:04:07 PM

Outcome: Availability/accessibility 107 W Howard St Hibbing, MN 55746-1535

> Matrix Code: Food Banks (05W) National Objective: LMC

Create suitable living environments

Activity to prevent, prepare for, and respond to Coronavirus: Yes

Initial Funding Date: 10/04/2022

Description:

Location:

The program provides one meal per day to homeless and low income individuals and families in the Hibbing area and operates a food shelffor families.

Funds will support operating costs, food purchases and serving supplies resulting from COVID-19 impacts.

The meals program isexperiencing increased usage and require use of "to-go" serving materials to accommodate curb side pick up and take out options.

Financing

	Fund Type	Grant Year	Grant	Funded Amount	Drawn In Program Year	Drawn Thru Program Year
CDBG	EN	2020	B20UW270005	\$15,000.00	\$15,000.00	\$15,000.00
Total	Total			\$15,000.00	\$15,000.00	\$15,000.00

Proposed Accomplishments

People (General): 3,000

Actual Accomplishments

Number assisted	Owner		Renter		Total		Person	
Number assisted:	Total	Hispanic	Total	Hispanic	Total	Hispanic	Total	Hispanic
White:	0	0	0	0	0	0	860	0
Black/African American:	0	0	0	0	0	0	8	0
Asian:	0	0	0	0	0	0	18	0
American Indian/Alaskan Native:	0	0	0	0	0	0	58	0
Native Hawaiian/Other Pacific Islander:	0	0	0	0	0	0	0	0
American Indian/Alaskan Native & White:	0	0	0	0	0	0	86	0
Asian White:	0	0	0	0	0	0	0	0
Black/African American & White:	0	0	0	0	0	0	8	0
American Indian/Alaskan Native & Black/African American:	0	0	0	0	0	0	0	0
Other multi-racial:	0	0	0	0	0	0	0	0
Asian/Pacific Islander:	0	0	0	0	0	0	0	0
Hispanic:	0	0	0	0	0	0	0	0

Page: 152 of 160 PR03 - ST. LOUIS COUNTY



Date: 12-Jul-2023 Time: 10:47

Page: 153

Total:	0	0	0	0	0	0	1,038	0
Female-headed Households:	0		0		0			

Income Category: Renter Total Person Owner Extremely Low 0 0 0 0 Low Mod 0 790 0 0 Moderate 238 0 Non Low Moderate 0 0 0 10 Total 0 0 0 1,038 Percent Low/Mod 99.0%

Annual Accomplishments

Years Accomplishment Narrative # Benefitting

2022 Assisted 1038 unduplicated low-income households by providing nutritious meals.

PR03 - ST. LOUIS COUNTY Page: 153 of 160



Objective:

Date: 12-Jul-2023 Time: 10:47

Page: 154

PGM Year: 2020

Project: 0111 - CV3 - The Salvation Army - Virginia - Virginia Supper Club

IDIS Activity: 3687 - CV3 - The Salvation Army - Virginia - Virginia Supper Club

Status: Completed 3/9/2023 9:30:50 AM

> Outcome: Availability/accessibility 507 S 12th Ave W Virginia, MN 55792-3078

Location:

Matrix Code: Food Banks (05W) National Objective: LMC

Create suitable living environments

Activity to prevent, prepare for, and respond to Coronavirus: Yes

Initial Funding Date: 10/04/2022

Description:

The Salvation Army Supper Club has reopened for sit down meals but also provides carry-out meals forpersons desiring to maintain social distancing.

Meals served each day has grown from 80 to greater than 100.

Funding will be used to purchase additional food and carry-out supplies for meals.

Financing

	Fund Type	Grant Year	Grant	Funded Amount	Drawn In Program Year	Drawn Thru Program Year
CDBG	EN	2020	B20UW270005	\$10,000.00	\$10,000.00	\$10,000.00
Total	Total			\$10,000.00	\$10,000.00	\$10,000.00

Proposed Accomplishments

People (General): 3,000

Actual Accomplishments

Number assisted:	C	Owner	Renter		Total		Person	
Number assisted.	Total	Hispanic	Total	Hispanic	Total	Hispanic	Total	Hispanic
White:	0	0	0	0	0	0	1	0
Black/African American:	0	0	0	0	0	0	0	0
Asian:	0	0	0	0	0	0	0	0
American Indian/Alaskan Native:	0	0	0	0	0	0	0	0
Native Hawaiian/Other Pacific Islander:	0	0	0	0	0	0	0	0
American Indian/Alaskan Native & White:	0	0	0	0	0	0	0	0
Asian White:	0	0	0	0	0	0	0	0
Black/African American & White:	0	0	0	0	0	0	0	0
American Indian/Alaskan Native & Black/African American:	0	0	0	0	0	0	0	0
Other multi-racial:	0	0	0	0	0	0	0	0
Asian/Pacific Islander:	0	0	0	0	0	0	0	0
Hispanic:	0	0	0	0	0	0	0	0

Page: 154 of 160 PR03 - ST. LOUIS COUNTY



Date: 12-Jul-2023

Time: 10:47 Page: 155

Total:	0	0	0	0	0	0	1	0
Female-headed Households:	0		0		0			

Income Category: Owner Renter Total Person Extremely Low 0 0 0 0 Low Mod 0 0 0 Moderate 0 Non Low Moderate 0 0 0 0 Total 0 0 0 Percent Low/Mod 100.0%

Annual Accomplishments

Years Accomplishment Narrative # Benefitting

The Salvation Army Supper Club has reopened for sit down meals but also provides carry-out meals for persons desiring to maintain social distancing. Meals served each day has grown from 80 to greater than 100. Funding was used to purchase additional food and carry-out supplies for meals. Client data is reported under IDIS #3637 to reduce duplication of benefit.

PR03 - ST. LOUIS COUNTY Page: 155 of 160



Date: 12-Jul-2023 Time: 10:47

Page: 156

PGM Year: 2020

Project: 0112 - CV3 - United Way of Northeastern MN - Buddy Backpacks Program

IDIS Activity: 3688 - CV3 - United Way of Northeastern MN - Buddy Backpacks Program

Status: Open

Location: 608 East Dr Chisholm, MN 55719-2080 Outcome: Availability/accessibility

Matrix Code: Child Care Services (05L) National Objective: LMC

Create suitable living environments

Activity to prevent, prepare for, and respond to Coronavirus: Yes

Initial Funding Date: 10/05/2022

Description:

The Buddy Backpacks program provides a meal kit each Friday filled with nutritious, nonperishable, child-friendly fooditems to food-insecure children who would otherwise suffer from hunger over the weekends.

Objective:

COVID-19 has impacted the program through increased demand for services, reduced donations to the program, and rising costs for food provided.

Financing

	Fund Type	Grant Year	Grant	Funded Amount	Drawn In Program Year	Drawn Thru Program Year
CDBG	EN	2020	B20UW270005	\$80,700.03	\$50,000.00	\$50,000.00
Total	Total			\$80,700.03	\$50,000.00	\$50,000.00

Proposed Accomplishments

People (General): 850

Actual Accomplishments

Number assisted:	C	Owner	Rent	Renter		Total	Person	
Number assisted.	Total	Hispanic	Total	Hispanic	Total	Hispanic	Total	Hispanic
White:	0	0	0	0	0	0	0	0
Black/African American:	0	0	0	0	0	0	0	0
Asian:	0	0	0	0	0	0	0	0
American Indian/Alaskan Native:	0	0	0	0	0	0	0	0
Native Hawaiian/Other Pacific Islander:	0	0	0	0	0	0	0	0
American Indian/Alaskan Native & White:	0	0	0	0	0	0	0	0
Asian White:	0	0	0	0	0	0	0	0
Black/African American & White:	0	0	0	0	0	0	0	0
American Indian/Alaskan Native & Black/African American:	0	0	0	0	0	0	0	0
Other multi-racial:	0	0	0	0	0	0	0	0
Asian/Pacific Islander:	0	0	0	0	0	0	0	0
Hispanic:	0	0	0	0	0	0	0	0

PR03 - ST. LOUIS COUNTY Page: 156 of 160



Date: 12-Jul-2023 Time: 10:47

Page: 157

Total:	0	0	0	0	0	0	0	0
Female-headed Households:	0		0		0			

0	D 1	T-1-1	D
Owner	Renter	rotai	Person
0	0	0	0
0	0	0	0
0	0	0	0
0	0	0	0
0	0	0	0
	0 0	0 0 0 0 0 0 0 0	0 0 0 0 0 0 0 0 0 0 0 0

Annual Accomplishments

Percent Low/Mod

2022

Years Accomplishment Narrative # Benefitting

Provided a meal kit each Friday filled with nutritious, nonperishable, child-friendly food times to food-insecure LMI children who would otherwise suffer from hunger over the weekends. COVID-19 has impacted the program through increased demand for services, reduced donations to the program, and high food costs. Children are eligible for Buddy Backpacks if they are eligible for free or reduced lunches through the school. Accomplishment data is reported through 2022 CDBG project IDIS #: 3639.

COVID-19 Impact: Reduced family income increasing eligibility for the program. Reduced donations to the program and high food costs. COVID-19 Response: Additional funding will increase delivery of the program and aid with its increased costs.

PR03 - ST. LOUIS COUNTY Page: 157 of 160



Date: 12-Jul-2023 Time: 10:47

Page: 158

PGM Year: 2020

Project: 0113 - CV3 - United Way of Northeastern MN - Smiles United Program

IDIS Activity: 3689 - CV3 - United Way of Northeastern MN - Smiles United Program

Status: Completed 2/13/2023 5:28:16 PM

Location: 608 East Dr Chisholm, MN 55719-2080

Objective: Create suitable living environments Outcome:

Availability/accessibility

Matrix Code: Child Care Centers (03M) National Objective: LMC

Activity to prevent, prepare for, and respond to Coronavirus: Yes

Initial Funding Date: 10/04/2022

Description:

Smiles United is a preventive and restorative dental program that provides care for uninsured and underinsured individuals of all ages.

Services are normally provided through a mobile unit that travels to area schools.

COVID-19 has prevented use of the mobile unit and increased demandfor services because of job loss, reduced income, and loss of insurance benefits to area residents.

United Way will use CDBG-CV funding toprovide services at its Chisholm office location.

Funding will be used for staffing, supplies, and space costs.

Financing

	Fund Type	Grant Year	Grant	Funded Amount	Drawn In Program Year	Drawn Thru Program Year
CDBG	EN	2020	B20UW270005	\$30,000.00	\$30,000.00	\$30,000.00
Total	Total			\$30,000.00	\$30,000.00	\$30,000.00

Proposed Accomplishments

Public Facilities: 1

Actual Accomplishments

Number assisted:	C)wner	Rent	er		Total	Person	
Number assisted.	Total	Hispanic	Total	Hispanic	Total	Hispanic	Total	Hispanic
White:	0	0	0	0	0	0	1,392	0
Black/African American:	0	0	0	0	0	0	42	0
Asian:	0	0	0	0	0	0	0	0
American Indian/Alaskan Native:	0	0	0	0	0	0	0	0
Native Hawaiian/Other Pacific Islander:	0	0	0	0	0	0	0	0
American Indian/Alaskan Native & White:	0	0	0	0	0	0	302	0
Asian White:	0	0	0	0	0	0	0	0
Black/African American & White:	0	0	0	0	0	0	25	0
American Indian/Alaskan Native & Black/African American:	0	0	0	0	0	0	0	0
Other multi-racial:	0	0	0	0	0	0	0	0

Page: 158 of 160 PR03 - ST. LOUIS COUNTY



ST. LOUIS COUNTY

Date: 12-Jul-2023 Time: 10:47

Page: 159

Asian/Pacific Islander:	0	0	0	0	0	0	0	0
Hispanic:	0	0	0	0	0	0	0	0
Total:	0	0	0	0	0	0	1,761	0
Female-headed Households:	0		0		0			

Income Category:

, , , , , , , , , , , , , , , , , , ,	Owner	Renter	Total	Person
Extremely Low	0	0	0	0
Low Mod	0	0	0	1,582
Moderate	0	0	0	135
Non Low Moderate	0	0	0	44
Total	0	0	0	1,761
Percent Low/Mod				97.5%

Annual Accomplishments

Years Accomplishment Narrative # Benefitting

Smiles United is a preventive and restorative dental program that provides care for uninsured and underinsured individuals of all ages. Services are normally provided through a mobile unit that travels to area schools. COVID-19 has prevented use of the mobile unit and increased demand for services because of job loss, reduced income, and loss of insurance benefits to area residents. United Way used CDBG-CV2 funding to provide services at its Chisholm office location. Funding was used for staffing, supplies, and space costs.

PR03 - ST. LOUIS COUNTY Page: 159 of 160



Date: 12-Jul-2023

Time: 10:47 Page: 160

Total Funded Amount: \$21,951,090.24

Total Drawn Thru Program Year: \$20,355,093.10

Total Drawn In Program Year: \$2,069,855.01

PR03 - ST. LOUIS COUNTY Page: 160 of 160

IDIS - PR09

U.S. Department of Housing and Urban Development Office of Community Planning and Development Integrated Disbursement and Information System Program Income Details by Fiscal Year and Program ST. LOUIS COUNTY, MN

Date: 07-12-23 Time: 10:54 Page:

1

Report for Program: CDBG, HESG, HOME

*Data Only Provided for Time Period Queried:05-01-2022 to 04-30-2023

Program		Associated	Fund	Estimated			Voucher	Voucher	IDIS	IDIS	Matrix	Receipted/Drawn
Year	Program	Grant Number	Туре	Income for Year	Transaction	Voucher #	Created	Туре	Proj. ID	Actv. ID	Code	Amount
2021	HOME	M21DC270205	HP	0.00								
2021	TIONE	WZ 1D0270203	HP	0.00	DRAWS							
			H		DRAWS	//2727/ 001	05 (05 (0000	DV	22	2/52		4 000 00
						6637376 -001	05/25/2022	PY	33	3653		4,000.00
										HP Re	eceipts	
										HP	Draws	4,000.00
										HP B	alance	(4,000.00)
2021	HOME	M21DC270205						Total L	ocal Acc	count Re	ceipts	
										ccount [•	4,000.00
										count Ba		(4,000.00)
2022	CDBG	B22UC270005	ΡI	0.00								
2022	CDBG	D220C270003	ГІ	0.00	RECEIPTS							
					RECEIFTS	F204004 004	00/10/0000		_	2000	4.4.0	11.04/.00
						5384921 -001	09/19/2022		5	3223	14A	11,946.00
						5386164 -001	10/03/2022		5	2860	14A	13,836.00
						5396363 -001	02/21/2023		5	2860	14A	14,000.00
						5399374 -001	04/03/2023		1	2771	14A	6,022.00
						5400773 -001	04/21/2023		2	3552	14A	12,053.00
					DRAWS							
						6706844 -004	11/29/2022	PY	2	3552	14A	18,187.55
						6716342 -002	12/23/2022	PY	2	3552	14A	1,203.29
						6723383 -010	01/18/2023	PY	2	3552	14A	4,462.66

Page: 1 of 3

Program Year	Program	Associated Grant Number	Fund Type	Estimated Income for Year	Transaction	Voucher #	Voucher Created	Voucher Type	IDIS Proi ID	IDIS Actv. ID	Matrix Code	Receipted/Drawn Amount
	rrogram	Grant Namber	<u>ypc</u>	medific for real	Transaction	Voucifier //	orcated	1,900		ACTV. ID		, , , , , , , , , , , , , , , , , , ,
						6727942 -002	01/31/2023	PY	7	3615	18C	1,928.50
						6741994 -005	03/09/2023	PY	2	3552	14A	4,379.75
						6759528 -003	04/21/2023	PY	2	3552	14A	15,642.25
						6759528 -008	04/21/2023	PY	7	3615	18C	6,666.67
										PI R	eceipts	57,857.00
											Draws	52,470.67
										PI E	Balance	5,386.33
2022	CDBG								Total CD	BG Rece	ipts*:	57,857.00
							Total (DBG Dra	aws agai	nst Rece	ipts*:	52,470.67
							Tota	I CDBG R	eceipt F	und Bala	ınce*:	5,386.33
2022	HOME	M22DC270205	HP	0.00								
					RECEIPTS							
						5374503 -001	05/05/2022		3	3105		4,000.00
						5375637 -001	05/20/2022		26	2891		4,000.00
						5377616 -001	06/15/2022		33	3529		2,604.00
						5378621 -001	06/27/2022		3	2981		2,102.93
						5379289 -001	07/05/2022		3	3180		1,617.00
						5380774 -001	07/25/2022		26	2902		2,575.05
						5382664 -001	08/12/2022		3	3046		3,333.25
						5382665 -001	08/12/2022		3	3123		3,726.81
						5382779 -001	08/16/2022		3	3071		4,000.00
						5387725 -001	10/25/2022		2	3284		3,804.00
						5388097 -001	10/28/2022		3	2992		4,000.00
						5388397 -001	11/03/2022		2	3292		4,000.00
						5389150 -001	11/15/2022		27	2737		5,000.00
						5389151 -001	11/15/2022		34	3463		4,000.00
						5389552 -001	11/18/2022		3	2967		4,000.00
						5389935 -001	01/13/2023		34	3504		3,167.20
						5391433 -001	12/19/2022		3	2945		4,000.00

Program		Associated	Fund	Estimated			Voucher	Voucher	IDIS	IDIS	Matrix	Receipted/Drawn
Year	Program	Grant Number	Туре	Income for Year	Transaction	Voucher #	Created	Туре	Proj. ID	Actv. ID	Code	Amount
						5394252 -001	01/24/2023		2	3199		2.044.20
						5394252 -001	02/03/2023		3 33	3523		2,044.30
												3,341.29
						5395139 -001	02/06/2023		27	2705		4,549.92
						5395635 -001	02/13/2023		3	3257		4,000.00
						5396352 -001	02/21/2023		39	2701		3,613.17
					DD 414/0	5396865 -001	02/28/2023		3	3258		4,000.00
			HP		DRAWS							
						6637376 -002	05/25/2022	PY	33	3653		2,232.79
						6637376 -004	05/25/2022	PY	33	3654		1,767.21
						6656088 -001	07/12/2022	PY	35	3666		6,627.15
						6656088 -002	07/12/2022	PY	35	3667		3,572.53
						6656088 -004	07/12/2022	PY	35	3668		124.25
						6671529 -005	08/19/2022	PY	35	3673		2,575.05
						6700376 -003	11/07/2022	PY	35	3690		7,200.00
						6700376 -004	11/07/2022	PY	35	3691		7,200.00
						6706847 -001	11/29/2022	PY	35	3692		7,200.00
						6725343 -001	01/24/2023	PY	35	3693		7,151.17
						6725343 -002	01/24/2023	PY	35	3694		7,200.00
						6725343 -004	01/24/2023	PY	35	3695		7,080.09
						6742010 -001	03/09/2023	PY	35	3698		7,200.00
						6759534 -001	04/21/2023	PY	35	3702		7,200.00
										HP Re	eceipts	81,478.92
										HP	Draws	74,330.24
										HP B	alance	7,148.68
2022	HOME	M22DC270205						Total L	ocal Acc	count Red	ceipts	81,478.92
								Tota	al Local A	Account [Draws	74,330.24
								Total	Local Ac	count Ba	lance	7,148.68



DATE: 07-12-23 TIME: 10:43 PAGE: 1

Program Year: 2022

ST. LOUIS COUNTY

Count of CDBG and CDBG-CV Activities with Disbursements by Activity Group & Matrix Code

Activity Group	Activity Category	Open Count	Open Activities Disbursed	Completed Count	Completed Activities Disbursed	Program Year Count	Total Activities Disbursed
Acquisition	Acquisition of Real Property (01)	1	\$2,500.00	0	\$0.00	1	\$2,500.00
	Total Acquisition	1	\$2,500.00	0	\$0.00	1	\$2,500.00
Economic Development	Micro-Enterprise Assistance (18C)	0	\$0.00	3	\$20,000.00	3	\$20,000.00
	Total Economic Development	0	\$0.00	3	\$20,000.00	3	\$20,000.00
Housing	Rehab; Single-Unit Residential (14A)	3	\$131,464.39	3	\$25,146.26	6	\$156,610.65
	Rehab; Multi-Unit Residential (14B)	0	\$0.00	2	\$7,699.51	2	\$7,699.51
	Public Housing Modernization (14C)	3	\$32,495.70	0	\$0.00	3	\$32,495.70
	Acquisition for Rehabilitation (14G)	0	\$0.00	2	\$25,000.00	2	\$25,000.00
	Total Housing	6	\$163,960.09	7	\$57,845.77	13	\$221,805.86
Public Facilities and Improvei	ments Senior Centers (03A)	0	\$0.00	1	\$48,000.00	1	\$48,000.00
	Facility for Persons with Disabilities (03B)	1	\$35,000.00	0	\$0.00	1	\$35,000.00
	Neighborhood Facilities (03E)	2	\$36,706.25	3	\$92,207.50	5	\$128,913.75
	Parks, Recreational Facilities (03F)	0	\$0.00	1	\$0.00	1	\$0.00
	Water/Sewer Improvements (03J)	7	\$150,800.00	6	\$377,000.00	13	\$527,800.00
	Child Care Centers (03M)	0	\$0.00	1	\$30,000.00	1	\$30,000.00
	Fire Station/Equipment (030)	0	\$0.00	1	\$25,000.00	1	\$25,000.00
	Total Public Facilities and Improvements	10	\$222,506.25	13	\$572,207.50	23	\$794,713.75
Public Services	Operating Costs of Homeless/AIDS Patients Programs (03T)	2	\$44,617.04	4	\$42,317.38	6	\$86,934.42
	Services for Persons with Disabilities (05B)	0	\$0.00	1	\$3,839.77	1	\$3,839.77
	Legal Services (05C)	1	\$30,801.43	1	\$8,022.50	2	\$38,823.93
	Youth Services (05D)	1	\$15,359.46	1	\$7,577.49	2	\$22,936.95
	Transportation Services (05E)	0	\$0.00	1	\$6,730.60	1	\$6,730.60
	Services for victims of domestic violence, dating violence, sexual assault or stalking (05G)	1	\$6,715.66	2	\$10,797.97	3	\$17,513.63
	Employment Training (05H)	0	\$0.00	2	\$18,977.64	2	\$18,977.64
	Child Care Services (05L)	1	\$50,000.00	1	\$18,000.00	2	\$68,000.00
	Health Services (05M)	0	\$0.00	4	\$79,258.38	4	\$79,258.38
	Abused and Neglected Children (05N)	0	\$0.00	2	\$40,942.91	2	\$40,942.91



DATE: 07-12-23 TIME: 10:43 PAGE: 2

Program Year: 2022

ST. LOUIS COUNTY

Activity Group	Activity Category		Open Activities	Completed	Completed Activities	Program Year	Total Activities
		Open Count	Disbursed	Count	Disbursed	Count	Disbursed
Public Services	Subsistence Payment (05Q)	0	\$0.00	1	\$0.00	1	\$0.00
	Food Banks (05W)	1	\$0.00	14	\$115,612.54	15	\$115,612.54
	Other Public Services Not Listed in 05A-05Y, 03T (05Z)	0	\$0.00	1	\$14,628.03	1	\$14,628.03
	Total Public Services	7	\$147,493.59	35	\$366,705.21	42	\$514,198.80
General Administration and	General Program Administration (21A)	2	\$107,764.70	2	\$408,871.90	4	\$516,636.60
Planning	Total General Administration and Planning	2	\$107,764.70	2	\$408,871.90	4	\$516,636.60
Other	Unprogrammed Funds (22)	1	\$0.00	0	\$0.00	1	\$0.00
	Total Other	1	\$0.00	0	\$0.00	1	\$0.00
Grand Total		27	\$644,224.63	60	\$1,425,630.38	87	\$2,069,855.01



DATE: 07-12-23 TIME: 10:43 PAGE: 3

Program Year: 2022

ST. LOUIS COUNTY

CDBG and CDBG-CV Sum of Actual Accomplishments by Activity Group and Accomplishment Type

Activity Group	Matrix Code	Accomplishment Type	Open Count Com	pleted Count	Program Year Totals
Acquisition	Acquisition of Real Property (01)	Housing Units	3	0	3
·	Total Acquisition	•	3	0	3
Economic Development	Micro-Enterprise Assistance (18C)	Persons	0	492	492
	Total Economic Development		0	492	492
Housing	Rehab; Single-Unit Residential (14A)	Housing Units	27	95	122
ŭ	Rehab; Multi-Unit Residential (14B)	Housing Units	0	24	24
	Public Housing Modernization (14C)	Housing Units	0	0	0
	Acquisition for Rehabilitation (14G)	Housing Units	0	2	2
	Total Housing	•	27	121	148
Public Facilities and	Senior Centers (03A)	Public Facilities	0	1	1
Improvements	Facility for Persons with Disabilities (03B)	Public Facilities	0	0	0
	Neighborhood Facilities (03E)	Public Facilities	1,665	3,647	5,312
	Parks, Recreational Facilities (03F)	Public Facilities	0	1	1
	Water/Sewer Improvements (03J)	Persons	3,220	4,603	7,823
	Child Care Centers (03M)	Public Facilities	0	1,761	1,761
	Fire Station/Equipment (030)	Public Facilities	0	255	255
	Total Public Facilities and Improvements		4,885	10,268	15,153
Public Services	Operating Costs of Homeless/AIDS Patients Programs (03T)	Persons	521	458	979
	Services for Persons with Disabilities (05B)	Persons	0	74	74
	Legal Services (05C)	Persons	249	93	342
	Youth Services (05D)	Persons	179	264	443
	Transportation Services (05E)	Persons	0	44	44
	Services for victims of domestic violence, dating violence, sexual assault or stalking (05G)	Persons	376	480	856
	Employment Training (05H)	Persons	0	151	151
	Child Care Services (05L)	Persons	0	100	100
	Health Services (05M)	Persons	0	2,648	2,648
	Abused and Neglected Children (05N)	Persons	0	730	730
	Subsistence Payment (05Q)	Persons	0	9	9
	Food Banks (05W)	Persons	0	120,297	120,297
	Other Public Services Not Listed in 05A-05Y, 03T (05Z)	Persons	0	50	50



DATE: 07-12-23 TIME: PAGE:

10:43

Program Year: 2022

ST. LOUIS COUNTY

Activity Group	Matrix Code	Accomplishment Type	Open Count Com	npleted Count	Program Year Totals
Public Services	Total Public Services		1,325	125,398	126,723
Grand Total			6,240	136,279	142,519



DATE: 07-12-23 TIME: 10:43 PAGE: 5

Program Year: 2022

ST. LOUIS COUNTY

CDBG and CDBG-CV Beneficiaries by Racial / Ethnic Category

Housing-Non Housing	Race	Total Persons	Total Hispanic Persons	Total Households	Total Hispanic Households
Housing	White	0	0	118	0
	American Indian/Alaskan Native	0	0	3	0
	American Indian/Alaskan Native & White	0	0	1	0
	Amer. Indian/Alaskan Native & Black/African Amer.	0	0	1	0
	Other multi-racial	0	0	3	0
	Total Housing	0	0	126	0
Non Housing	White	108,761	23	3	0
	Black/African American	4,298	1	0	0
	Asian	559	0	0	0
	American Indian/Alaskan Native	2,917	2	0	0
	Native Hawaiian/Other Pacific Islander	238	0	0	0
	American Indian/Alaskan Native & White	1,685	0	0	0
	Asian & White	12	0	0	0
	Black/African American & White	1,121	0	0	0
	Amer. Indian/Alaskan Native & Black/African Amer.	78	0	0	0
	Other multi-racial	708	4	0	0
	Total Non Housing	120,377	30	3	0
Grand Total	White	108,761	23	121	0
	Black/African American	4,298	1	0	0
	Asian	559	0	0	0
	American Indian/Alaskan Native	2,917	2	3	0
	Native Hawaiian/Other Pacific Islander	238	0	0	0
	American Indian/Alaskan Native & White	1,685	0	1	0
	Asian & White	12	0	0	0
	Black/African American & White	1,121	0	0	0
	Amer. Indian/Alaskan Native & Black/African Amer.	78	0	1	0
	Other multi-racial	708	4	3	0
	Total Grand Total	120,377	30	129	0



DATE: 07-12-23 TIME: 10:43 PAGE:

ST. LOUIS COUNTY

CDBG and CDBG-CV Beneficiaries by Income Category (Click here to view activities)

	Income Levels	Owner Occupied	Renter Occupied	Persons
Housing	Extremely Low (<=30%)	0	10	0
	Low (>30% and <=50%)	65	1	0
	Mod (>50% and <=80%)	3	6	0
	Total Low-Mod	68	17	0
	Non Low-Mod (>80%)	0	0	0
	Total Beneficiaries	68	17	0
Non Housing	Extremely Low (<=30%)	0	0	60
	Low (>30% and <=50%)	3	0	44,303
	Mod (>50% and <=80%)	0	0	9,151
	Total Low-Mod	3	0	53,514
	Non Low-Mod (>80%)	0	0	695
	Total Beneficiaries	3	0	54,209



DATE: 07-12-23 TIME: 11:05 PAGE: 1

Program Year: 2022

Start Date 01-May-2022 - End Date 30-Apr-2023

ST. LOUIS COUNTY CONSORTIUM

Home Disbursements and Unit Completions

Activity Type	Disbursed Amount	Units Completed	Units Occupied
First Time Homebuyers			
	\$272,189.58	41	41
Total, Homebuyers and Homeowners			
	\$272,189.58	41	41
Grand Total			
	\$272,189.58	41	41

Home Unit Completions by Percent of Area Median Income

Activity Typo						Units Completed
Activity Type ————————————————————————————————————	0% - 30%	31% - 50%	51% - 60%	61% - 80%	Total 0% - 60%	Total 0% - 80%
First Time Homebuyers	1	9	6	25	16	41
Total, Homebuyers and Homeowners	1	9	6	25	16	41
Grand Total	1	9	6	25	16	41

Home Unit Reported As Vacant

Activity Type	Reported as Vacant
First Time Homebuyers	0
Total, Homebuyers and Homeowners	0
Grand Total	0



DATE: 07-12-23 TIME: 11:05 PAGE: 2

Program Year: 2022 Start Date 01-May-2022 - End Date 30-Apr-2023 ST. LOUIS COUNTY CONSORTIUM

Home Unit Completions by Racial / Ethnic Category

	First	First Time Homebuyers		
			Units	
	U	nits	Completed -	
	Comple	ted	Hispanics	
White		38	0	
Black/African American		2	0	
Other multi-racial		1	1	
Гotal		41	1	

Total, Homebuyers and Homeowners **Grand Total** Units Units Units Completed -Units Completed -Completed Hispanics Hispanics Completed White 38 0 38 0 Black/African American 2 0 2 0 Other multi-racial 1 1 Total 41 1 41 1



U.S. Department of Housing and Urban Development Office of Community Planning and Development Integrated Disbursement and Information System PR 25 - Status of CHDO Funds by Fiscal Year Report

DATE: 07-12-23 TIME: 10:56 PAGE: 1

{Prompted Grantee} = 49147:ST. LOUIS COUNTY

Balance to

Balance to

Funds Not Subgranted To CHDOS

				Balance to		
Fiscal Year	PJ Name		Fund Type	Subgrant		
2023	ST. LOUIS COUNTY	CR	CHDO RESERVE	\$92,711.10		
Total For 2023	Total For 2023 Funds (CR+CC+CL)					
Total For 2023	Funds (CO)			\$0.00		

Funds Not Subgranted To CHDOS

Fiscal Year	PJ Name		Fund Type	Subgrant
2022	ST. LOUIS COUNTY	CR	CHDO RESERVE	\$92,907.30
Total For 2022 F	Funds (CR+CC+CL)			\$92,907.30
Total For 2022 F	Funds (CO)			\$0.00

Funds Not Subgranted To CHDOS

Fiscal Year	PJ Name		Fund Type	Subgrant			
2021	ST. LOUIS COUNTY	CR	CHDO RESERVE	\$100,000.00			
Total For 2021	Total For 2021 Funds (CR+CC+CL) \$100,000.0						
Total For 2021	Funds (CO)			\$0.00			



U.S. Department of Housing and Urban Development Office of Community Planning and Development Integrated Disbursement and Information System PR 25 - Status of CHDO Funds by Fiscal Year Report

DATE: 07-12-23 TIME: 10:56 PAGE: 2

{Prompted Grantee} = 49147:ST. LOUIS COUNTY

Funds Subgra	anted To CHDOS		,			Balance			
				Amount	Amount	to	%	Amount	%
Fiscal Year	PJ Name	CHDO Name	Fund Type	Subgranted	Committed	Commit	Committed	Disbursed	Disbursed
2020	ST. LOUIS COUNTY	ONE ROOF COMMUNITY HOUSING/NORTHERN COMMUNITIES LAND TRUST	CR	\$75,000.00	\$75,000.00	\$0.00	100.0%	\$75,000.00	100.0%
	Fund Type Total for 2020		CR	\$75,000.00	\$75,000.00	\$0.00	100.0%	\$75,000.00	100.0%
Funds Not Su	bgranted To CHDOS								
				Balance to					
Fiscal Year	PJ Name	Fund Type)	Subgrant					
2020	ST. LOUIS COUNTY	CR CHDO RESER	VE	\$123,726.00					
Total For 2020	Funds (CR+CC+CL)			\$198,726.00					
Total For 2020) Funds (CO)			\$0.00					
Funds Subgra	anted To CHDOS					Balance			
				Amount	Amount	to	%	Amount	%
Fiscal Year	PJ Name	CHDO Name	Fund Type	Subgranted	Committed	Commit	Committed	Disbursed	Disbursed
2019	ST. LOUIS COUNTY	ONE ROOF COMMUNITY HOUSING/NORTHERN COMMUNITIES LAND TRUST	CR	\$75,212.00	\$75,212.00	\$0.00	100.0%	\$75,212.00	100.0%
	Fund Type Total for 2019		CR	\$75,212.00	\$75,212.00	\$0.00	100.0%	\$75,212.00	100.0%

Funds Not Subgranted To CHDOS

				Balance to
Fiscal Year	PJ Name		Fund Type	Subgrant
2019	ST. LOUIS COUNTY	CR	CHDO RESERVE	\$65,890.00
Total For 2019 F	\$141,102.00			
Total For 2019 F	Funds (CO)			\$0.00



Total For 2016 Funds (CO)

U.S. Department of Housing and Urban Development Office of Community Planning and Development Integrated Disbursement and Information System PR 25 - Status of CHDO Funds by Fiscal Year Report

DATE: TIME:

07-12-23 10:56

PAGE: 3

{Prompted Grantee} = 49147:ST. LOUIS COUNTY

Funds Subgra	nted To CHDOS		,,,,,,,,,,,,,,,,,,,,,,,,,,,,,,,,,,,,,,,	- 1717.31. 20013 00		Balance			
				Amount	Amount	to	%	Amount	%
Fiscal Year	PJ Name	CHDO Name	Fund Type	Subgranted	Committed	Commit	Committed	Disbursed	Disbursed
2018	ST. LOUIS COUNTY	ONE ROOF COMMUNITY HOUSING/NORTHERN COMMUNITIES LAND TRUST	CR	\$79,691.00	\$79,691.00	\$0.00	100.0%	\$79,691.00	100.0%
	Fund Type Total for 2018		CR	\$79,691.00	\$79,691.00	\$0.00	100.0%	\$79,691.00	100.0%
Funds Not Suk	ogranted To CHDOS								
				Balance to					
Fiscal Year	PJ Name	Fund Type		Subgrant					
2018	ST. LOUIS COUNTY	CR CHDO RESERVE		\$178,605.00					
Total For 2018	Funds (CR+CC+CL)			\$258,296.00					
Total For 2018	Funds (CO)			\$0.00					
Funds Subgra	nted To CHDOS					Balance			
				Amount	Amount	to	%	Amount	%
Fiscal Year	PJ Name	CHDO Name	Fund Type	Subgranted	Committed	Commit	Committed	Disbursed	Disbursed
2017	ST. LOUIS COUNTY	ONE ROOF COMMUNITY HOUSING/NORTHERN COMMUNITIES LAND TRUST	CR	\$64,885.00	\$64,885.00	\$0.00	100.0%	\$64,885.00	100.0%
	Fund Type Total for 2017		CR	\$64,885.00	\$64,885.00	\$0.00	100.0%	\$64,885.00	100.0%
Total For 2017	Funds (CR+CC+CL)			\$64,885.00					
Total For 2017	Funds (CO)			\$0.00					
Funds Subgra	nted To CHDOS					Balance			
				Amount	Amount	to	%	Amount	%
Fiscal Year	PJ Name	CHDO Name	Fund Type	Subgranted	Committed	Commit	Committed	Disbursed	Disbursed
2016	ST. LOUIS COUNTY	ARROWHEAD ECONOMIC OPPORTUNITY	CO	\$7,284.00	\$7,284.00	\$0.00	100.0%	\$7,284.00	100.0%
		KOOTASCA COMMUNITY ACTION, INC.	CO	\$7,284.00	\$7,284.00	\$0.00	100.0%	\$7,284.00	100.0%
		ONE ROOF COMMUNITY	CO	\$7,284.00	\$7,284.00	\$0.00	100.0%	\$7,284.00	100.0%
		HOUSING/NORTHERN COMMUNITIES LAND TRUST	CR	\$75,558.00	\$75,558.00	\$0.00	100.0%	\$75,558.00	100.0%
	Fund Type Total for 2016		CO	\$21,852.00	\$21,852.00	\$0.00	100.0%	\$21,852.00	100.0%
			CR	\$75,558.00	\$75,558.00	\$0.00	100.0%	\$75,558.00	100.0%
Total For 2016	Funds (CR+CC+CL)			\$75,558.00					

\$21,852.00



U.S. Department of Housing and Urban Development
Office of Community Planning and Development
Integrated Disbursement and Information System
PR 25 - Status of CHDO Funds by Fiscal Year Report

DATE: 07-12-23 TIME: 10:56

\$7,729.00

\$91,411.00

\$23,187.00

\$91,411.00

TIME: 10:56 PAGE: 4

100.0%

100.0%

100.0%

100.0%

{Prompted Grantee} = 49147:ST. LOUIS COUNTY

Funds Subgra	anted To CHDOS					Balance			
				Amount	Amount	to	%	Amount	%
Fiscal Year	PJ Name	CHDO Name	Fund Type	Subgranted	Committed	Commit	Committed	Disbursed	Disbursed
2015	ST. LOUIS COUNTY	ARROWHEAD ECONOMIC OPPORTUNITY	CO	\$7,060.00	\$7,060.00	\$0.00	100.0%	\$7,060.00	100.0%
		KOOTASCA COMMUNITY ACTION, INC.	CO	\$7,060.00	\$7,060.00	\$0.00	100.0%	\$7,060.00	100.0%
		ONE ROOF COMMUNITY HOUSING/NORTHERN COMMUNITIES LAND TRUST	CO	\$7,060.00	\$7,060.00	\$0.00	100.0%	\$7,060.00	100.0%
			CR	\$70,000.00	\$70,000.00	\$0.00	100.0%	\$70,000.00	100.0%
	Frond Trung Total for 2015		СО	\$21,180.00	\$21,180.00	\$0.00	100.0%	\$21,180.00	100.0%
	Fund Type Total for 2015		CR	\$70,000.00	\$70,000.00	\$0.00	100.0%	\$70,000.00	100.0%
Total For 2015	5 Funds (CR+CC+CL)			\$70,000.00					
Total For 2015	5 Funds (CO)			\$21,180.00					
Funds Subgra	anted To CHDOS					Balance			
				Amount	Amount	to	%	Amount	%
Fiscal Year	PJ Name	CHDO Name	Fund Type	Subgranted	Committed	Commit	Committed	Disbursed	Disbursed
2014	ST. LOUIS COUNTY	ARROWHEAD ECONOMIC OPPORTUNITY	CO	\$7,729.00	\$7,729.00	\$0.00	100.0%	\$7,729.00	100.0%
		KOOTASCA COMMUNITY ACTION, INC.	СО	\$7,729.00	\$7,729.00	\$0.00	100.0%	\$7,729.00	100.0%

\$7,729.00

\$91,411.00

\$23,187.00

\$91,411.00

\$0.00

\$0.00

\$0.00

\$0.00

100.0%

100.0%

100.0%

100.0%

\$7,729.00

\$91,411.00

\$23,187.00

\$91,411.00

CO

CR

СО

CR

Total For 2014 Funds (CR+CC+CL) \$91,411.00
Total For 2014 Funds (CO) \$23,187.00

Fund Type Total for 2014

ONE ROOF COMMUNITY HOUSING/NORTHERN

COMMUNITIES LAND TRUST



U.S. Department of Housing and Urban Development
Office of Community Planning and Development
Integrated Disbursement and Information System
PR 25 - Status of CHDO Funds by Fiscal Year Report

DATE: 07-12-23 TIME: 10:56 PAGE: 5

{Prompted Grantee} = 49147:ST. LOUIS COUNTY

Funds Subgran	Funds Subgranted To CHDOS				Balance						
				Amount	Amount	to	%	Amount	%		
Fiscal Year	PJ Name	CHDO Name	Fund Type	Subgranted	Committed	Commit	Committed	Disbursed	Disbursed		
2013	ST. LOUIS COUNTY	ARROWHEAD ECONOMIC	CO	\$7,189.00	\$7,189.00	\$0.00	100.0%	\$7,189.00	100.0%		
		OPPORTUNITY	CR	\$70,000.00	\$70,000.00	\$0.00	100.0%	\$70,000.00	100.0%		
		KOOTASCA COMMUNITY ACTION, INC.	CO	\$7,189.00	\$7,189.00	\$0.00	100.0%	\$7,189.00	100.0%		
		ONE ROOF COMMUNITY	CO	\$7,189.00	\$7,189.00	\$0.00	100.0%	\$7,189.00	100.0%		
		HOUSING/NORTHERN COMMUNITIES LAND TRUST	CR	\$55,000.00	\$55,000.00	\$0.00	100.0%	\$55,000.00	100.0%		
	COMMUNITIES LAND TRUST		CO	\$21,567.00	\$21,567.00	\$0.00	100.0%	\$21,567.00	100.0%		
Fund Type Total for 2013		CR	\$125,000.00	\$125,000.00	\$0.00	100.0%	\$125,000.00	100.0%			

Total For 2013 Funds (CR+CC+CL)

Total For 2013 Funds (CO)

Funds Subgranted To CHDOS

Balance

				Amount	Amount	to	%	Amount	%
Fiscal Year	PJ Name	CHDO Name	Fund Type	Subgranted	Committed	Commit	Committed	Disbursed	Disbursed
2012	OPF KOC	ARROWHEAD ECONOMIC OPPORTUNITY	СО	\$7,338.00	\$7,338.00	\$0.00	100.0%	\$7,338.00	100.0%
		KOOTASCA COMMUNITY ACTION,	CO	\$7,338.00	\$7,338.00	\$0.00	100.0%	\$7,338.00	100.0%
		INC.	CR	\$60,280.00	\$60,280.00	\$0.00	100.0%	\$60,280.00	100.0%
		ONE ROOF COMMUNITY HOUSING/NORTHERN	CO	\$7,338.00	\$7,338.00	\$0.00	100.0%	\$7,338.00	100.0%
		COMMUNITIES LAND TRUST	CR	\$78,440.00	\$78,440.00	\$0.00	100.0%	\$78,440.00	100.0%
	Fund Tyme Total for 2012		CO	\$22,014.00	\$22,014.00	\$0.00	100.0%	\$22,014.00	100.0%
Fund Type Total for 2012		CR	\$138,720.00	\$138,720.00	\$0.00	100.0%	\$138,720.00	100.0%	

Total For 2012 Funds (CR+CC+CL)

\$138,720.00

\$125,000.00

\$21,567.00

Total For 2012 Funds (CO)

\$22,014.00



Total For 2010 Funds (CR+CC+CL)

Total For 2010 Funds (CO)

U.S. Department of Housing and Urban Development
Office of Community Planning and Development
Integrated Disbursement and Information System
PR 25 - Status of CHDO Funds by Fiscal Year Report

DATE: TIME:

PAGE:

10:56

07-12-23

{Prompted Grantee} = 49147:ST. LOUIS COUNTY

Funds Subgra	anted To CHDOS					Balance			
				Amount	Amount	to	%	Amount	%
Fiscal Year	PJ Name	CHDO Name	Fund Type	Subgranted	Committed	Commit	Committed	Disbursed	Disbursed
2011	ST. LOUIS COUNTY		CO	\$10,694.00	\$10,694.00	\$0.00	100.0%	\$10,694.00	100.0%
		OPPORTUNITY	CR	\$18,066.00	\$18,066.00	\$0.00	100.0%	\$18,066.00	100.0%
		KOOTASCA COMMUNITY ACTION, INC.	CO	\$10,694.00	\$10,694.00	\$0.00	100.0%	\$10,694.00	100.0%
		ONE ROOF COMMUNITY	CO	\$10,694.00	\$10,694.00	\$0.00	100.0%	\$10,694.00	100.0%
		HOUSING/NORTHERN COMMUNITIES LAND TRUST	CR	\$180,463.00	\$180,463.00	\$0.00	100.0%	\$180,463.00	100.0%
Fund Type Total for 2011		СО	\$32,082.00	\$32,082.00	\$0.00	100.0%	\$32,082.00	100.0%	
	Fund Type Total for 2011		CR	\$198,529.00	\$198,529.00	\$0.00	100.0%	\$198,529.00	100.0%
Total For 2011	Total For 2011 Funds (CR+CC+CL)								
Total For 2011	Funds (CO)			\$32,082.00					
Funds Subgra	anted To CHDOS					Balance			
				Amount	Amount	to	%	Amount	%
Fiscal Year	PJ Name	CHDO Name	Fund Type	Subgranted	Committed	Commit	Committed	Disbursed	Disbursed
2010	(ARROWHEAD ECONOMIC OPPORTUNITY	CO	\$11,111.88	\$11,111.88	\$0.00	100.0%	\$11,111.88	100.0%
		KOOTASCA COMMUNITY ACTION, INC.	CO	\$12,842.00	\$12,842.00	\$0.00	100.0%	\$12,842.00	100.0%
		ONE ROOF COMMUNITY	CO	\$12,278.00	\$12,278.00	\$0.00	100.0%	\$12,278.00	100.0%
		HOUSING/NORTHERN COMMUNITIES LAND TRUST	CR	\$234,250.00	\$234,250.00	\$0.00	100.0%	\$234,250.00	100.0%
	Frond Time Tetal for 2012		СО	\$36,231.88	\$36,231.88	\$0.00	100.0%	\$36,231.88	100.0%
	Fund Type Total for 2010		CR	\$234,250.00	\$234,250.00	\$0.00	100.0%	\$234,250.00	100.0%

\$234,250.00

\$36,231.88



U.S. Department of Housing and Urban Development
Office of Community Planning and Development
Integrated Disbursement and Information System
PR 25 - Status of CHDO Funds by Fiscal Year Report

DATE: TIME:

PAGE:

10:56

07-12-23

{Prompted Grantee} = 49147:ST. LOUIS COUNTY

Funds Subgra	inted To CHDOS		,			Balance			
				Amount	Amount	to	%	Amount	%
Fiscal Year	PJ Name	CHDO Name	Fund Type	Subgranted	Committed	Commit	Committed	Disbursed	Disbursed
2009	ST. LOUIS COUNTY	ARROWHEAD ECONOMIC OPPORTUNITY	CO	\$14,020.00	\$14,020.00	\$0.00	100.0%	\$14,020.00	100.0%
		KOOTASCA COMMUNITY ACTION, INC.	CO	\$11,199.00	\$11,199.00	\$0.00	100.0%	\$11,199.00	100.0%
		ONE ROOF COMMUNITY	CO	\$11,199.00	\$11,199.00	\$0.00	100.0%	\$11,199.00	100.0%
		HOUSING/NORTHERN COMMUNITIES LAND TRUST	CR	\$200,000.00	\$200,000.00	\$0.00	100.0%	\$200,000.00	100.0%
	Fund Time Tetal for 2000		СО	\$36,418.00	\$36,418.00	\$0.00	100.0%	\$36,418.00	100.0%
Fund Type Total for 2009			CR	\$200,000.00	\$200,000.00	\$0.00	100.0%	\$200,000.00	100.0%
Total For 2009 Funds (CR+CC+CL)				\$200,000.00					
Total For 2009	Funds (CO)			\$36,418.00					
Funds Subgra	inted To CHDOS					Balance			
				Amount	Amount	to	%	Amount	%
Fiscal Year	PJ Name	CHDO Name	Fund Type	Subgranted	Committed	Commit	Committed	Disbursed	Disbursed
2008	OPPORTUNITY KOOTASCA COMMINC. ONE ROOF COMMHOUSING/NORTH	ARROWHEAD ECONOMIC	CO	\$17,365.00	\$17,365.00	\$0.00	100.0%	\$17,365.00	100.0%
		OPPORTUNITY	CR	\$72,707.27	\$72,707.27	\$0.00	100.0%	\$72,707.27	100.0%
		KOOTASCA COMMUNITY ACTION, INC.	CO	\$9,615.00	\$9,615.00	\$0.00	100.0%	\$9,615.00	100.0%
		ONE ROOF COMMUNITY	CO	\$5,772.00	\$5,772.00	\$0.00	100.0%	\$5,772.00	100.0%
		COMMUNITIES LAND TRUST	CR	\$72,500.00	\$72,500.00	\$0.00	100.0%	\$72,500.00	100.0%
	Fund Time Total for 2000		СО	\$32,752.00	\$32,752.00	\$0.00	100.0%	\$32,752.00	100.0%
	Fund Type Total for 2008		CR	\$145,207.27	\$145,207.27	\$0.00	100.0%	\$145,207.27	100.0%

Total For 2008 Funds (CR+CC+CL)
Total For 2008 Funds (CO)

\$145,207.27

\$32,752.00



Total For 2005 Funds (CO)

U.S. Department of Housing and Urban Development
Office of Community Planning and Development
Integrated Disbursement and Information System
PR 25 - Status of CHDO Funds by Fiscal Year Report

DATE: 07-12-23 TIME: 10:56 PAGE: 8

{Prompted Grantee} = 49147:ST. LOUIS COUNTY

Funds Subgrar	nted To CHDOS		•			Balance			
				Amount	Amount	to	%	Amount	%
Fiscal Year	PJ Name	CHDO Name	Fund Type	Subgranted	Committed	Commit	Committed	Disbursed	Disbursed
2007	ST. LOUIS COUNTY		CO	\$22,598.00	\$22,598.00	\$0.00	100.0%	\$22,598.00	100.0%
		OPPORTUNITY	CR	\$100,000.00	\$100,000.00	\$0.00	100.0%	\$100,000.00	100.0%
		KOOTASCA COMMUNITY ACTION,	CO	\$11,299.00	\$11,299.00	\$0.00	100.0%	\$11,299.00	100.0%
		INC.	CR	\$174,475.00	\$174,475.00	\$0.00	100.0%	\$174,475.00	100.0%
		ONE ROOF COMMUNITY HOUSING/NORTHERN COMMUNITIES LAND TRUST	CR	\$137,500.00	\$137,500.00	\$0.00	100.0%	\$137,500.00	100.0%
			СО	\$33,897.00	\$33,897.00	\$0.00	100.0%	\$33,897.00	100.0%
	Fund Type Total for 2007		CR	\$411,975.00	\$411,975.00	\$0.00	100.0%	\$411,975.00	100.0%
Total For 2007	Funds (CR+CC+CL)			\$411,975.00					
Total For 2007				\$33,897.00					
	nted To CHDOS			, ,		Balance			
rulius Subgrai	med to Chbos			Amount	Amount	to	%	Amount	%
Finant Voor	PJ Name	CHDO Name	Fund Tune		Committed	Commit	Committed	Disbursed	Disbursed
Fiscal Year	ST. LOUIS COUNTY ARROWHEA OPPORTUN KOOTASCA INC.	ARROWHEAD ECONOMIC	Fund Type	Subgranted			100.0%		100.0%
2006		OPPORTUNITY	CO CR	\$23,538.00 \$131,931.00	\$23,538.00 \$131,931.00	\$0.00 \$0.00	100.0%	\$23,538.00 \$131,931.00	100.0%
		KOOTASCA COMMUNITY ACTION,	CO	\$10,575.00	\$10,575.00	\$0.00	100.0%	\$10,575.00	100.0%
			CR	\$89,346.00	\$89,346.00	\$0.00	100.0%	\$89,346.00	100.0%
			CO	\$34,113.00	\$34,113.00	\$0.00	100.0%	\$34,113.00	100.0%
	Fund Type Total for 2006		CR	\$221,277.00	\$221,277.00	\$0.00	100.0%	\$221,277.00	100.0%
Total For 2006	Funds (CR+CC+CL)			\$221,277.00					
Total For 2006	Funds (CO)			\$34,113.00					
Funds Subgrar	nted To CHDOS					Balance			
				Amount	Amount	to	%	Amount	%
Fiscal Year	PJ Name	CHDO Name	Fund Type	Subgranted	Committed	Commit	Committed	Disbursed	Disbursed
2005	ST. LOUIS COUNTY	ARROWHEAD ECONOMIC	CO	\$24,992.00	\$24,992.00	\$0.00	100.0%	\$24,992.00	100.0%
		OPPORTUNITY	CR	\$150,000.00	\$150,000.00	\$0.00	100.0%	\$150,000.00	100.0%
		KOOTASCA COMMUNITY ACTION,	CO	\$11,228.00	\$11,228.00	\$0.00	100.0%	\$11,228.00	100.0%
		INC.	CR	\$100,000.00	\$100,000.00	\$0.00	100.0%	\$100,000.00	100.0%
	Fund Type Total for 2005		CO	\$36,220.00	\$36,220.00	\$0.00	100.0%	\$36,220.00	100.0%
			CR	\$250,000.00	\$250,000.00	\$0.00	100.0%	\$250,000.00	100.0%
Total For 2005	Funds (CR+CC+CL)			\$250,000.00					

\$36,220.00



Total For 2002 Funds (CO)

U.S. Department of Housing and Urban Development
Office of Community Planning and Development
Integrated Disbursement and Information System
PR 25 - Status of CHDO Funds by Fiscal Year Report

DATE: 07-12-23 TIME: 10:56 PAGE: 9

{Prompted Grantee} = 49147:ST. LOUIS COUNTY

Funds Subgra	inted To CHDOS			- 17117.31. 20013 00		Balance			
				Amount	Amount	to	%	Amount	%
Fiscal Year	PJ Name	CHDO Name	Fund Type	Subgranted	Committed	Commit	Committed	Disbursed	Disbursed
2004	ST. LOUIS COUNTY	ARROWHEAD ECONOMIC	CO	\$8,000.00	\$8,000.00	\$0.00	100.0%	\$8,000.00	100.0%
		OPPORTUNITY	CR	\$100,000.00	\$100,000.00	\$0.00	100.0%	\$100,000.00	100.0%
		KOOTASCA COMMUNITY ACTION,	CO	\$6,000.00	\$6,000.00	\$0.00	100.0%	\$6,000.00	100.0%
		INC.	CR	\$75,000.00	\$75,000.00	\$0.00	100.0%	\$75,000.00	100.0%
	Fund Type Total for 2004		СО	\$14,000.00	\$14,000.00	\$0.00	100.0%	\$14,000.00	100.0%
			CR	\$175,000.00	\$175,000.00	\$0.00	100.0%	\$175,000.00	100.0%
Total For 2004	Funds (CR+CC+CL)			\$175,000.00					
Total For 2004	Funds (CO)			\$14,000.00					
Funds Subgra	inted To CHDOS					Balance			
				Amount	Amount	to	%	Amount	%
Fiscal Year	PJ Name	CHDO Name	Fund Type	Subgranted	Committed	Commit	Committed	Disbursed	Disbursed
2003	ST. LOUIS COUNTY	ARROWHEAD ECONOMIC	CO	\$24,913.00	\$24,913.00	\$0.00	100.0%	\$24,913.00	100.0%
		OPPORTUNITY	CR	\$265,000.00	\$265,000.00	\$0.00	100.0%	\$265,000.00	100.0%
		KOOTASCA COMMUNITY ACTION,	CO	\$12,720.00	\$12,720.00	\$0.00	100.0%	\$12,720.00	100.0%
		INC.	CR	\$100,000.00	\$100,000.00	\$0.00	100.0%	\$100,000.00	100.0%
	Frond Toma Tatal for 2002		СО	\$37,633.00	\$37,633.00	\$0.00	100.0%	\$37,633.00	100.0%
	Fund Type Total for 2003		CR	\$365,000.00	\$365,000.00	\$0.00	100.0%	\$365,000.00	100.0%
Total For 2003	Funds (CR+CC+CL)			\$365,000.00					
Total For 2003	B Funds (CO)			\$37,633.00					
Funds Subgra	inted To CHDOS					Balance			
				Amount	Amount	to	%	Amount	%
Fiscal Year	PJ Name	CHDO Name	Fund Type	Subgranted	Committed	Commit	Committed	Disbursed	Disbursed
2002	ST. LOUIS COUNTY	ARROWHEAD ECONOMIC	CO	\$25,785.00	\$25,785.00	\$0.00	100.0%	\$25,785.00	100.0%
		OPPORTUNITY	CR	\$76,461.00	\$76,461.00	\$0.00	100.0%	\$76,461.00	100.0%
		KOOTASCA COMMUNITY ACTION,	CO	\$13,165.00	\$13,165.00	\$0.00	100.0%	\$13,165.00	100.0%
		INC.	CR	\$89,642.00	\$89,642.00	\$0.00	100.0%	\$89,642.00	100.0%
	Fund Type Total for 2002		CO	\$38,950.00	\$38,950.00	\$0.00	100.0%	\$38,950.00	100.0%
			CR	\$166,103.00	\$166,103.00	\$0.00	100.0%	\$166,103.00	100.0%
Total For 2002	Prunds (CR+CC+CL)			\$166,103.00					

\$38,950.00



Total For 1999 Funds (CO)

U.S. Department of Housing and Urban Development
Office of Community Planning and Development
Integrated Disbursement and Information System
PR 25 - Status of CHDO Funds by Fiscal Year Report

DATE: TIME:

PAGE:

07-12-23 10:56

10

{Prompted Grantee} = 49147:ST. LOUIS COUNTY

Balance

i unus oubgra	inted to onboo					Balarice			
				Amount	Amount	to	%	Amount	%
Fiscal Year	PJ Name	CHDO Name	Fund Type	Subgranted	Committed	Commit	Committed	Disbursed	Disbursed
2001	ST. LOUIS COUNTY	ARROWHEAD ECONOMIC	CO	\$25,520.00	\$25,520.00	\$0.00	100.0%	\$25,520.00	100.0%
		OPPORTUNITY	CR	\$121,979.00	\$121,979.00	\$0.00	100.0%	\$121,979.00	100.0%
		KOOTASCA COMMUNITY ACTION,	CO	\$12,980.00	\$12,980.00	\$0.00	100.0%	\$12,980.00	100.0%
		INC.	CR	\$87,343.00	\$87,343.00	\$0.00	100.0%	\$87,343.00	100.0%
	Fund Type Total for 2001		CO	\$38,500.00	\$38,500.00	\$0.00	100.0%	\$38,500.00	100.0%
			CR	\$209,322.00	\$209,322.00	\$0.00	100.0%	\$209,322.00	100.0%
Total For 2001	Funds (CR+CC+CL)			\$209,322.00					
Total For 2001	Funds (CO)			\$38,500.00					
Funds Subgra	anted To CHDOS					Balance			
				Amount	Amount	to	%	Amount	%
Fiscal Year	PJ Name	CHDO Name	Fund Type	Subgranted	Committed	Commit	Committed	Disbursed	Disbursed
2000	ST. LOUIS COUNTY	ARROWHEAD ECONOMIC	CO	\$22,938.00	\$22,938.00	\$0.00	100.0%	\$22,938.00	100.0%
		OPPORTUNITY	CR	\$46,235.84	\$46,235.84	\$0.00	100.0%	\$46,235.84	100.0%
		KOOTASCA COMMUNITY ACTION,	CO	\$11,712.00	\$11,712.00	\$0.00	100.0%	\$11,712.00	100.0%
		INC.	CR	\$65,000.00	\$65,000.00	\$0.00	100.0%	\$65,000.00	100.0%
	Fund Type Total for 2000		СО	\$34,650.00	\$34,650.00	\$0.00	100.0%	\$34,650.00	100.0%
			CR	\$111,235.84	\$111,235.84	\$0.00	100.0%	\$111,235.84	100.0%
Total For 2000	Funds (CR+CC+CL)			\$111,235.84					
Total For 2000	Funds (CO)			\$34,650.00					
Funds Subgra	anted To CHDOS					Balance			
				Amount	Amount	to	%	Amount	%
Fiscal Year	PJ Name	CHDO Name	Fund Type	Subgranted	Committed	Commit	Committed	Disbursed	Disbursed
1999	ST. LOUIS COUNTY	ARROWHEAD ECONOMIC OPPORTUNITY	CR	\$122,938.00	\$122,938.00	\$0.00	100.0%	\$122,938.00	100.0%
		KOOTASCA COMMUNITY ACTION,	CO	\$11,712.00	\$11,712.00	\$0.00	100.0%	\$11,712.00	100.0%
		INC.	CR	\$35,135.00	\$35,135.00	\$0.00	100.0%	\$35,135.00	100.0%
	Fund Type Total for 1999		CO	\$11,712.00	\$11,712.00	\$0.00	100.0%	\$11,712.00	100.0%
	runu rype rotarior 1999		CR	\$158,073.00	\$158,073.00	\$0.00	100.0%	\$158,073.00	100.0%
Total For 1999	Funds (CR+CC+CL)			\$158,073.00					

\$11,712.00



U.S. Department of Housing and Urban Development
Office of Community Planning and Development
Integrated Disbursement and Information System
PR 25 - Status of CHDO Funds by Fiscal Year Report

DATE: TIME:

PAGE:

10:56 11

07-12-23

{Prompted Grantee} = 49147:ST. LOUIS COUNTY

Funds Subgra	nted To CHDOS	•				Balance			
				Amount	Amount	to	%	Amount	%
Fiscal Year	PJ Name	CHDO Name	Fund Type	Subgranted	Committed	Commit	Committed	Disbursed	Disbursed
1998	ST. LOUIS COUNTY	ARROWHEAD ECONOMIC	CO	\$21,548.00	\$21,548.00	\$0.00	100.0%	\$21,548.00	100.0%
		OPPORTUNITY	CR	\$129,715.35	\$129,715.35	\$0.00	100.0%	\$129,715.35	100.0%
		KOOTASCA COMMUNITY ACTION,	CO	\$11,002.00	\$11,002.00	\$0.00	100.0%	\$11,002.00	100.0%
		INC.	CR	\$59,193.00	\$59,193.00	\$0.00	100.0%	\$59,193.00	100.0%
	Fund Type Total for 1998		СО	\$32,550.00	\$32,550.00	\$0.00	100.0%	\$32,550.00	100.0%
			CR	\$188,908.35	\$188,908.35	\$0.00	100.0%	\$188,908.35	100.0%
Total For 1998	Funds (CR+CC+CL)			\$188,908.35					
Total For 1998	Funds (CO)			\$32,550.00					
Funds Subgra	inted To CHDOS					Balance			
_				Amount	Amount	to	%	Amount	%
Fiscal Year	PJ Name	CHDO Name	Fund Type	Subgranted	Committed	Commit	Committed	Disbursed	Disbursed
1997	ST. LOUIS COUNTY	ARROWHEAD ECONOMIC OPPORTUNITY	CR	\$148,948.00	\$148,948.00	\$0.00	100.0%	\$148,948.00	100.0%
		KOOTASCA COMMUNITY ACTION,	CO	\$10,680.00	\$10,680.00	\$0.00	100.0%	\$10,680.00	100.0%
		INC.	CR	\$32,120.00	\$32,120.00	\$0.00	100.0%	\$32,120.00	100.0%
	Fund Type Total for 1997		СО	\$10,680.00	\$10,680.00	\$0.00	100.0%	\$10,680.00	100.0%
			CR	\$181,068.00	\$181,068.00	\$0.00	100.0%	\$181,068.00	100.0%
Total For 1997	Funds (CR+CC+CL)			\$181,068.00					
Total For 1997	Funds (CO)			\$10,680.00					
Funds Subgra	inted To CHDOS					Balance			
				Amount	Amount	to	%	Amount	%
Fiscal Year	PJ Name	CHDO Name	Fund Type	Subgranted	Committed	Commit	Committed	Disbursed	Disbursed
1996	ST. LOUIS COUNTY	ARROWHEAD ECONOMIC OPPORTUNITY	CR	\$138,250.00	\$138,250.00	\$0.00	100.0%	\$138,250.00	100.0%
	Fund Type Total for 1996		CR	\$138,250.00	\$138,250.00	\$0.00	100.0%	\$138,250.00	100.0%
Total For 1996	Funds (CR+CC+CL)			\$138,250.00					
	Funds (CO)			\$0.00					



Total For 1993 Funds (CO)

U.S. Department of Housing and Urban Development Office of Community Planning and Development Integrated Disbursement and Information System PR 25 - Status of CHDO Funds by Fiscal Year Report

DATE: 07-12-23 TIME:

10:56 PAGE: 12

{Prompted Grantee} = 49147:ST. LOUIS COUNTY

Funds Subgran	ited To CHDOS					Balance			
				Amount	Amount	to	%	Amount	%
Fiscal Year	PJ Name	CHDO Name	Fund Type	Subgranted	Committed	Commit	Committed	Disbursed	Disbursed
1995	ST. LOUIS COUNTY	ARROWHEAD ECONOMIC OPPORTUNITY	CR	\$150,000.00	\$150,000.00	\$0.00	100.0%	\$150,000.00	100.0%
		CENTER CITY HOUSING CORP	CR	\$73,500.00	\$73,500.00	\$0.00	100.0%	\$73,500.00	100.0%
		KOOTASCA COMMUNITY ACTION, INC.	CR	\$103,500.00	\$103,500.00	\$0.00	100.0%	\$103,500.00	100.0%
		ONE ROOF COMMUNITY HOUSING/NORTHERN COMMUNITIES LAND TRUST	CR	\$50,000.00	\$50,000.00	\$0.00	100.0%	\$50,000.00	100.0%
	Fund Type Total for 1995		CR	\$377,000.00	\$377,000.00	\$0.00	100.0%	\$377,000.00	100.0%
Total For 1995 I	Funds (CR+CC+CL)			\$377,000.00					
Total For 1995 I	Funds (CO)			\$0.00					
Funds Subgran	ited To CHDOS					Balance			
				Amount	Amount	to	%	Amount	%
Fiscal Year	PJ Name	CHDO Name	Fund Type	Subgranted	Committed	Commit	Committed	Disbursed	Disbursed
1994	ST. LOUIS COUNTY	ARROWHEAD ECONOMIC OPPORTUNITY	CR	\$63,548.00	\$63,548.00	\$0.00	100.0%	\$63,548.00	100.0%
		CENTER CITY HOUSING CORP	CR	\$35,000.00	\$35,000.00	\$0.00	100.0%	\$35,000.00	100.0%
		KOOTASCA COMMUNITY ACTION, INC.	CR	\$75,977.00	\$75,977.00	\$0.00	100.0%	\$75,977.00	100.0%
		LIFE HOUSE	CR	\$8,582.00	\$8,582.00	\$0.00	100.0%	\$8,582.00	100.0%
	Fund Type Total for 1994		CR	\$183,107.00	\$183,107.00	\$0.00	100.0%	\$183,107.00	100.0%
Total For 1994 I	Funds (CR+CC+CL)			\$183,107.00					
Total For 1994 I	Funds (CO)			\$0.00					
Funds Subgran	ited To CHDOS					Balance			
				Amount	Amount	to	%	Amount	%
Fiscal Year	PJ Name	CHDO Name	Fund Type	Subgranted	Committed	Commit	Committed	Disbursed	Disbursed
1993	ST. LOUIS COUNTY	ARROWHEAD ECONOMIC OPPORTUNITY	CR	\$77,106.00	\$77,106.00	\$0.00	100.0%	\$77,106.00	100.0%
		LIFE HOUSE	CR	\$95,184.00	\$95,184.00	\$0.00	100.0%	\$95,184.00	100.0%
	Fund Type Total for 1993		CR	\$172,290.00	\$172,290.00	\$0.00	100.0%	\$172,290.00	100.0%
Total For 1993 I	Funds (CR+CC+CL)			\$172,290.00					

\$0.00



U.S. Department of Housing and Urban Development Office of Community Planning and Development Integrated Disbursement and Information System PR 25 - Status of CHDO Funds by Fiscal Year Report

DATE: TIME:

10:56

07-12-23

PAGE: 13

{Prompted Grantee} = 49147:ST. LOUIS COUNTY

Funds Subgrant	ed To CHDOS		·	Balance					
				Amount	Amount	to	%	Amount	%
Fiscal Year	PJ Name	CHDO Name	Fund Type	Subgranted	Committed	Commit	Committed	Disbursed	Disbursed
1992	ST. LOUIS COUNTY	ARROWHEAD ECONOMIC OPPORTUNITY	CR	\$12,894.00	\$12,894.00	\$0.00	100.0%	\$12,894.00	100.0%
		KOOTASCA COMMUNITY ACTION, INC.	CR	\$85,000.00	\$85,000.00	\$0.00	100.0%	\$85,000.00	100.0%
	Fund Type Total for 1992		CR	\$97,894.00	\$97,894.00	\$0.00	100.0%	\$97,894.00	100.0%
Total For 1992 F	unds (CR+CC+CL)			\$97,894.00					
Total For 1992 F	unds (CO)			\$0.00					
Total For All Yea	ars (Subgranted to CHDOS)			\$5,550,155.34				-	
Total For All Yea	ars (Not Subgranted to CHDOS)			\$653,839.40					
Grand Total			\$6,203,994.74						



PART I: SUMMARY OF CDBG RESOURCES

Office of Community Planning and Development
U.S. Department of Housing and Urban Development
Integrated Disbursement and Information System

PR26 - CDBG Financial Summary Report

Program Year 2022

ST. LOUIS COUNTY, MN

PART I: SUMMARY OF CDBG RESOURCES	
01 UNEXPENDED CDBG FUNDS AT END OF PREVIOUS PROGRAM YEAR	1,142,600.57
02 ENTITLEMENT GRANT	1,956,049.00
03 SURPLUS URBAN RENEWAL	0.00
04 SECTION 108 GUARANTEED LOAN FUNDS	0.00
05 CURRENT YEAR PROGRAM INCOME	57,857.00
05a CURRENT YEAR SECTION 108 PROGRAM INCOME (FOR SI TYPE)	0.00
06 FUNDS RETURNED TO THE LINE-OF-CREDIT	0.00
06a FUNDS RETURNED TO THE LOCAL CDBG ACCOUNT	0.00
07 ADJUSTMENT TO COMPUTE TOTAL AVAILABLE	0.00
08 TOTAL AVAILABLE (SUM, LINES 01-07)	3,156,506.57
PART II: SUMMARY OF CDBG EXPENDITURES	
09 DISBURSEMENTS OTHER THAN SECTION 108 REPAYMENTS AND PLANNING/ADMINISTRATION	1,141,444.12
10 ADJUSTMENT TO COMPUTE TOTAL AMOUNT SUBJECT TO LOW/MOD BENEFIT	0.00
11 AMOUNT SUBJECT TO LOW/MOD BENEFIT (LINE 09 + LINE 10)	1,141,444.12
12 DISBURSED IN IDIS FOR PLANNING/ADMINISTRATION	485,936.60
13 DISBURSED IN IDIS FOR SECTION 108 REPAYMENTS	0.00
14 ADJUSTMENT TO COMPUTE TOTAL EXPENDITURES	0.00
15 TOTAL EXPENDITURES (SUM, LINES 11-14)	1,627,380.72
16 UNEXPENDED BALANCE (LINE 08 - LINE 15)	1,529,125.85
PART III: LOWMOD BENEFIT THIS REPORTING PERIOD	
17 EXPENDED FOR LOW/MOD HOUSING IN SPECIAL AREAS	0.00
18 EXPENDED FOR LOW/MOD MULTI-UNIT HOUSING	7,699.51
19 DISBURSED FOR OTHER LOW/MOD ACTIVITIES	1,133,744.61
20 ADJUSTMENT TO COMPUTE TOTAL LOW/MOD CREDIT	0.00
21 TOTAL LOW/MOD CREDIT (SUM, LINES 17-20)	1,141,444.12
22 PERCENT LOW/MOD CREDIT (LINE 21/LINE 11)	100.00%
LOW/MOD BENEFIT FOR MULTI-YEAR CERTIFICATIONS	
23 PROGRAM YEARS(PY) COVERED IN CERTIFICATION	PY: PY: PY:
24 CUMULATIVE NET EXPENDITURES SUBJECT TO LOW/MOD BENEFIT CALCULATION	0.00
25 CUMULATIVE EXPENDITURES BENEFITING LOW/MOD PERSONS	0.00
26 PERCENT BENEFIT TO LOW/MOD PERSONS (LINE 25/LINE 24)	0.00%
PART IV: PUBLIC SERVICE (PS) CAP CALCULATIONS	
27 DISBURSED IN IDIS FOR PUBLIC SERVICES	311,338.26
28 PS UNLIQUIDATED OBLIGATIONS AT END OF CURRENT PROGRAM YEAR	75,006.61
29 PS UNLIQUIDATED OBLIGATIONS AT END OF PREVIOUS PROGRAM YEAR	107,367.23
30 ADJUSTMENT TO COMPUTE TOTAL PS OBLIGATIONS	0.00
31 TOTAL PS OBLIGATIONS (LINE 27 + LINE 28 - LINE 29 + LINE 30)	278,977.64
32 ENTITLEMENT GRANT	1,956,049.00
33 PRIOR YEAR PROGRAM INCOME	40,134.98
34 ADJUSTMENT TO COMPUTE TOTAL SUBJECT TO PS CAP	0.00
35 TOTAL SUBJECT TO PS CAP (SUM, LINES 32-34)	1,996,183.98
36 PERCENT FUNDS OBLIGATED FOR PS ACTIVITIES (LINE 31/LINE 35)	13.98%
PART V: PLANNING AND ADMINISTRATION (PA) CAP	405.005.50
37 DISBURSED IN IDIS FOR PLANNING/ADMINISTRATION	485,936.60
38 PA UNLIQUIDATED OBLIGATIONS AT END OF CURRENT PROGRAM YEAR	0.00
39 PA UNLIQUIDATED OBLIGATIONS AT END OF PREVIOUS PROGRAM YEAR	0.00
40 ADJUSTMENT TO COMPUTE TOTAL PA OBLIGATIONS	0.00
41 TOTAL PA OBLIGATIONS (LINE 37 + LINE 38 - LINE 39 +LINE 40)	485,936.60
42 ENTITLEMENT GRANT	1,956,049.00
43 CURRENT YEAR PROGRAM INCOME	57,857.00
44 ADJUSTMENT TO COMPUTE TOTAL SUBJECT TO PA CAP	0.00
45 TOTAL SUBJECT TO PA CAP (SUM, LINES 42-44)	2,013,906.00
46 PERCENT FUNDS OBLIGATED FOR PA ACTIVITIES (LINE 41/LINE 45)	24.13%



Office of Community Planning and Development U.S. Department of Housing and Urban Development Integrated Disbursement and Information System PR26 - CDBG Financial Summary Report

Program Year 2022

DATE: 07-12-23 TIME: 10:53 PAGE: 2

ST. LOUIS COUNTY, MN

LINE 17 DETAIL: ACTIVITIES TO CONSIDER IN DETERMINING THE AMOUNT TO ENTER ON LINE 17

No data returned for this view. This might be because the applied filter excludes all data.

LINE 18 DETAIL: ACTIVITIES TO CONSIDER IN DETERMINING THE AMOUNT TO ENTER ON LINE 18

Plan Year	IDIS Project	IDIS	Activity	Activity Name	Matrix Code	National Objective	Drawn Amount
2020	10	3413		Vermilion Housing Corporation - Rental Rehabilitation	14B	LMH _	\$7,699.51
					14B	Matrix Code	\$7,699.51
Total						_	\$7,699.51

LINE 19 DETAIL: ACTIVITIES INCLUDED IN THE COMPUTATION OF LINE 19

Plan Year	IDIS Project	IDIS Activity	Voucher Number	Activity Name	Matrix Code	National Objective	Drawn Amount
2022	6	3614	6727942	NSLC - Habitat Building Program	01	LMH	\$2,500.00
					01	Matrix Code	\$2,500.00
2022	9	3617	6730245	City of Buhl - Buhl/Kinney Senior Center Improvements	03A	LMC	\$48,000.00
					03A	Matrix Code	\$48,000.00
2021	8	3558	6741994	EAST RANGE DEVELOPMENTAL ACHIEVEMENT CENTER - SITE SAFETY IMPROVEMENTS	03B	LMC	\$35,000.00
					03B	Matrix Code	\$35,000.00
2021	18	3568	6730245	CITY OF MT IRON - SEWER PHASE 3 INFRASTRUCTURE	03J	LMA	\$50,000.00
2022	12	3620	6730245	Township of Breitung - Infrastructure	03J	LMA	\$10,800.00
2022	13	3621	6734141	City of Ely - Wastewater Treatment Facility Improvements	03J	LMA	\$140,000.00
2022	14	3622	6727942	City of Eveleth - Infrastructure	03J	LMA	\$100,000.00
2022	16	3624	6723383	City of Hibbing - Infrastructure	03J	LMA	\$150,000.00
2022	17	3625	6727942	Hibbing Public Utilities Commission - Infrastructure	03J	LMA	\$77,000.00
					033	Matrix Code	\$527,800.00
2021	21	3571	6634398	AEOA - HOMELESS SHELTER OPERATION	03T	LMC	\$3,359.39
2021	21	3571	6661788	AEOA - HOMELESS SHELTER OPERATION	03T	LMC	\$11,128.36
2021	21	3571	6671521	AEOA - HOMELESS SHELTER OPERATION	03T	LMC	\$7,356.11
2021	21	3571	6686272	AEOA - HOMELESS SHELTER OPERATION	03T	LMC	\$1,804.18
2021	21	3571	6691866	AEOA - HOMELESS SHELTER OPERATION	03T	LMC	\$2,053.52
2021	27	3577	6661788	RANGE TRANSITIONAL HOUSING - TRANSITIONAL & PERMANENT HOUSING PROGRAMS	03T	LMC	\$9,209.11
2022	22	3630	6716342	Arrowhead Economic Opportunity Agency - Homeless Shelter Operations	03T	LMC	\$2,060.31
2022	22	3630	6723383	Arrowhead Economic Opportunity Agency - Homeless Shelter Operations	03T	LMC	\$1,271.69
2022	22	3630	6741994	Arrowhead Economic Opportunity Agency - Homeless Shelter Operations	03T	LMC	\$1,071.84
2022	22	3630	6749310	Arrowhead Economic Opportunity Agency - Homeless Shelter Operations	03T	LMC	\$4,018.73
2022	22	3630	6759528	Arrowhead Economic Opportunity Agency - Homeless Shelter Operations	03T	LMC	\$2,547.76
2022	27	3635	6706844	Range Transitional Housing - Transitional & Permanent Housing Program	03T	LMC	\$8,353.25
2022	27	3635	6723383	Range Transitional Housing - Transitional & Permanent Housing Program	03T	LMC	\$14,197.75
2022	27	3635	6759528	Range Transitional Housing - Transitional & Permanent Housing Program	03T	LMC	\$11,095.71
					03T	Matrix Code	\$79,527.71
2021	24	3574	6661788	LEGAL AID SERVIE OF NE MN - HOUSING COUNSELING, INFORMATION, & LITIGATION PROJECT	05C	LMC	\$8,022.50
2022	24	3632	6706844	Legal Aid Service of NE Minnesota - Housing Counseling, Information & Litigation Project	05C	LMC	\$11,491.02
2022	24	3632	6723383	Legal Aid Service of NE Minnesota - Housing Counseling, Information & Litigation Project	05C	LMC	\$11,055.57
2022	24	3632	6759528	Legal Aid Service of NE Minnesota - Housing Counseling, Information & Litigation Project	05C	LMC	\$8,254.84
					05C	Matrix Code	\$38,823.93
2021	22	3572	6634398	AEOA - HOMELESS YOUTH SERVICES	05D	LMC	\$1,347.61
2021	22	3572	6661788	AEOA - HOMELESS YOUTH SERVICES	05D	LMC	\$3,590.95
2021	22	3572	6686272	AEOA - HOMELESS YOUTH SERVICES	05D	LMC	\$2,638.93
2022	23	3631	6716342	Arrowhead Economic Opportunity Agency - Homeless Youth Services	05D	LMC	\$5,208.49
2022	23	3631	6723383	Arrowhead Economic Opportunity Agency - Homeless Youth Services	05D	LMC	\$162.48
2022	23	3631	6741994	Arrowhead Economic Opportunity Agency - Homeless Youth Services	05D	LMC	\$2,204.02
2022	23	3631	6749310	Arrowhead Economic Opportunity Agency - Homeless Youth Services	05D	LMC	\$5,658.69
2022	23	3631	6759528	Arrowhead Economic Opportunity Agency - Homeless Youth Services	05D	LMC	\$2,125.78
				, , , ,	05D	Matrix Code	\$22,936.95
2021	23	3573	6700369	HIBBING HRA - MOVING TO WORK PROGRAM	05E	LMC	\$6,730.60
					05E	Matrix Code	\$6,730.60
2021	20	3570	6661788	ADVOCATES FOR FAMILY PEACE - CHILDREN & DOMESTIC VIOLENCE PREVENTION & INTERVENTION	05G	LMC	\$3,962.99
2021	20	3570	6700369	ADVOCATES FOR FAMILY PEACE - CHILDREN & DOMESTIC VIOLENCE PREVENTION & INTERVENTION	05G	LMC	\$6,162.98
2022	21	3629	6730245	Advocates for Family Peace - Children & Domestic Violence Prevention & Intervention	05G	LMC	\$6,715.66
			3,332 13	The second of th	05G	Matrix Code	\$16,841.63
2022	8	3616	6706844	SOAR Career Solutions - Living Wage Employment Services	05H	LMC	\$10,013.49
2022	8	3616	6710956	SOAR Career Solutions - Living Wage Employment Services SOAR Career Solutions - Living Wage Employment Services	05H	LMC	\$2,038.22
2022	J	3010	0710930	South Carea Soldwin Living Wage Employment Sci Vices	0311	Line	Ψ 2,030.22



DATE:

TIME:

PAGE:

07-12-23

10:53

3

Program Year 2022

ST. LOUIS COUNTY, MN

Plan Year	IDIS Project	IDIS Activity	Voucher Number	Activity Name	Matrix Code	National Objective	Drawn Amount
2022	8	3616	6723383	SOAR Career Solutions - Living Wage Employment Services	05H	LMC	\$3,290.00
2022	8	3616	6741994	SOAR Career Solutions - Living Wage Employment Services	05H	LMC	\$2,462.01
2022	8	3616	6759528	SOAR Career Solutions - Living Wage Employment Services	05H	LMC	\$1,173.92
					05H	Matrix Code	\$18,977.64
2022	31	3639	6716342	United Way of Northeastern MN - Buddy Backpacks Program	05L	LMC	\$18,000.00
					05L	Matrix Code	\$18,000.00
2022	25	3633	6717177	Project Care Free Clinic - Clinic Operations	05M	LMC	\$15,000.00
					05M	Matrix Code	\$15,000.00
2021	30	3580	6700369	SEXUAL ASSAULT PROGRAM OF NORTHERN SLC - YOUTH OUTREACH SERVICES	05N	LMC	\$23,000.00
2022	30	3638	6730245	Sexual Assault Program of Northern St Louis County - Youth Outreach Services	05N	LMC	\$17,942.91
					05N	Matrix Code	\$40,942.91
2021	28	3578	6686272	SALVATION ARMY HIBBING - MELTING POTS MEALS PROGRAM	05W	LMC	\$14,542.87
2021	28	3578	6700369	SALVATION ARMY HIBBING - MELTING POTS MEALS PROGRAM	05W	LMC	\$2,457.13
2022	26	3634	6727942	Quad City Food Shelf - AEOA - Food Shelf Operations	05W	LMC	\$8,940.00
2022	26	3634	6759528	Quad City Food Shelf - AEOA - Food Shelf Operations	05W	LMC	\$3,640.00
2022	28	3636	6723383	The Salvation Army - Hibbing - Melting Pot Meals Program	05W	LMC	\$17,000.00
2022	29	3637	6716342	The Salvation Army - Virginia - Virginia Supper Club	05W	LMC	\$6,976.89
					05W	Matrix Code	\$53,556.89
2021	1	3551	6656084	ACCESS NORTH CENTER FOR INDEPENDENT LIVING OF NE MN - AGING IN PLACE	14A	LMH	\$146.26
2021	2	3552	6634398	AEOA - SINGLE FAMILY REHAB LOAN PROGRAM	14A	LMH	\$17,105.59
2021	2	3552	6650553	AEOA - SINGLE FAMILY REHAB LOAN PROGRAM	14A	LMH	\$27,153.99
2021	2	3552	6671521	AEOA - SINGLE FAMILY REHAB LOAN PROGRAM	14A	LMH	\$28,683.85
2021	2	3552	6686272	AEOA - SINGLE FAMILY REHAB LOAN PROGRAM	14A	LMH	\$4,148.23
2021	2	3552	6700369	AEOA - SINGLE FAMILY REHAB LOAN PROGRAM	14A	LMH	\$169.92
2021	2	3552	6706844	AEOA - SINGLE FAMILY REHAB LOAN PROGRAM	14A	LMH	\$18,187.55
2021	2	3552	6716342	AEOA - SINGLE FAMILY REHAB LOAN PROGRAM	14A	LMH	\$1,203.29
2021	2	3552	6723383	AEOA - SINGLE FAMILY REHAB LOAN PROGRAM	14A	LMH	\$4,462.66
2021	2	3552	6741994	AEOA - SINGLE FAMILY REHAB LOAN PROGRAM	14A	LMH	\$4,379.75
2021	2	3552	6759528	AEOA - SINGLE FAMILY REHAB LOAN PROGRAM	14A	LMH	\$18,617.00
2022	1	3609	6727942	Access North - Aging in Place	14A	LMH _	\$7,352.56
					14A	Matrix Code	\$131,610.65
2022	3	3611	6723383	Chisholm HRA - Sunny Slope and Maple View Rehabilitation	14C	LMH	\$32,495.70
					14C	Matrix Code	\$32,495.70
2021	4	3554	6686272	ONE ROOF COMMUNITY HOUSING - ACQUISITION - REHAB - RESALE PROJECT	14G	LMH	\$25,000.00
					14G	Matrix Code	\$25,000.00
2022	7	3615	6727942	Entrepreneur Fund - Microenterprise Business Assistance	18C	LMCMC	\$13,333.33
2022	7	3615	6759528	Entrepreneur Fund - Microenterprise Business Assistance	18C	LMCMC	\$6,666.67
					18C	Matrix Code	\$20,000.00
Total						_	\$1,133,744.61

LINE 27 DETAIL: ACTIVITIES INCLUDED IN THE COMPUTATION OF LINE 27

Activity to

Plan Year	IDIS Project	IDIS Activity	Voucher Number		Activity Name	Grant Number	Fund Type	Matrix Code	National Objective	
				to Coronavirus						Drawn Amount
2021	21	3571	6634398	No	AEOA - HOMELESS SHELTER OPERATION	B21UC270005	EN	03T	LMC	\$3,359.39
2021	21	3571	6661788	No	AEOA - HOMELESS SHELTER OPERATION	B21UC270005	EN	03T	LMC	\$11,128.36
2021	21	3571	6671521	No	AEOA - HOMELESS SHELTER OPERATION	B21UC270005	EN	03T	LMC	\$7,356.11
2021	21	3571	6686272	No	AEOA - HOMELESS SHELTER OPERATION	B21UC270005	EN	03T	LMC	\$1,804.18
2021	21	3571	6691866	No	AEOA - HOMELESS SHELTER OPERATION	B21UC270005	EN	03T	LMC	\$2,053.52
2021	27	3577	6661788	No	RANGE TRANSITIONAL HOUSING - TRANSITIONAL & PERMANENT HOUSING PROGRAMS	B21UC270005	EN	03T	LMC	\$9,209.11
2022	22	3630	6716342	No	Arrowhead Economic Opportunity Agency - Homeless Shelter Operations	B22UC270005	EN	03T	LMC	\$2,060.31
2022	22	3630	6723383	No	Arrowhead Economic Opportunity Agency - Homeless Shelter Operations	B22UC270005	EN	03T	LMC	\$1,271.69
2022	22	3630	6741994	No	Arrowhead Economic Opportunity Agency - Homeless Shelter Operations	B22UC270005	EN	03T	LMC	\$1,071.84
2022	22	3630	6749310	No	Arrowhead Economic Opportunity Agency - Homeless Shelter Operations	B22UC270005	EN	03T	LMC	\$4,018.73
2022	22	3630	6759528	No	Arrowhead Economic Opportunity Agency - Homeless Shelter Operations	B22UC270005	EN	03T	LMC	\$2,547.76
2022	27	3635	6706844	No	Range Transitional Housing - Transitional & Permanent Housing Program	B22UC270005	EN	03T	LMC	\$8,353.25
2022	27	3635	6723383	No	Range Transitional Housing - Transitional & Permanent Housing Program	B22UC270005	EN	03T	LMC	\$14,197.75
2022	27	3635	6759528	No	Range Transitional Housing - Transitional & Permanent Housing Program	B22UC270005	EN	03T	LMC	\$11,095.71
								03T	Matrix Code	\$79,527.71
2021	24	3574	6661788	No	LEGAL AID SERVIE OF NE MN - HOUSING COUNSELING, INFORMATION, & LITIGATION PROJECT	B21UC270005	EN	05C	LMC	\$8,022.50
2022	24	3632	6706844	No	Legal Aid Service of NE Minnesota - Housing Counseling, Information $\&$ Litigation Project	B22UC270005	EN	05C	LMC	\$11,491.02



Activity to

Office of Community Planning and Development U.S. Department of Housing and Urban Development Integrated Disbursement and Information System PR26 - CDBG Financial Summary Report

DATE:

TIME:

PAGE:

07-12-23

10:53

4

Program Year 2022

ST. LOUIS COUNTY, MN

prevent Plan IDIS IDIS and respond Activity Name Matrix National Voucher Fund **Grant Number** Project Activity Number Type Code Objective Year Coronavirus **Drawn Amount** 2022 24 3632 6723383 No Legal Aid Service of NE Minnesota - Housing Counseling, Information & B22UC270005 ΕN 05C LMC \$11,055.57 Litigation Project 2022 No Legal Aid Service of NE Minnesota - Housing Counseling, Information & B22UC270005 ΕN 24 3632 6759528 05C LMC \$8,254.84 Litigation Project 05C **Matrix Code** \$38,823.93 No AEOA - HOMELESS YOUTH SERVICES B21UC270005 ΕN 2021 22 3572 6634398 05D LMC \$1.347.61 2021 22 3572 6661788 No AEOA - HOMELESS YOUTH SERVICES B21UC270005 ΕN 05D LMC \$3,590.95 2021 22 3572 6686272 No AEOA - HOMELESS YOUTH SERVICES B21UC270005 ΕN 05D LMC \$2,638.93 2022 23 3631 6716342 No Arrowhead Economic Opportunity Agency - Homeless Youth Services B22UC270005 ΕN 05D LMC \$5,208.49 B22UC270005 ΕN 2022 23 3631 6723383 No Arrowhead Economic Opportunity Agency - Homeless Youth Services 05D LMC \$162.48 B22UC270005 No ΕN LMC \$2,204,02 2022 23 3631 6741994 Arrowhead Economic Opportunity Agency - Homeless Youth Services 05D 2022 23 3631 6749310 No Arrowhead Economic Opportunity Agency - Homeless Youth Services B22UC270005 ΕN 05D LMC \$5,658.69 23 No B22UC270005 ΕN \$2,125,78 2022 3631 6759528 Arrowhead Economic Opportunity Agency - Homeless Youth Services 05D LMC **Matrix Code** \$22,936.95 05D 23 3573 6700369 Nο HIBBING HRA - MOVING TO WORK PROGRAM B21UC270005 ΕN \$6,730,60 2021 05E IMC 05E **Matrix Code** \$6,730,60 B21UC270005 FΝ 2021 20 3570 6661788 No ADVOCATES FOR FAMILY PEACE - CHILDREN & DOMESTIC VIOLENCE 05G LMC \$3,962.99 PREVENTION & INTERVENTION 2021 6700369 No ADVOCATES FOR FAMILY PEACE - CHILDREN & DOMESTIC VIOLENCE B21UC270005 ΕN 05G LMC 20 3570 \$6,162.98 PREVENTION & INTERVENTION 2022 21 3629 6730245 No Advocates for Family Peace - Children & Domestic Violence Prevention & B22UC270005 ΕN 05G LMC \$6,715,66 05G **Matrix Code** \$16,841.63 B22UC270005 2022 8 3616 6706844 No SOAR Career Solutions - Living Wage Employment Services ΕN 05H LMC \$10,013.49 B22UC270005 2022 8 3616 6710956 No SOAR Career Solutions - Living Wage Employment Services ΕN 05H LMC \$2.038.22 6723383 No B22UC270005 ΕN \$3,290.00 2022 8 3616 SOAR Career Solutions - Living Wage Employment Services 05H LMC No B22UC270005 ΕN \$2,462.01 2022 3616 6741994 SOAR Career Solutions - Living Wage Employment Services 05H LMC 8 2022 8 3616 6759528 No SOAR Career Solutions - Living Wage Employment Services B22UC270005 ΕN 05H LMC \$1,173.92 05H **Matrix Code** \$18,977.64 6716342 No United Way of Northeastern MN - Buddy Backpacks Program B22UC270005 ΕN \$18,000.00 2022 31 3639 05L LMC \$18,000.00 05L **Matrix Code** B22UC270005 ΕN 2022 25 3633 6717177 No Project Care Free Clinic - Clinic Operations 05M LMC \$15,000.00 05M **Matrix Code** \$15,000.00 30 3580 6700369 No SEXUAL ASSAULT PROGRAM OF NORTHERN SLC - YOUTH OUTREACH B21UC270005 ΕN 2021 05N LMC \$23,000.00 SERVICES 2022 30 3638 6730245 No Sexual Assault Program of Northern St Louis County - Youth Outreach B22UC270005 ΕN 05N IMC \$17,942.91 Services 05N **Matrix Code** \$40,942.91 No SALVATION ARMY HIBBING - MELTING POTS MEALS PROGRAM B21UC270005 ΕN 2021 28 3578 6686272 05W LMC \$14.542.87 2021 28 3578 6700369 Νo SALVATION ARMY HIBBING - MELTING POTS MEALS PROGRAM B21UC270005 ΕN 05W LMC \$2,457.13 6727942 No B22UC270005 ΕN \$8,940.00 2022 26 3634 Ouad City Food Shelf - AEOA - Food Shelf Operations 05W LMC 2022 26 3634 6759528 No Quad City Food Shelf - AEOA - Food Shelf Operations B22UC270005 FΝ 05W LMC \$3.640.00 2022 28 3636 6723383 No The Salvation Army - Hibbing - Melting Pot Meals Program B22UC270005 ΕN 05W LMC \$17,000.00 B22UC270005 FΝ \$6.976.89 2022 29 3637 6716342 Nο The Salvation Army - Virginia - Virginia Supper Club 05W IMC 05W Matrix Code \$53,556.89 No Activity to prevent, prepare for, and respond to Coronavirus \$311,338.26 Total \$311,338.26

LINE 37 DETAIL: ACTIVITIES INCLUDED IN THE COMPUTATION OF LINE 37

Plan Year	IDIS Project	IDIS Activity	Voucher Number	Activity Name	Matrix Code	National Objective	Drawn Amount
2020	32	3461	6634398	St Louis County - Administration 2020	21A		\$6,486.90
2021	31	3581	6634398	ST LOUIS COUNTY CDBG ADMINISTRATION 2021	21A		\$69,289.52
2021	31	3581	6656084	ST LOUIS COUNTY CDBG ADMINISTRATION 2021	21A		\$98,272.09
2021	31	3581	6700369	ST LOUIS COUNTY CDBG ADMINISTRATION 2021	21A		\$115,563.71
2021	31	3581	6728031	ST LOUIS COUNTY CDBG ADMINISTRATION 2021	21A		\$87,501.89
2021	31	3581	6761187	ST LOUIS COUNTY CDBG ADMINISTRATION 2021	21A		\$31,757.79
2022	32	3640	6761187	St Louis County - General Administration - 2022	21A		\$77,064.70
					21A	Matrix Code	\$485,936.60
Total							\$485,936.60



ST. LOUIS COUNTY, MN

DATE: 07-12-23 TIME: PAGE:

11:00 1

15.57%

21 PERCENT OF FUNDS DISBURSED FOR PA ACTIVITIES (LINE 19/LINE 20)

PART I: SUMMARY OF CDBG-CV RESOURCES	
01 CDBG-CV GRANT	1,821,377.00
02 FUNDS RETURNED TO THE LINE-OF-CREDIT	0.00
03 FUNDS RETURNED TO THE LOCAL CDBG ACCOUNT	0.00
04 TOTAL CDBG-CV FUNDS AWARDED	1,821,377.00
PART II: SUMMARY OF CDBG-CV EXPENDITURES	
05 DISBURSEMENTS OTHER THAN SECTION 108 REPAYMENTS AND PLANNING/ADMINISTRATION	1,335,754.22
06 DISBURSED IN IDIS FOR PLANNING/ADMINISTRATION	283,678 . 62
07 DISBURSED IN IDIS FOR SECTION 108 REPAYMENTS	0.00
08 TOTAL EXPENDITURES (SUM, LINES 05 - 07)	1,619,432.84
09 UNEXPENDED BALANCE (LINE 04 - LINE8)	201,944.16
PART III: LOWMOD BENEFIT FOR THE CDBG-CV GRANT	
10 EXPENDED FOR LOW/MOD HOUSING IN SPECIAL AREAS	0.00
11 EXPENDED FOR LOW/MOD MULTI-UNIT HOUSING	69,000.00
12 DISBURSED FOR OTHER LOW/MOD ACTIVITIES	1,266,754.22
13 TOTAL LOW/MOD CREDIT (SUM, LINES 10 - 12)	1,335,754.22
14 AMOUNT SUBJECT TO LOW/MOD BENEFIT (LINE 05)	1,335,754.22
15 PERCENT LOW/MOD CREDIT (LINE 13/LINE 14)	100.00%
PART IV: PUBLIC SERVICE (PS) CALCULATIONS	
16 DISBURSED IN IDIS FOR PUBLIC SERVICES	773,897.97
17 CDBG-CV GRANT	1,821,377.00
18 PERCENT OF FUNDS DISBURSED FOR PS ACTIVITIES (LINE 16/LINE 17)	42.49%
PART V: PLANNING AND ADMINISTRATION (PA) CAP	
19 DISBURSED IN IDIS FOR PLANNING/ADMINISTRATION	283,678.62
20 CDBG-CV GRANT	1,821,377.00



DATE: 07-12-23 TIME: 11:00 PAGE: 2

ST. LOUIS COUNTY, MN

LINE 10 DETAIL: ACTIVITIES TO CONSIDER IN DETERMINING THE AMOUNT TO ENTER ON LINE 10

No data returned for this view. This might be because the applied filter excludes all data.

LINE 11 DETAIL: ACTIVITIES TO CONSIDER IN DETERMINING THE AMOUNT TO ENTER ON LINE 11

Plan Year	IDIS Project	IDIS Activity	Activity Name	Matrix Code	National Objective	Drawn Amount
2020	38	3470	CV - Chisholm HRA COVID-19 Improvements (2020)	14C	LMH	\$45,000.00
	39	3471	CV - Cook HRA COVIDo-19 Project (2020)	14C	LMH	\$24,000.00
Total						\$69,000.00

LINE 12 DETAIL: ACTIVITIES INCLUDED IN THE COMPUTATION OF LINE 12

Plan Year	IDIS Project	IDIS Activity	Voucher Number	Activity Name	Matrix Code	National Objective	Drawn Amount
2020	37	3469	6443744	CV - AEOA: CV-Maintenance Rehabilitation (2020)	14A	LMH	\$1,000.30
			6471700	CV - AEOA: CV-Maintenance Rehabilitation (2020)	14A	LMH	\$300.00
			6483925	CV - AEOA: CV-Maintenance Rehabilitation (2020)	14A	LMH	\$4,600.00
			6487751	CV - AEOA: CV-Maintenance Rehabilitation (2020)	14A	LMH	\$1,015.00
			6496481	CV - AEOA: CV-Maintenance Rehabilitation (2020)	14A	LMH	\$971.24
			6504416	CV - AEOA: CV-Maintenance Rehabilitation (2020)	14A	LMH	\$12,531.01
			6511877	CV - AEOA: CV-Maintenance Rehabilitation (2020)	14A	LMH	\$87.94
			6520519	CV - AEOA: CV-Maintenance Rehabilitation (2020)	14A	LMH	\$1,170.00
			6536971	CV - AEOA: CV-Maintenance Rehabilitation (2020)	14A	LMH	\$10,480.00
			6579498	CV - AEOA: CV-Maintenance Rehabilitation (2020)	14A	LMH	\$6,621.00
			6592531	CV - AEOA: CV-Maintenance Rehabilitation (2020)	14A	LMH	\$1,223.51
	40	3472	6436149	CV - Entrepreneur Fund: Small Business Grants (2020)	18C	LMCMC	\$5,000.00
			6454248	CV - Entrepreneur Fund: Small Business Grants (2020)	18C	LMCMC	\$5,000.00
			6483925	CV - Entrepreneur Fund: Small Business Grants (2020)	18C	LMCMC	\$16,984.00
			6511877	CV - Entrepreneur Fund: Small Business Grants (2020)	18C	LMCMC	\$23,016.00
	41	3473	6520519	CV - Northland Foundation: Emergency Child Care Grant (2020)	18C	LMCMC	\$25,000.00
	42	3474	6432223	CV - SOAR Career Solutions: Computer Support Specialist Job Training (2020)	05H	LMC	\$738.91
			6443744	CV - SOAR Career Solutions: Computer Support Specialist Job Training (2020)	05H	LMC	\$568.55
			6452233	CV - SOAR Career Solutions: Computer Support Specialist Job Training (2020)	05H	LMC	\$852.75
			6471700	CV - SOAR Career Solutions: Computer Support Specialist Job Training (2020)	05H	LMC	\$339.79
			6479078	CV - SOAR Career Solutions: Computer Support Specialist Job Training (2020)	05H	LMC	\$10,870.00
			6496481	CV - SOAR Career Solutions: Computer Support Specialist Job Training (2020)	05H	LMC	\$11,630.00
	43	3475	6552016	CV - Buhl: Emergency Medical Services Building Upgrades (2020)	03O	LMA	\$45,000.00
	44	3476	6456544	CV - Advocates for Family Peace: Temporary Housing Support (2020)	05G	LMC	\$1,800.00
			6587722	CV - Advocates for Family Peace: Temporary Housing Support (2020)	05G	LMC	\$1,750.00
			6597427	CV - Advocates for Family Peace: Temporary Housing Support (2020)	05G	LMC	\$3,628.00
			6621775	CV - Advocates for Family Peace: Temporary Housing Support (2020)	05G	LMC	\$2,150.00
			6661796	CV - Advocates for Family Peace: Temporary Housing Support (2020)	05G	LMC	\$600.00
			6700378	CV - Advocates for Family Peace: Temporary Housing Support (2020)	05G	LMC	\$72.00
	45	3477	6471700	CV - AEOA: Local Food Relief (2020)	05W	LMC	\$15,000.00
	46	3478	6452233	CV - AEOA Homeless Shelter Operations (2020)	03T	LMC	\$18,247.43
			6471700	CV - AEOA Homeless Shelter Operations (2020)	03T	LMC	\$2,363.00
			6474007	CV - AEOA Homeless Shelter Operations (2020)	03T	LMC	\$2,509.65
			6483925	CV - AEOA Homeless Shelter Operations (2020)	03T	LMC	\$3,624.49



DATE: TIME: PAGE: 07-12-23 11:00

3

ST. LOUIS COUNTY, MN

2020 46	5	3478	6496481	CV - AEOA Homeless Shelter Operations (2020)	03T	LMC	Ø4 000 00
				/	001	LIVIC	\$1,299.00
			6511877	CV - AEOA Homeless Shelter Operations (2020)	03T	LMC	\$78.78
			6528976	CV - AEOA Homeless Shelter Operations (2020)	03T	LMC	\$488.09
			6536971	CV - AEOA Homeless Shelter Operations (2020)	03T	LMC	\$92.47
			6544302	CV - AEOA Homeless Shelter Operations (2020)	03T	LMC	\$171.79
			6579498	CV - AEOA Homeless Shelter Operations (2020)	03T	LMC	\$418.10
				CV - AEOA Homeless Shelter Operations (2020)	03T	LMC	\$1,707 . 20
47	•	3479		CV - East Range DAC: PPE (2020)	05B	LMC	\$6,558 . 43
			6471700	CV - East Range DAC: PPE (2020)	05B	LMC	\$941.57
48	3	3480		CV - Floodwood Services and Training: PPE (2020)	05B	LMC	\$7,407.20
			6483925	CV - Floodwood Services and Training: PPE (2020)	05B	LMC	\$11,472.54
				CV - Floodwood Services and Training: PPE (2020)	05B	LMC	\$6,120 . 26
49		3481	6432223	CV - Proctor Food Shelf: Freezer/Refrigerator (2020)	05W	LMC	\$1,500.00
50)	3482		CV - Quad City Food Shelf - AEOA: Food Shelf Operations (2020)	05W	LMC	\$9,076.68
			6483925	CV - Quad City Food Shelf - AEOA: Food Shelf Operations (2020)	05W	LMC	\$600.91
			6520519	CV - Quad City Food Shelf - AEOA: Food Shelf Operations (2020)	05W	LMC	\$275.95
			6600185	CV - Quad City Food Shelf - AEOA: Food Shelf Operations (2020)	05W	LMC	\$46.46
51		3483	6457892	Program (2020)	05W	LMC	\$7,706.80
			6496481	Program (2020)	05W	LMC	\$3,093.20
52	2	3484	6432223	, , , , ,	05W	LMC	\$4,999.97
			6456544	, 3 ()	05W	LMC	\$2,000.03
53	3	3485		CV - Sexual Assault Program of NE SLC: Child/Youth and Family Outreach (2020)	05N	LMC	\$5,353.92
			6511877	CV - Sexual Assault Program of NE SLC: Child/Youth and Family Outreach (2020)	05N	LMC	\$3,346.08
54	ļ	3486	6424679	CV - St. Louis County PHHS: Foster Care Technology Project (2020)	05N	LMC	\$14,720.00
			6432223		05N	LMC	\$3,037.93
			6536971	CV - St. Louis County PHHS: Foster Care Technology Project (2020)	05N	LMC	\$1,942 . 07
55	5	3487	6432223	CV - United Way of NE MN: Mortgage, Rent, and Utility Assistance (2020)	05Q	LMC	\$46,398.84
			6452233	CV - United Way of NE MN: Mortgage, Rent, and Utility Assistance (2020)	05Q	LMC	\$25,323.67
			6479078	CV - United Way of NE MN: Mortgage, Rent, and Utility Assistance (2020)	05Q	LMC	\$60,105.86
			6504416	CV - United Way of NE MN: Mortgage, Rent, and Utility Assistance (2020)	05Q	LMC	\$8,759.34
			6566497	CV - United Way of NE MN: Mortgage, Rent, and Utility Assistance (2020)	05Q	LMC	\$9,412.29
56	6	3488	6456544	CV - Virginia Fire Department: COVID-19 Equipment (2020)	05M	LMA	\$28,000.00
78	3	3530	6561379	CV2 - ACCESS NORTH CENTER RAMP PROJECT	14A	LMH	\$17,647.49
			6592535	CV2 - ACCESS NORTH CENTER RAMP PROJECT	14A	LMH	\$17,352.51
79)	3531	6528990	CV2 - NORTHEAST ENTREPRENEUR FUND COVID BUSINESS ASSISTANCE	18C	LMCMC	\$5,330.00
			6561379	CV2 - NORTHEAST ENTREPRENEUR FUND COVID BUSINESS ASSISTANCE	18C	LMCMC	\$7,500.00
			6587725	CV2 - NORTHEAST ENTREPRENEUR FUND COVID BUSINESS ASSISTANCE	18C	LMCMC	\$22,500.00
			6621781	CV2 - NORTHEAST ENTREPRENEUR FUND COVID BUSINESS ASSISTANCE	18C	LMCMC	\$14,670.00
80)	3532	6621781	CV2 - AURORA FOOD SHELF - AEOA	03E	LMC	\$2,175.00
			6686280	CV2 - AURORA FOOD SHELF - AEOA	03E	LMC	\$17,750.00
			6691885	CV2 - AURORA FOOD SHELF - AEOA	03E	LMC	\$33,923.60
				CV2 - AURORA FOOD SHELF - AEOA	03E	LMC	\$22,600 . 00
				CV2 - AURORA FOOD SHELF - AEOA	03E	LMC	\$14,701.40
81		3533		CV2 - CITY OF ORR - OLD CITY HALL IMPROVEMENTS	030	LMA	\$11,966.00
				CV2 - CITY OF ORR - OLD CITY HALL IMPROVEMENTS	030	LMA	\$8,095.00
			6727948		030	LMA	\$4,939.00
82	<u>?</u>	3534		CV2 - QUAD CITY FOOD SHELF - AEOA	03E	LMC	\$1,000.00
				CV2 - QUAD CITY FOOD SHELF - AEOA	03E	LMC	\$26,315.00
				CV2 - QUAD CITY FOOD SHELF - AEOA	03E	LMC	\$9,452.50
			6634406	CV2 - QUAD CITY FOOD SHELF - AEOA	03E	LMC	\$3,232.50



DATE: TIME: PAGE: 07-12-23 11:00 4

ST. LOUIS COUNTY, MN

Plan Year	IDIS Project	IDIS Activity	Voucher Number	Activity Name	Matrix Code	National Objective	Drawn Amount
2020	83	3535	6544310	CV2 - AEOA - LOCAL FOOD RELIEF EFFORTS	05W	LMC	\$3,259.70
			6561379	CV2 - AEOA - LOCAL FOOD RELIEF EFFORTS	05W	LMC	\$1,974.26
			6566505	CV2 - AEOA - LOCAL FOOD RELIEF EFFORTS	05W	LMC	\$914.44
				CV2 - AEOA - LOCAL FOOD RELIEF EFFORTS	05W	LMC	\$2,507.49
				CV2 - AEOA - LOCAL FOOD RELIEF EFFORTS	05W	LMC	\$10,070.44
			6634406		05W	LMC	\$24,359.67
	84	3536		CV2 - AEOA - TECHCONNECT	05Z	LMC	\$10,464.97
	0.5	0507	6634406	CV2 - AEOA - TECHCONNECT	05Z	LMC	\$14,628.03
	85	3537	6598633	CV2 - EAST RANGE DEVELOPMENT ACHIEVEMENT CENTER - RETURN TO WORK	05B	LMC	\$15,799.00
	86	3538	6584618	CV2 - FLOODWOOD SERVICES & TRAINING - SAFETY/PPE	05B	LMC	\$21,660.23
	0.7	0500	6634406		05B	LMC	\$3,839.77
	87	3539		CV2 - HIBBING HRA - MOVING TO WELLNESS COORDINATOR	05M	LMC	\$13,283.93
			6634406	CV2 - HIBBING HRA - MOVING TO WELLNESS COORDINATOR	05M	LMC	\$21,781.35
				CV2 - HIBBING HRA - MOVING TO WELLNESS COORDINATOR	05M	LMC	\$7,677 . 25
				CV2 - HIBBING HRA - MOVING TO WELLNESS COORDINATOR	05M	LMC LMC	\$8,560.19
	88	2540	6528990	CV2 - HIBBING HRA - MOVING TO WELLNESS COORDINATOR CV2 - IRON RANGE PARTNERSHIP FOR SUSTAINABILITY -	05M 05W	LMC	\$21,697 . 28
	00	3540		GARDEN			\$2,828.43
			6537004	CV2 - IRON RANGE PARTNERSHIP FOR SUSTAINABILITY - GARDEN	05W	LMC	\$1,706.25
			6561379	CV2 - IRON RANGE PARTNERSHIP FOR SUSTAINABILITY - GARDEN	05W	LMC	\$1,075.00
			6566505	CV2 - IRON RANGE PARTNERSHIP FOR SUSTAINABILITY - GARDEN	05W	LMC	\$100.00
			6579504	CV2 - IRON RANGE PARTNERSHIP FOR SUSTAINABILITY - GARDEN	05W	LMC	\$1,190.00
			6621781	CV2 - IRON RANGE PARTNERSHIP FOR SUSTAINABILITY - GARDEN	05W	LMC	\$747.00
			6656098	CV2 - IRON RANGE PARTNERSHIP FOR SUSTAINABILITY - GARDEN	05W	LMC	\$1,371.15
			6671533	CV2 - IRON RANGE PARTNERSHIP FOR SUSTAINABILITY - GARDEN	05W	LMC	\$3,156.25
			6686280	CV2 - IRON RANGE PARTNERSHIP FOR SUSTAINABILITY - GARDEN	05W	LMC	\$812.50
			6691885	CV2 - IRON RANGE PARTNERSHIP FOR SUSTAINABILITY - GARDEN	05W	LMC	\$1,018.75
			6700380	CV2 - IRON RANGE PARTNERSHIP FOR SUSTAINABILITY - GARDEN	05W	LMC	\$4,514.67
	89	3541	6528990	CV2 - PROJECT CARE FREE CLINIC - MEDICAL CARE	05M	LMC	\$10,000.00
	90	3542	6608908	CV2 - SALVATION ARMY HIBBING - FOOD SHELF & MELTING POT MEALS PROGRAM	05W	LMC	\$5,540.10
			6700380	CV2 - SALVATION ARMY HIBBING - FOOD SHELF & MELTING POT MEALS PROGRAM	05W	LMC	\$459.90
	91	3543	6592535	SALVATION ARMY VIRGINIA - VIRGINIA SUPPER CLUB - COVID 19 RESPONSE	05W	LMC	\$10,043.89
			6626281	SALVATION ARMY VIRGINIA - VIRGINIA SUPPER CLUB - COVID 19 RESPONSE	05W	LMC	\$8,593.35
			6645187	SALVATION ARMY VIRGINIA - VIRGINIA SUPPER CLUB - COVID 19 RESPONSE	05W	LMC	\$1,362.76
	92	3544	6566505	UNITED WAY OF NE MN - BUDDY BACKPACKS PROGRAM	05L	LMC	\$50,000.00
	93	3545		CV2 - UNITED WAY OF NE MN - COVID 19 RELIEF	05Q	LMC	\$7,883.36
	93	3343		CV2 - UNITED WAY OF NE MN - COVID 19 RELIEF	05Q 05Q	LMC	\$11,416.61
	94	3546	6598522		05M	LMC	\$26,857.69
	34	3340	6730248	CV2 - UNITED WAY OF NE MN - SMILES UNITED PROGRAM	05M	LMC	\$3,142.31
	105	3681	6730240		14A	LMH	\$5,304.37
	100	0001		CV3 - ACCESS NORTH CENTER RAMP PROJECT	14A	LMH	\$19,695 . 63
	106	3682	6734774		03E	LMA	\$36,705.25
				CV3 - City of Aurora - Community-Senior Center Improvements	03E	LMA	\$1.00
	108	3684		CV3 - AEOA - HOMELESS SHELTER OPERATION	03T	LMC	\$1,464.54
				CV3 - AEOA - HOMELESS SHELTER OPERATION	03T	LMC	\$2,145.07
			6742014		03T	LMC	\$541.40
				CV3 - AEOA - HOMELESS SHELTER OPERATION	03T	LMC	\$1,571.48
				CV3 - AEOA - HOMELESS SHELTER OPERATION	03T	LMC	\$1,684.22



DATE: TIME: PAGE: 07-12-23 11:00 5

ST. LOUIS COUNTY, MN

Plan Year	IDIS Project	IDIS Activity	Voucher Number	Activity Name	Matrix Code	National Objective	Drawn Amount
2020	108	3684	6774610	CV3 - AEOA - HOMELESS SHELTER OPERATION	03T	LMC	\$4,593.29
	109	3685	6730251	CV3 - PROJECT CARE FREE CLINIC - Medical Care	05M	LMC	\$1,400.00
	110	3686	6730251	CV3 - The Salvation Army - Hibbing - Melting Pot Meals Program	05W	LMC	\$12,584.07
			6749316	CV3 - The Salvation Army - Hibbing - Melting Pot Meals Program	05W	LMC	\$2,415.93
	111	3687	6734145	CV3 - The Salvation Army - Virginia - Virginia Supper Club	05W	LMC	\$10,000.00
	112	3688	6706868	CV3 - United Way of Northeastern MN - Buddy Backpacks Program	05L	LMC	\$50,000.00
	113	3689	6730251	CV3 - United Way of Northeastern MN - Smiles United Program	03M	LMC	\$30,000.00
Total							\$1,266,754.22

LINE 16 DETAIL: ACTIVITIES INCLUDED IN THE COMPUTATION OF LINE 16

Plan Year	IDIS Project	IDIS Activity	Voucher Number	Activity Name	Matrix Code	National Objective	Drawn Amount
2020	42	3474	6432223	CV - SOAR Career Solutions: Computer Support Specialist Job Training (2020)	05H	LMC	\$738.91
			6443744	CV - SOAR Career Solutions: Computer Support Specialist Job Training (2020)	05H	LMC	\$568.55
			6452233	CV - SOAR Career Solutions: Computer Support Specialist Job Training (2020)	05H	LMC	\$852.75
			6471700	CV - SOAR Career Solutions: Computer Support Specialist Job Training (2020)	05H	LMC	\$339.79
			6479078	CV - SOAR Career Solutions: Computer Support Specialist Job Training (2020)	05H	LMC	\$10,870.00
			6496481	CV - SOAR Career Solutions: Computer Support Specialist Job Training (2020)	05H	LMC	\$11,630.00
	44	3476	6456544	CV - Advocates for Family Peace: Temporary Housing Support (2020)	05G	LMC	\$1,800.00
			6587722	CV - Advocates for Family Peace: Temporary Housing Support (2020)	05G	LMC	\$1,750.00
			6597427	CV - Advocates for Family Peace: Temporary Housing Support (2020)	05G	LMC	\$3,628.00
			6621775	CV - Advocates for Family Peace: Temporary Housing Support (2020)	05G	LMC	\$2,150.00
			6661796	CV - Advocates for Family Peace: Temporary Housing Support (2020)	05G	LMC	\$600.00
			6700378	CV - Advocates for Family Peace: Temporary Housing Support (2020)	05G	LMC	\$72.00
	45	3477	6471700	CV - AEOA: Local Food Relief (2020)	05W	LMC	\$15,000.00
	46	3478	6452233	CV - AEOA Homeless Shelter Operations (2020)	03T	LMC	\$18,247.43
			6471700	CV - AEOA Homeless Shelter Operations (2020)	03T	LMC	\$2,363.00
			6474007	CV - AEOA Homeless Shelter Operations (2020)	03T	LMC	\$2,509.65
			6483925	CV - AEOA Homeless Shelter Operations (2020)	03T	LMC	\$3,624.49
			6496481	CV - AEOA Homeless Shelter Operations (2020)	03T	LMC	\$1,299.00
				CV - AEOA Homeless Shelter Operations (2020)	03T	LMC	\$78.78
				CV - AEOA Homeless Shelter Operations (2020)	03T	LMC	\$488.09
			6536971	CV - AEOA Homeless Shelter Operations (2020)	03T	LMC	\$92.47
				CV - AEOA Homeless Shelter Operations (2020)	03T	LMC	\$171.79
			6579498	CV - AEOA Homeless Shelter Operations (2020)	03T	LMC	\$418.10
			6612409	CV - AEOA Homeless Shelter Operations (2020)	03T	LMC	\$1,707,20
	47	3479		CV - East Range DAC: PPE (2020)	05B	LMC	\$6,558.43
	47	3473	6471700	CV - East Range DAC: PPE (2020)	05B	LMC	\$941.57
	48	3480	6443744	CV - Floodwood Services and Training: PPE (2020)	05B	LMC	\$7,407.20
	40	3400	6483925	CV - Floodwood Services and Training. PPE (2020)	05B	LMC	\$1,472.54 \$11,472.54
			6520519	5 , ,			
	40	2404		CV - Floodwood Services and Training: PPE (2020)	05B	LMC	\$6,120 . 26
	49	3481	6432223	CV - Proctor Food Shelf: Freezer/Refrigerator (2020)	05W	LMC	\$1,500.00
	50	3482	6474007	CV - Quad City Food Shelf - AEOA: Food Shelf Operations (2020)	05W	LMC	\$9,076.68
			6483925	CV - Quad City Food Shelf - AEOA: Food Shelf Operations (2020)	05W	LMC	\$600.91
			6520519	CV - Quad City Food Shelf - AEOA: Food Shelf Operations (2020)	05W	LMC	\$275.95
			6600185	CV - Quad City Food Shelf - AEOA: Food Shelf Operations (2020)	05W	LMC	\$46.46
	51	3483	6457892	CV - The Salvation Army Hibbing: Food Shelf and Melting Pot Meals Program (2020)	05W	LMC	\$7,706.80
			6496481	CV - The Salvation Army Hibbing: Food Shelf and Melting Pot Meals Program (2020)	05W	LMC	\$3,093.20
	52	3484	6432223	CV - The Salvation Army Virginia: Supper Club (2020)	05W	LMC	\$4,999.97
			6456544	CV - The Salvation Army Virginia: Supper Club (2020)	05W	LMC	\$2,000.03
	53	3485	6462602	CV - Sexual Assault Program of NE SLC: Child/Youth and Family Outreach (2020)	05N	LMC	\$5,353.92



DATE: TIME: PAGE: 07-12-23 11:00

6

ST. LOUIS COUNTY, MN

Plan Year	- Activity number -			Matrix Code	National Objective	Drawn Amount	
2020	53	3485	6511877	CV - Sexual Assault Program of NE SLC: Child/Youth and Family Outreach (2020)	05N	LMC	\$3,346.08
	54	3486	6424679	CV - St. Louis County PHHS: Foster Care Technology Project (2020)	05N	LMC	\$14,720.00
			6432223	CV - St. Louis County PHHS: Foster Care Technology Project (2020)	05N	LMC	\$3,037.93
			6536971	CV - St. Louis County PHHS: Foster Care Technology Project (2020)	05N	LMC	\$1,942.07
	55	3487	6432223	CV - United Way of NE MN: Mortgage, Rent, and Utility Assistance (2020)	05Q	LMC	\$46,398.84
			6452233	CV - United Way of NE MN: Mortgage, Rent, and Utility Assistance (2020)	05Q	LMC	\$25,323.67
			6479078	CV - United Way of NE MN: Mortgage, Rent, and Utility Assistance (2020)	05Q	LMC	\$60,105.86
			6504416	CV - United Way of NE MN: Mortgage, Rent, and Utility Assistance (2020)	05Q	LMC	\$8,759.34
			6566497	CV - United Way of NE MN: Mortgage, Rent, and Utility Assistance (2020)	05Q	LMC	\$9,412.29
	56	3488	6456544	CV - Virginia Fire Department: COVID-19 Equipment (2020)	05M	LMA	\$28,000.00
	83	3535	6544310	CV2 - AEOA - LOCAL FOOD RELIEF EFFORTS	05W	LMC	\$3,259.70
			6561379	CV2 - AEOA - LOCAL FOOD RELIEF EFFORTS	05W	LMC	\$1,974.26
			6566505	CV2 - AEOA - LOCAL FOOD RELIEF EFFORTS	05W	LMC	\$914.44
			6579504	CV2 - AEOA - LOCAL FOOD RELIEF EFFORTS	05W	LMC	\$2,507.49
				CV2 - AEOA - LOCAL FOOD RELIEF EFFORTS	05W	LMC	\$10,070.44
				CV2 - AEOA - LOCAL FOOD RELIEF EFFORTS	05W	LMC	\$24,359.67
	84	3536		CV2 - AEOA - TECHCONNECT	05 V	LMC	\$10,464.97
	04	3330					
	0.5	0507		CV2 - AEOA - TECHCONNECT	05Z	LMC	\$14,628.03
	85	3537	6598633	CV2 - EAST RANGE DEVELOPMENT ACHIEVEMENT CENTER - RETURN TO WORK	05B	LMC	\$15,799.00
	86	3538	6584618	CV2 - FLOODWOOD SERVICES & TRAINING - SAFETY/PPE	05B	LMC	\$21,660.23
			6634406	CV2 - FLOODWOOD SERVICES & TRAINING - SAFETY/PPE	05B	LMC	\$3,839.77
	87	3539	6594745	CV2 - HIBBING HRA - MOVING TO WELLNESS COORDINATOR	05M	LMC	\$13,283.93
			6634406	CV2 - HIBBING HRA - MOVING TO WELLNESS COORDINATOR	05M	LMC	\$21,781.35
			6686280	CV2 - HIBBING HRA - MOVING TO WELLNESS COORDINATOR	05M	LMC	\$7,677.25
			6691885	CV2 - HIBBING HRA - MOVING TO WELLNESS COORDINATOR	05M	LMC	\$8,560.19
			6727948	CV2 - HIBBING HRA - MOVING TO WELLNESS COORDINATOR	05M	LMC	\$21,697.28
	88	3540	6528990	CV2 - IRON RANGE PARTNERSHIP FOR SUSTAINABILITY - GARDEN	05W	LMC	\$2,828.43
			6537004	CV2 - IRON RANGE PARTNERSHIP FOR SUSTAINABILITY - GARDEN	05W	LMC	\$1,706.25
			6561379	CV2 - IRON RANGE PARTNERSHIP FOR SUSTAINABILITY - GARDEN	05W	LMC	\$1,075.00
			6566505	CV2 - IRON RANGE PARTNERSHIP FOR SUSTAINABILITY - GARDEN	05W	LMC	\$100.00
			6579504	CV2 - IRON RANGE PARTNERSHIP FOR SUSTAINABILITY - GARDEN	05W	LMC	\$1,190.00
			6621781	CV2 - IRON RANGE PARTNERSHIP FOR SUSTAINABILITY - GARDEN	05W	LMC	\$747.00
			6656098		05W	LMC	\$1,371.15
			6671533	CV2 - IRON RANGE PARTNERSHIP FOR SUSTAINABILITY - GARDEN	05W	LMC	\$3,156.25
			6686280	CV2 - IRON RANGE PARTNERSHIP FOR SUSTAINABILITY - GARDEN	05W	LMC	\$812.50
			6691885		05W	LMC	\$1,018.75
			6700380	CV2 - IRON RANGE PARTNERSHIP FOR SUSTAINABILITY - GARDEN	05W	LMC	\$4,514.67
	89	3541	6528990	CV2 - PROJECT CARE FREE CLINIC - MEDICAL CARE	05M	LMC	\$10,000.00
	90	3542	6608908	CV2 - SALVATION ARMY HIBBING - FOOD SHELF & MELTING POT MEALS PROGRAM	05W	LMC	\$5,540.10
			6700380	CV2 - SALVATION ARMY HIBBING - FOOD SHELF & MELTING POT MEALS PROGRAM	05W	LMC	\$459.90
	91	3543	6592535	SALVATION ARMY VIRGINIA - VIRGINIA SUPPER CLUB - COVID 19 RESPONSE	05W	LMC	\$10,043.89
			6626281	SALVATION ARMY VIRGINIA - VIRGINIA SUPPER CLUB - COVID 19 RESPONSE	05W	LMC	\$8,593.35



DATE: 07-12-23 TIME: PAGE:

11:00

7

ST. LOUIS COUNTY, MN

Plan Year	IDIS Project	IDIS Activity	Voucher Number	Activity Name	Matrix Code	National Objective	Drawn Amount
2020	91	3543	6645187	SALVATION ARMY VIRGINIA - VIRGINIA SUPPER CLUB - COVID 19 RESPONSE	05W	LMC	\$1,362.76
	92	3544	6566505	UNITED WAY OF NE MN - BUDDY BACKPACKS PROGRAM	05L	LMC	\$50,000.00
	93	3545	6566505	CV2 - UNITED WAY OF NE MN - COVID 19 RELIEF	05Q	LMC	\$7,883.36
			6592535	CV2 - UNITED WAY OF NE MN - COVID 19 RELIEF	05Q	LMC	\$11,416.61
	94	3546	6598522	CV2 - UNITED WAY OF NE MN - SMILES UNITED PROGRAM	05M	LMC	\$26,857.69
			6730248	CV2 - UNITED WAY OF NE MN - SMILES UNITED PROGRAM	05M	LMC	\$3,142.31
	108	3684	6716331	CV3 - AEOA - HOMELESS SHELTER OPERATION	03T	LMC	\$1,464.54
			6723395	CV3 - AEOA - HOMELESS SHELTER OPERATION	03T	LMC	\$2,145.07
			6742014	CV3 - AEOA - HOMELESS SHELTER OPERATION	03T	LMC	\$541.40
			6749316	CV3 - AEOA - HOMELESS SHELTER OPERATION	03T	LMC	\$1,571.48
			6759552	CV3 - AEOA - HOMELESS SHELTER OPERATION	03T	LMC	\$1,684.22
			6774610	CV3 - AEOA - HOMELESS SHELTER OPERATION	03T	LMC	\$4,593.29
	109	3685	6730251	CV3 - PROJECT CARE FREE CLINIC - Medical Care	05M	LMC	\$1,400.00
	110	3686	6730251	CV3 - The Salvation Army - Hibbing - Melting Pot Meals Program	05W	LMC	\$12,584.07
			6749316	CV3 - The Salvation Army - Hibbing - Melting Pot Meals Program	05W	LMC	\$2,415.93
	111	3687	6734145	CV3 - The Salvation Army - Virginia - Virginia Supper Club	05W	LMC	\$10,000.00
	112	3688	6706868	CV3 - United Way of Northeastern MN - Buddy Backpacks Program	05L	LMC	\$50,000.00
Total							\$773,897.97

LINE 19 DETAIL: ACTIVITIES INCLUDED IN THE COMPUTATION OF LINE 19

Plan Year	IDIS Project	IDIS Activity	Voucher Number	Activity Name	Matrix Code	National Objective	Drawn Amount
2020	58	3489	6438823	CV - SLC CDBG-CV Admin (2020)	21A		\$70,550.00
			6479078	CV - SLC CDBG-CV Admin (2020)	21A		\$20,161 . 66
			6544302	CV - SLC CDBG-CV Admin (2020)	21A		\$45,947.59
			6579824	CV - SLC CDBG-CV Admin (2020)	21A		\$34,027.11
			6592531	CV - SLC CDBG-CV Admin (2020)	21A		\$61,945.64
	95	3547	6612413	CV2 - ST LOUIS COUNTY - PROGRAM ADMINISTRATION CV2	21A		\$20,346.62
			6656098	CV2 - ST LOUIS COUNTY - PROGRAM ADMINISTRATION CV2	21A		\$30,000.00
			6716340	CV2 - ST LOUIS COUNTY - PROGRAM ADMINISTRATION CV2	21A		\$700.00
Total							\$283,678.62



Office of Community Planning and Development U.S. Department of Housing and Urban Development Integrated Disbursement and Information System Expenditure Report

Use of CDBG, CDBG-CV Funds by ST. LOUIS COUNTY,MN from 05-01-2022 to 04-30-2023

07-12-23 DATE: 16:42 TIME: PAGE: 1

Matrix	Activity		Disbursements during	Percent of Total Disbursed
Code	Group	Matrix Code Name	PY 2022	in 2022
	Стопр	That ix code frame	1 1 2022	111 2022
01	AC	Acquisition of Real Property	2,500.00	0.12%
Subtota	l for : Acqu	isition	2,500.00	0.12%
18C	ED	Micro-Enterprise Assistance	20,000.00	0.97%
Subtota	l for : Econ	omic Development	20,000.00	0.97%
14A	HR	Rehab; Single-Unit Residential	156,610.65	7.57%
14B	HR	Rehab; Multi-Unit Residential	7,699.51	0.37%
14C	HR	Public Housing Modernization	32,495.70	1.57%
14G	HR	Acquisition for Rehabilitation	25,000.00	1.21%
Subtota	l for : Hous	ing	221,805.86	10.72%
03A	PI	Senior Centers	48,000.00	2.32%
03B	PI	Facility for Persons with Disabilities	35,000.00	1.69%
03E	PI	Neighborhood Facilities	128,913.75	6.23%
03J	PΙ	Water/Sewer Improvements	527,800.00	25 . 50%
03M	PI	Child Care Centers	30,000.00	1.45%
030	ΡΙ	Fire Station/Equipment	25,000.00	1.21%
Subtota	l for : Publi	c Facilities and Improvements	794,713.75	38.39%
03T	PS	Operating Costs of Homeless/AIDS Patients Programs	86,934.42	4.20%
05B	PS	Services for Persons with Disabilities	3,839.77	0.19%
05C	PS	Legal Services	38,823.93	1.88%
05D	PS	Youth Services	22,936 . 95	1.11%
05E	PS	Transportation Services	6,730.60	0.33%
05G	PS	Services for victims of domestic violence, dating violence, sexual assault or stalking	17,513.63	0.85%
05H	PS	Employment Training	18,977.64	0.92%
05L	PS	Child Care Services	68,000.00	3.29%
05M	PS	Health Services	79,258.38	3.83%
05N	PS	Abused and Neglected Children	40,942.91	1.98%
05W	PS	Food Banks	115,612.54	5.59%
05Z	PS	Other Public Services Not Listed in 05A-05Y, 03T	14,628.03	0.71%
	l for : Publi	·	514,198.80	24.84%
21A	AP	General Program Administration	516,636.60	24.96%
Subtota	l for : Gene	ral Administration and Planning	516,636.60	24.96%
	isbursemen	-	2,069,855.01	100.00%



U.S. Department of Housing and Urban Development Office of Community Planning and Development Integrated Disbursement and Information System PR93 - ESG Risk Status Recipient Report 2022

DATE: 07-12-23 TIME: 11:00

PAGE:

Field Office: MINNEAPOLIS, 2022

State	ESG Recipient	Grant Number		Indicators				Grant	Total	% Committed	Total	% Drawn				
			Α	В	С	D	Ε	F	G	Н	1	Amount	Committed		Drawn	
Minnesota	ST. LOUIS COUNTY	E22UC270005					Х	Х				\$169,123.00	\$169,123.00	100.00%	\$124,444.93	73.58%

Indicators:

- A: No draws in last 90 days (quarterly draws are a regulatory requirement)
- B: More than 120 days between obligation date and activity set up and funding (180 days: statutory requirement for non-state recipients)
- C: Less than 100% committed
- D: Less than 50% Drawn at 365 days from obligation date (1 year)
- E: Less than 80% drawn at 548 days from obligation date (1 ½ years)
- F: Less than 100% drawn at 730 days from obligation date (2 years or 24 months: regulatory requirement)
- G: More than 730 days from obligation date and not all activities complete (2 years)
- H: Administration "AD" subfund is not 100% drawn and has activity status of "complete"



U.S. Department of Housing and Urban Development
Office of Community Planning and Development
Integrated Disbursement and Information System
PR93 - ESG-CV Risk Status Recipient Report
2022

DATE: 07-12-23 TIME: 11:01

PAGE:

Indicators:

- A: No draws in last 90 days (quarterly draws are a regulatory requirement)
- B: More than 240 days between obligation date and activity set up and funding
- C: Less than 100% committed
- D: Less than 20% drawn on September 30, 2021
- E: Less than 80% drawn on March 31, 2022
- F: Less than 100% drawn on
- G: More than 730 days from obligation date and not all activities complete (2 years)
- H: Administration "AD" subfund is not 100% drawn and has activity status of "complete"

IDIS - FROS		Office of Community Planning and Development Integrated Disbursement and Information System Drawdown Report by Project and Activity ST. LOUIS COUNTY, MN								IME: AGE:	10:56
REPORT FOR	PROGRAM : ALL PGM YR : 2022 PROJECT : ALL ACTIVITY : ALL										
Program Year/	Project	IDIS Act ID	Activity Name	Prior Voucher Year Number		Voucher Status	LOCCS Send Date	Grant Year	Grant Number	Fund Type	Drawn Amount
2022 1	Access North - Aging in Place	3609	Access North - Aging in Place	6727942	7	Completed	1/31/2023	2022	B22UC270005 ctivity Total		\$7,352.56 \$7,352.56
2022 3	Chisholm HRA - Maple View Rehabilitation	3611	Chisholm HRA - Sunny Slope and M Rehabilitation	laple View				Pi	roject Total		\$7,352.56
				6723383	8	Completed	1/18/2023		B22UC270005 ctivity Total	EN	\$32,495.70 \$32,495.70
2022 6	North St Louis County Habitat for Humanity - Habitat Building Program	3614	NSLC - Habitat Building Program					Pi	roject Total		\$32,495.70
				6727942	4	Completed	1/31/2023		B22UC270005 ctivity Total	EN	\$2,500.00 \$2,500.00
2022 7	Northeast Entrepreneur Fund - Microenterprise Business Assistance	3615	Entrepreneur Fund - Microenterpris Assistance	e Business				Pi	roject Total		\$2,500.00
				6727942 6727942 6759528	1 2 8	Completed Completed Completed	1/31/2023 1/31/2023 4/21/2023	2022 2022	B22UC270005 B22UC270005 B22UC270005 ctivity Total	ΡI	\$11,404.83 \$1,928.50 \$6,666.67 \$20,000.00
2022 8	SOAR Career Solutions	3616	SOAR Career Solutions - Living Wag Services	ge Employment				Pi	roject Total		\$20,000.00
				6706844 6710956	2 1	Completed Completed	11/29/2022 12/9/2022		B22UC270005 B22UC270005		\$10,013.49 \$2,038.22

U.S. Department of Housing and Urban Development

07-12-23

DATE:

IDIS - PR05

IDIS -	PR05
--------	------

ID		R	

DATE: TIME: 07-12-23 10:56

PAGE: 3

Program Year/ Project		Project	IDIS Act ID			Voucher Line Voucher Number Item Status			LOCCS Grant Send Date Year Grant Number		Fund Type	Drawn Amount	
					6	5723383	4	Completed	1/18/2023	2022	B22UC270005	EN	\$3,290.00
					6	5741994	4	Completed	3/10/2023	2022	B22UC270005	EN	\$2,462.01
						5759528	9	Completed	4/21/2023	2022	B22UC270005	EN	\$1,173.92
					6	6774622	3	Completed	5/31/2023	2022	B22UC270005	EN	\$1,022.36
										A	ctivity Total		\$20,000.00
										Р	roject Total		\$20,000.00
2022	9	City of Buhl - Buhl/Kinney Senior Center Improvements	3617	City of Buhl - Buhl/Kinney Senior Cente Improvements	er								
					6	6730245	5	Completed	2/6/2023	2022 A	B22UC270005 ctivity Total	EN	\$48,000.00 \$48,000.00
											roject Total		\$48,000.00
2022	12	Township of Breitung - Infrastructure	3620	Township of Breitung - Infrastructure									
					6	6730245	2	Completed	2/6/2023	2022	B22UC270005	EN	\$10,800.00
										A	ctivity Total		\$10,800.00
										Р	roject Total		\$10,800.00
2022	13	City of Ely - Wastewater Treatment Facility Improvements	3621	City of Ely - Wastewater Treatment Fac Improvements	cility								
		·		·	6	6734141	1	Completed	2/16/2023	2022	B22UC270005	EN	\$140,000.00
										A	ctivity Total		\$140,000.00
										Р	roject Total		\$140,000.00
2022	14	City of Eveleth - Infrastructure	3622	City of Eveleth - Infrastructure							,		
					6	5727942	6	Completed	1/31/2023	2022	B22UC270005	EN	\$100,000.00
										A	ctivity Total		\$100,000.00
										Р	roject Total		\$100,000.00
2022	16	City of Hibbing - Infrastructure	3624	City of Hibbing - Infrastructure		. =							
					6	5723383	1	Completed	1/18/2023	2022			\$150,000.00
										A	ctivity Total		\$150,000.00
										Р	roject Total		\$150,000.00

IDIS -	PR05
--------	------

IDIS	-	PR05

				31. LOUIS COUNTT, IVIIV								
Progra	ım Year/	Project	IDIS Act ID	Activity Name		Voucher Number		Voucher Status		Grant Year Grant Number	Fund Type	Drawn Amount
2022	17	Hibbing Public Utilities Commission - Infrastructure	3625	Hibbing Public Utilities Commission	n - Infrast	ructure						
				Ü		6727942	3	Completed	1/31/2023 2	022 B22UC270005 Activity Total	EN	\$77,000.00 \$77,000.00
										Project Total		\$77,000.00
2022	21	Advocates for Family Peace - Children's Program	3629	Advocates for Family Peace - Child Violence Prevention & Intervention		mestic				,		
						6730245	4	Completed	2/6/2023 2	022 B22UC270005	EN	\$6,715.66
						6783449	4	Completed	6/22/2023 2	022 B22UC270005 Activity Total	EN	\$5,803.17 \$12,518.83
										Project Total		\$12,518.83
2022	22	Arrowhead Economic Opportunity Agency - Homeless Shelter Operations	3630	Arrowhead Economic Opportunity A Homeless Shelter Operations	Agency -					Ţ		
						6716342	3	Completed	12/23/2022 2	022 B22UC270005	EN	\$2,060.31
						6723383	5	Completed	1/18/2023 2	022 B22UC270005	EN	\$1,271.69
						6741994	2	Completed	3/10/2023 2	022 B22UC270005		\$1,071.84
						6749310	2	Completed		022 B22UC270005		\$4,018.73
						6759528	2	Completed		022 B22UC270005		\$2,547.76
						6774622	2	Completed		022 B22UC270005		\$5,110.56
						6783449	3	Completed	6/22/2023 2	022 B22UC270005 Activity Total	EN	\$6,115.16 \$22,196.05
										Project Total		\$22,196.05
2022	23	Arrowhead Economic Opportunity Agency - Homeless Youth Services	3631	Arrowhead Economic Opportunity A Homeless Youth Services	Agency -					-		
						6716342	4	Completed	12/23/2022 2	022 B22UC270005	EN	\$5,208.49
						6723383	2	Completed	1/18/2023 2	022 B22UC270005	EN	\$162.48
						6741994	1	Completed	3/10/2023 2	022 B22UC270005	EN	\$2,204.02
						6749310	1	Completed	3/28/2023 2	022 B22UC270005	EN	\$5,658.69
						6759528	1	Completed	4/21/2023 2	022 B22UC270005	EN	\$2,125.78
						6774622	1	Completed	5/31/2023 2	022 B22UC270005	EN	\$2,903.56

IDIS -	PR05
--------	------

IDIS -	PR05
--------	------

DATE: TIME: 07-12-23 10:56

PAGE:

			31. 23313 333111 , WIIV							
am Year/	/ Project	IDIS Act ID							Fund Type	Drawn Amount
				67834	49 1	Completed	6/22/2023 2022 A		EN	\$2,338.98 \$20,602.00
								Project Total		\$20,602.00
24	Legal Aid Service of NE Minnesota - Housing Counseling, Information & Litigation Project	3632						-		
				67068	44 1	Completed	11/29/2022 2022	B22UC270005	EN	\$11,491.02
				67233	83 6	Completed	1/18/2023 2022	B22UC270005	EN	\$11,055.57
				67595	28 6	Completed	4/21/2023 2022	B22UC270005	EN	\$8,254.84
							A	Activity Total		\$30,801.43
25	Project Care Free Clinic - Clinic Operations	3633	Project Care Free Clinic - Clinic Operati	ions			I	Project Total		\$30,801.43
	,				77 1	Completed	12/28/2022 2022		EN	\$15,000.00
							A	Activity Total		\$15,000.00
								Project Total		\$15,000.00
26	Quad City Food Shelf - AEOA - Food Shelf Operations	3634	Quad City Food Shelf - AEOA - Food Sh Operations	helf						
				67279	42 5	Completed	1/31/2023 2022	B22UC270005	EN	\$8,940.00
				67595	28 7	Completed	4/21/2023 2022	B22UC270005	EN	\$3,640.00
				67834	49 2	Completed	6/22/2023 2022		EN	\$420.00
							A	Activity Total		\$13,000.00
								Project Total		\$13,000.00
27	Range Transitional Housing - Transitional & Permanent Housing Program	3635	Range Transitional Housing - Transition Permanent Housing Program	nal &						
				67068	44 3	Completed	11/29/2022 2022	B22UC270005	EN	\$8,353.25
				67233	83 7	Completed	1/18/2023 2022			\$14,197.75
				67595	28 5	Completed	4/21/2023 2022	B22UC270005	EN	\$11,095.71
							A	Activity Total		\$33,646.71
								Project Total		\$33,646.71
	24 25 26	Counseling, Information & Litigation Project 25 Project Care Free Clinic - Clinic Operations 26 Quad City Food Shelf - AEOA - Food Shelf Operations 27 Range Transitional Housing - Transitional &	24 Legal Aid Service of NE Minnesota - Housing Counseling, Information & Litigation Project 25 Project Care Free Clinic - Clinic Operations 3633 26 Quad City Food Shelf - AEOA - Food Shelf Operations 27 Range Transitional Housing - Transitional & 3635	Legal Aid Service of NE Minnesota - Housing Counseling, Information & Litigation Project 25 Project Care Free Clinic - Clinic Operations 3633 Project Care Free Clinic - Clinic Operations 3634 Quad City Food Shelf - AEOA - Food Shelf Operations 3635 Range Transitional Housing - Transitional & 3635 Range Transitional Housing - Transitional Activity Name 3632 Legal Aid Service of NE Minnesota - Housing - Housin	Act ID Activity Name Year Number 67834 Legal Aid Service of NE Minnesota - Housing Counseling, Information & Litigation Project 67068 67233 67595 Project Care Free Clinic - Clinic Operations 3633 Project Care Free Clinic - Clinic Operations 67171 26 Quad City Food Shelf - AEOA - Food Shelf Operations 67279 67595 67834 27 Range Transitional Housing - Transitional & Permanent Housing Program 67068 67233 67068 67233 67068 67233 67068 67233 67595 67834	Act ID Activity Name Year Number Ite 6783449 1 Legal Aid Service of NE Minnesota - Housing Counseling, Information & Litigation Project Counseling, Informa	Act ID Activity Name Year Number Item Status Legal Aid Service of NE Minnesota - Housing Counseling, Information & Liligation Project Legal Aid Service of NE Minnesota - Housing Counseling, Information & Liligation Project Counseling, Information & Liligation Project Counseling, Information & Liligation Project Englated Service of NE Minnesota - Housing Counseling, Information & Liligation Project Englated Service of NE Minnesota - Housing - Transitional & Completed 6706844 1 Completed 6723383 6 Completed 6725928 6 Completed 6759528 6 Completed 6759528 6 Completed 6759528 7 Completed 6759528 7 Completed 6769528 7	Act ID Activity Name Year Number Item Status Send Date Year Pound	Act IV Act vity Name Year Number Number Status Send Date Number N	Act

IDIS -	PR05
--------	------

IDIS -	PR05		(. Department of Housing and Urban Office of Community Planning and De Itegrated Disbursement and Informat Drawdown Report by Project and ST. LOUIS COUNTY, MN	velopment tion System				DAT TIM PAG	1E:	07-12-23 10:56 9
Progra	ım Year/	Project	IDIS Act ID	Activity Name	Prior Voucher Year Number		Voucher Status	LOCCS Grant Send Date Year Grant No		Fund Type	Drawn Amount
2022	28	The Salvation Army - Hibbing - Melting Pot Meals	3636	The Salvation Army - Hibbing - Mel		Tten	1 Status	Send Date Teal Grant No		Туре	Amount
		Program		Program	6723383	9	Completed	1/18/2023 2022 B22UC2 Activity To		EN	\$17,000.00 \$17,000.00
								Project To	otal		\$17,000.00
2022	29	The Salvation Army - Virginia - Virginia Supper Club	3637	The Salvation Army - Virginia - Virg	inia Supper Club						
					6716342	1	Completed	12/23/2022 2022 B22UC2	/0005 F	EN	\$6,976.89
					6774622	4	Completed	5/31/2023 2022 B22UC2 Activity To		EN	\$10,023.11 \$17,000.00
								Project To	otal		\$17,000.00
2022	30	Sexual Assault Program of Northern St Louis County - Youth Outreach Services	3638	Sexual Assault Program of Northerr - Youth Outreach Services	n St Louis County			•			
					6730245	3	Completed	2/6/2023 2022 B22UC2	/0005 I	EN	\$17,942.91
					6774622	5	Completed	5/31/2023 2022 B22UC2 Activity To		EN	\$5,057.09 \$23,000.00
								Project To	otal		\$23,000.00
2022	31	United Way of Northeastern MN - Buddy Backpacks Program	3639	United Way of Northeastern MN - B Program	Buddy Backpacks			-			
					6716342	5	Completed	12/23/2022 2022 B22UC2 Activity To		EN	\$18,000.00 \$18,000.00
								Project To	otal		\$18,000.00
2022	32	St Louis County - General Administration	3640	St Louis County - General Administr	ration - 2022			-			
					6761187	2	Completed	4/26/2023 2021 B21UC2	/0005 F	EN	\$35,160.00
					6761187	3	Completed	4/26/2023 2022 B22UC2 Activity To		EN	\$41,904.70 \$77,064.70
								Project To	otal		\$77,064.70
2022	33	ESG2022 ST. LOUIS COUNTY	3659	ESG22 Street Outreach							
					6723388	2	Completed	1/18/2023 2022 E22UC2	′0005 I	EN	\$2,907.92

IDIS -	PR05
--------	------

Ш	ŊΙ	S	_	Ρ	R	O	5

DATE: 07-12-23 TIME: 10:56

PAGE: 11

Progra	ım Year/	Project	IDIS Act ID	Activity Name	Prior Voucher Year Number		e Voucher n Status	LOCCS Gran Send Date Year	t Grant Number	Fund Type	
					6759546	3	Completed	4/21/2023 2022	E22UC270005	EN	\$17,016.23
								A	Activity Total		\$19,924.15
2022	33	ESG2022 ST. LOUIS COUNTY	3660	ESG22 Shelter							
					6723388	1	Completed	1/18/2023 2022	E22UC270005	EN	\$9,100.16
					6742011	2	Completed	3/10/2023 2022	E22UC270005	EN	\$3,961.59
					6749313	2	Completed	3/28/2023 2022	E22UC270005	EN	\$5,651.14
					6759546	2	Completed	4/21/2023 2022	E22UC270005	EN	\$4,617.51
					6774617	2	Completed	5/31/2023 2022	E22UC270005	EN	\$5,418.06
					6783461	3	Completed	6/22/2023 2022	E22UC270005	EN	\$5,923.77
								A	Activity Total		\$34,672.23
2022	33	ESG2022 ST. LOUIS COUNTY	3661	ESG22 Homeless Prevention							
					6706863	3	Completed	11/29/2022 2022	E22UC270005	EN	\$1,367.47
					6723388	3	Completed	1/18/2023 2022	E22UC270005	EN	\$22,372.48
					6742011	1	Completed	3/10/2023 2022	E22UC270005	EN	\$6,305.35
					6749313	1	Completed	3/28/2023 2022	E22UC270005	EN	\$9,366.54
					6759546	1	Completed	4/21/2023 2022	E22UC270005	EN	\$9,665.61
					6774617	1	Completed	5/31/2023 2022	E22UC270005	EN	\$6,603.61
					6783461	2	Completed	6/22/2023 2022	E22UC270005	EN	\$9,284.49
								A	Activity Total		\$64,965.55
2022	33	ESG2022 ST. LOUIS COUNTY	3662	ESG22 Data Collection (HMIS)							
					6774617	3	Completed	5/31/2023 2022	E22UC270005	EN	\$3,240.69
					6783461	1	Completed	6/22/2023 2022	E22UC270005	EN	\$142.31
							'		Activity Total		\$3,383.00
2022	33	ESG2022 ST. LOUIS COUNTY	2442	ESG22 Administration					9		
2022	33	E3G2022 31. LOUIS COUNTY	3663	ESG22 AUTIIIIIStration	6725881	1	Completed	1/25/2023 2022	E22UC270005	AD	\$1,500.00
					0723001	1	Completed		Activity Total	ΑD	\$1,500.00
									J		
								l	Project Total		\$124,444.93

IDIS -	PR05
--------	------

IDIS	-	PR05
------	---	------

Program Year/ Project	IDIS Act ID Activity Name	Prior Voucher Line Voucher Year Number Item Status	LOCCS Grant Fund Send Date Year Grant Number Type	Drawn Amount
2022 35 HOME: Home Ownership Assistance Program (HOAP)	3666 20224	6656088 1 Completed	7/12/2022 2022 M22DC270205 HP Activity Total	\$6,627.15 \$6,627.15
2022 35 HOME: Home Ownership Assistance Program (HOAP)	3667 20225	6656088 2 Completed	7/12/2022 2022 M22DC270205 HP	\$3,572.53
2022 35 HOME: Home Ownership Assistance Program (HOAP)	3668 20226		Activity Total	\$3,572.53
		6656088 3 Completed 6656088 4 Completed	7/12/2022 2020 M20DC270205 EN 7/12/2022 2022 M22DC270205 HP Activity Total	\$7,075.75 \$124.25 \$7,200.00
2022 35 HOME: Home Ownership Assistance Program (HOAP)	3669 54555	6671529 1 Completed	8/19/2022 2020 M20DC270205 EN	\$7,200.00
2022 35 HOME: Home Ownership Assistance Program	3670 54556	GG/1627 1 GG/IIIpletica	Activity Total	\$7,200.00
(HOAP)		6671529 2 Completed	8/19/2022 2020 M20DC270205 EN Activity Total	\$7,200.00 \$7,200.00
2022 35 HOME: Home Ownership Assistance Program (HOAP)	3671 54557	6671529 3 Completed	8/19/2022 2020 M20DC270205 EN	\$7,200.00
2022 35 HOME: Home Ownership Assistance Program	3672 20227	·	Activity Total	\$7,200.00
(HOAP)		6661789 1 Completed	7/26/2022 2020 M20DC270205 EN Activity Total	\$5,450.00 \$5,450.00

IDIS -	PR05
--------	------

IDIS	-	PR05
------	---	------

DATE: 07-12-23 TIME: 10:56 PAGE:

15

Program	Year/	Project	IDIS Act ID	Activity Name	Voucher Number		Voucher Status	LOCCS Send Date	Grant Year	Grant Number	Fund Type	Drawn Amount
2022	35	HOME: Home Ownership Assistance Program (HOAP)	3673	54558								
					6671529	4	Completed	8/19/2022	2020	M20DC270205	EN	\$4,624.95
					6671529	5	Completed	8/19/2022	2022	M22DC270205	HP	\$2,575.05
									Α	ctivity Total		\$7,200.00
2022 3	35	HOME: Home Ownership Assistance Program (HOAP)	3674	54559								
					6671529	6	Completed	8/19/2022	2020	M20DC270205	EN	\$7,200.00
									Α	ctivity Total		\$7,200.00
2022 3	35	HOME: Home Ownership Assistance Program (HOAP)	3675	54560								
					6671529	7	Completed	8/19/2022	2020	M20DC270205	EN	\$7,200.00
									Α	ctivity Total		\$7,200.00
2022	35	HOME: Home Ownership Assistance Program (HOAP)	3676	54561								
					6671529	8	Completed	8/19/2022	2020	M20DC270205	EN	\$6,811.31
									Α	ctivity Total		\$6,811.31
2022	35	HOME: Home Ownership Assistance Program (HOAP)	3677	54562								
					6671529	9	Completed	8/19/2022	2020	M20DC270205	EN	\$7,200.00
									Α	ctivity Total		\$7,200.00
2022	35	HOME: Home Ownership Assistance Program (HOAP)	3678	54563								
		(10/11)			6671529	10	Completed	8/19/2022	2020	M20DC270205	EN	\$7,200.00
							·			ctivity Total		\$7,200.00
2022	35	HOME: Home Ownership Assistance Program (HOAP)	3680	54564						-		
		(IIOAI)			6671529	11	Completed	8/19/2022	2020	M20DC270205	EN	\$7,200.00

IDIS -	PR05
--------	------

IDIS -	PR05
--------	------

DATE: TIME:

PAGE:

10:56 17

07-12-23

Progra	ım Year/	Project	IDIS Act ID	Activity Name	Voucher Number		Voucher Status	LOCCS Send Date	Grant Year	Grant Number	Fund Type	Drawn Amount
									А	ctivity Total		\$7,200.00
2022	35	HOME: Home Ownership Assistance Program (HOAP)	3690	54565								
					6700376	3	Completed	11/7/2022		M22DC270205	HP	\$7,200.00
									A	ctivity Total		\$7,200.00
2022	35	HOME: Home Ownership Assistance Program (HOAP)	3691	54566								
					6700376	4	Completed	11/7/2022	2022	M22DC270205	HP	\$7,200.00
									Α	ctivity Total		\$7,200.00
2022	35	HOME: Home Ownership Assistance Program (HOAP)	3692	20228								
					6706847	1	Completed	11/29/2022	2022	M22DC270205	HP	\$7,200.00
									A	ctivity Total		\$7,200.00
2022	35	HOME: Home Ownership Assistance Program (HOAP)	3693	54567								
					6725343	1	Completed	1/24/2023		M22DC270205	HP	\$7,151.17
									A	ctivity Total		\$7,151.17
2022	35	HOME: Home Ownership Assistance Program (HOAP)	3694	54568								
					6725343	2	Completed	1/24/2023		M22DC270205	HP	\$7,200.00
									A	ctivity Total		\$7,200.00
2022	35	HOME: Home Ownership Assistance Program (HOAP)	3695	54569								
					6725343	3	Completed	1/24/2023	2020	M20DC270205		\$119.91
					6725343	4	Completed	1/24/2023	2022	M22DC270205	HP	\$7,080.09
									А	ctivity Total		\$7,200.00
2022	35	HOME: Home Ownership Assistance Program (HOAP)	3696	20229								

IDIS -	PR05
--------	------

U.S. Department of Housing and Urban Development
Office of Community Planning and Development
Integrated Disbursement and Information System
Drawdown Report by Project and Activity
ST. LOUIS COUNTY, MN

DATE: 07-12-23 TIME: 10:56 PAGE: 18

IDIS -	PR05
--------	------

U.S. Department of Housing and Urban Development Office of Community Planning and Development Integrated Disbursement and Information System Drawdown Report by Project and Activity ST. LOUIS COUNTY, MN

07-12-23 DATE: TIME: 10:56 PAGE:

19

Progra	m Year/	Project	IDIS Act ID	Activity Name	Voucher Number		Voucher Status	LOCCS Send Date	Grant Year		Fund Type	Drawn Amount
2022	35	HOME: Home Ownership Assistance Program	3697	202210	6727947	1	Completed	1/31/2023	2020 A	M20DC270205 ctivity Total	EN	\$7,150.00 \$7,150.00
		(HOAP)			6727947	2	Completed	1/31/2023	2020 A	M20DC270205 ctivity Total	EN	\$4,392.58 \$4,392.58
2022	35	HOME: Home Ownership Assistance Program (HOAP)	3698	54570	6742010	1	Completed	3/10/2023	2022	M22DC270205	НР	\$7,200.00
2022	35	HOME: Home Ownership Assistance Program (HOAP)	3699	54571						ctivity Total		\$7,200.00
2022	35	HOME: Home Ownership Assistance Program	3701	2023-01	6742010	2	Completed	3/10/2023	2020 A	M20DC270205 ctivity Total	ΕN	\$7,200.00 \$7,200.00
		(HOAP)			6783453	1	Completed	6/22/2023	2022 A	M22DC270205 ctivity Total	HP	\$6,676.72 \$6,676.72
2022	35	HOME: Home Ownership Assistance Program (HOAP)	3702	2023-02								
					6759534	1	Completed	4/21/2023		M22DC270205 ctivity Total	HP	\$7,200.00 \$7,200.00
								Progra		Project Total 2022 Total		\$177,431.46 ,209,854.37

IDIS -	PR05
--------	------

U.S. Department of Housing and Urban Development
Office of Community Planning and Development
Integrated Disbursement and Information System
Drawdown Report by Project and Activity
ST. LOUIS COUNTY, MN

DATE: 07-12-23 TIME: 10:56 PAGE: 20

PR07 - Drawdown Report by Voucher Number - All Vouchers

Voucher Number Line Iter	m	IDIS Project ID	IDIS Act ID	Voucher Created	Vouchor Status
6637376	2	IDIS Project ID 33	3653		Completed
6637376	4	33	3654		Completed
6656088	1	35	3666		Completed
6656088	2	35	3667		Completed
6656088	4	35	3668		Completed
6671529	5	35	3673		Completed
					•
6700376	3	35	3690		Completed
6700376	4	35	3691		Completed
6706844	1	24	3632	11/29/2022	
6706844	2	8	3616	11/29/2022	
6706844	3	27	3635	11/29/2022	
6706844	4	2	3552	11/29/2022	•
6706847	1	35	3692	11/29/2022	•
6706863	3	33	3661	11/29/2022	•
6710956	1	8	3616		Completed
6716342	1	29	3637	12/23/2022	•
6716342	2	2	3552	12/23/2022	
6716342	3	22	3630	12/23/2022	•
6716342	4	23	3631	12/23/2022	
6716342	5	31	3639	12/23/2022	•
6717177	1	25	3633	12/28/2022	
6723383	1	16	3624		Completed
6723383	2	23	3631		Completed
6723383	4	8	3616		Completed
6723383	5	22	3630		Completed
6723383	6	24	3632		Completed
6723383	7	27	3635		Completed
6723383	8	3	3611		Completed
6723383	9	28	3636	1/18/2023	Completed
6723383	10	2	3552	1/18/2023	Completed
6723388	1	33	3660		Completed
6723388	2	33	3659	1/18/2023	Completed
6723388	3	33	3661	1/18/2023	Completed
6725343	1	35	3693		Completed
6725343	2	35	3694	1/24/2023	Completed
6725343	4	35	3695	1/24/2023	Completed
6725881	1	33	3663	1/25/2023	Completed
6727942	1	7	3615	1/31/2023	Completed
6727942	2	7	3615	1/31/2023	Completed
6727942	3	17	3625	1/31/2023	Completed
6727942	4	6	3614	1/31/2023	Completed
6727942	5	26	3634	1/31/2023	Completed
6727942	6	14	3622	1/31/2023	Completed
6727942	7	1	3609	1/31/2023	Completed
6730245	2	12	3620	2/6/2023	Completed
6730245	3	30	3638		Completed
6730245	4	21	3629		Completed
6730245	5	9	3617		Completed
6734141	1	13	3621		Completed
6741994	1	23	3631		Completed
6741994	2	22	3630		Completed
6741994	4	8	3616		Completed
		_			•

6741994	5	2	3552	3/9/2023 Completed
6742010	1	35	3698	3/9/2023 Completed
6742011	1	33	3661	3/9/2023 Completed
6742011	2	33	3660	3/9/2023 Completed
6749310	1	23	3631	3/28/2023 Completed
6749310	2	22	3630	3/28/2023 Completed
6749313	1	33	3661	3/28/2023 Completed
6749313	2	33	3660	3/28/2023 Completed
6759528	1	23	3631	4/21/2023 Completed
6759528	2	22	3630	4/21/2023 Completed
6759528	3	2	3552	4/21/2023 Completed
6759528	5	27	3635	4/21/2023 Completed
6759528	6	24	3632	4/21/2023 Completed
6759528	7	26	3634	4/21/2023 Completed
6759528	8	7	3615	4/21/2023 Completed
6759528	9	8	3616	4/21/2023 Completed
6759534	1	35	3702	4/21/2023 Completed
6759546	1	33	3661	4/21/2023 Completed
6759546	2	33	3660	4/21/2023 Completed
6759546	3	33	3659	4/21/2023 Completed
6761187	3	32	3640	4/26/2023 Completed
6774617	1	33	3661	5/31/2023 Completed
6774617	2	33	3660	5/31/2023 Completed
6774617	3	33	3662	5/31/2023 Completed
6774622	1	23	3631	5/31/2023 Completed
6774622	2	22	3630	5/31/2023 Completed
6774622	3	8	3616	5/31/2023 Completed
6774622	4	29	3637	5/31/2023 Completed
6774622	5	30	3638	5/31/2023 Completed
6783449	1	23	3631	6/22/2023 Completed
6783449	2	26	3634	6/22/2023 Completed
6783449	3	22	3630	6/22/2023 Completed
6783449	4	21	3629	6/22/2023 Completed
6783453	1	35	3701	6/22/2023 Completed
6783453	2	38	3745	6/22/2023 Completed
6783461	1	33	3662	6/22/2023 Completed
6783461	2	33	3661	6/22/2023 Completed
6783461	3	33	3660	6/22/2023 Completed

a = .				
Status Date	LOCCS Send Dal Grant Number	CARES Act	Grant Year	Fund Type
05/25/2022			2022	
05/25/2022			2022	
07/12/2022			2022	
07/12/2022			2022	
07/12/2022			2022	
08/19/2022			2022	: HP
11/08/2022	11/7/2022 M22DC270205		2022	: HP
11/08/2022	11/7/2022 M22DC270205		2022	HP
11/30/2022	11/29/2022 B22UC270005		2022	EN
11/30/2022	11/29/2022 B22UC270005		2022	EN
11/30/2022	11/29/2022 B22UC270005		2022	EN
11/30/2022	11/29/2022 B22UC270005		2022	: PI
11/29/2022	11/29/2022 M22DC270205		2022	: HP
11/30/2022	11/29/2022 E22UC270005		2022	EN
12/10/2022	12/9/2022 B22UC270005		2022	EN
12/24/2022			2022	EN
12/24/2022			2022	
12/24/2022			2022	
12/24/2022			2022	
12/24/2022			2022	
12/29/2022			2022	
01/19/2023			2022	
01/19/2023			2022	
01/19/2023			2022	
01/19/2023			2022	
01/19/2023			2022	
01/19/2023			2022	
01/19/2023			2022	
01/19/2023			2022	
01/19/2023			2022	
01/19/2023			2022	
01/19/2023			2022	
01/19/2023			2022	
01/24/2023	1/24/2023 M22DC270205		2022	
01/24/2023	1/24/2023 M22DC270205		2022	
01/24/2023	1/24/2023 M22DC270205		2022	
01/26/2023			2022	
02/01/2023			2022	
02/01/2023	1/31/2023 B22UC270005		2022	
02/01/2023			2022	
02/01/2023			2022	
02/01/2023			2022	
02/01/2023			2022	
02/01/2023			2022	
02/07/2023	2/6/2023 B22UC270005		2022	EN
02/07/2023	2/6/2023 B22UC270005		2022	EN
02/07/2023	2/6/2023 B22UC270005		2022	
02/07/2023	2/6/2023 B22UC270005		2022	EN
02/17/2023	2/16/2023 B22UC270005		2022	EN
03/11/2023	3/10/2023 B22UC270005		2022	EN
03/11/2023	3/10/2023 B22UC270005		2022	EN
03/11/2023	3/10/2023 B22UC270005		2022	EN

03/11/2023	3/10/2023 B22UC270005	2022 PI
03/11/2023	3/10/2023 M22DC270205	2022 HP
03/11/2023	3/10/2023 E22UC270005	2022 EN
03/11/2023	3/10/2023 E22UC270005	2022 EN
03/29/2023	3/28/2023 B22UC270005	2022 EN
03/29/2023	3/28/2023 B22UC270005	2022 EN
03/29/2023	3/28/2023 E22UC270005	2022 EN
03/29/2023	3/28/2023 E22UC270005	2022 EN
04/22/2023	4/21/2023 B22UC270005	2022 EN
04/22/2023	4/21/2023 B22UC270005	2022 EN
04/22/2023	4/21/2023 B22UC270005	2022 PI
04/22/2023	4/21/2023 B22UC270005	2022 EN
04/22/2023	4/21/2023 B22UC270005	2022 EN
04/22/2023	4/21/2023 B22UC270005	2022 EN
04/22/2023	4/21/2023 B22UC270005	2022 PI
04/22/2023	4/21/2023 B22UC270005	2022 EN
04/21/2023	4/21/2023 M22DC270205	2022 HP
04/22/2023	4/21/2023 E22UC270005	2022 EN
04/22/2023	4/21/2023 E22UC270005	2022 EN
04/22/2023	4/21/2023 E22UC270005	2022 EN
04/27/2023	4/26/2023 B22UC270005	2022 EN
06/01/2023	5/31/2023 E22UC270005	2022 EN
06/01/2023	5/31/2023 E22UC270005	2022 EN
06/01/2023	5/31/2023 E22UC270005	2022 EN
06/01/2023	5/31/2023 B22UC270005	2022 EN
06/01/2023	5/31/2023 B22UC270005	2022 EN
06/01/2023	5/31/2023 B22UC270005	2022 EN
06/01/2023	5/31/2023 B22UC270005	2022 EN
06/01/2023	5/31/2023 B22UC270005	2022 EN
06/23/2023	6/22/2023 B22UC270005	2022 EN
06/23/2023	6/22/2023 B22UC270005	2022 EN
06/23/2023	6/22/2023 B22UC270005	2022 EN
06/23/2023	6/22/2023 B22UC270005	2022 EN
06/22/2023	6/22/2023 M22DC270205	2022 HP
06/22/2023	6/22/2023 M22DC270205	2022 HP
06/23/2023	6/22/2023 E22UC270005	2022 EN
06/23/2023	6/22/2023 E22UC270005	2022 EN
06/23/2023	6/22/2023 E22UC270005	2022 EN

Recipient TIN	Payee TIN	Program	PY	Metrics
416005890	416005890	HOME		
416005890	416005890	HOME		
416005890	416005890	HOME		
416005890	416005890	HOME		
416005890	416005890	HOME		
416005890	416005890	HOME		
416005890	416005890	HOME		
416005890	416005890	HOME		
416005890	416005890	CDBG		
416005890	416005890	CDBG		
416005890	416005890	CDBG		
416005890	416005890	CDBG		
416005890	416005890	HOME		
416005890	416005890	HESG		
416005890	416005890	CDBG		
416005890	416005890	CDBG		
416005890	416005890	CDBG		
416005890	416005890	CDBG		
416005890	416005890	CDBG		
416005890	416005890	CDBG		
416005890	416005890	CDBG		
416005890	416005890	CDBG		
416005890	416005890	CDBG		
416005890	416005890	CDBG		
416005890	416005890	CDBG		
416005890	416005890	CDBG		
416005890	416005890	CDBG		
416005890	416005890	CDBG		
416005890	416005890	CDBG		
416005890	416005890	CDBG		
416005890	416005890	HESG		
416005890	416005890	HESG		
416005890	416005890	HESG		
416005890	416005890	HOME		
416005890	416005890	HOME		
416005890	416005890	HOME		
416005890	416005890	HESG		
416005890	416005890	CDBG		
416005890	416005890	CDBG		
416005890	416005890	CDBG		
416005890	416005890	CDBG		
416005890	416005890	CDBG		
416005890	416005890	CDBG		
416005890	416005890	CDBG		
416005890	416005890	CDBG		
416005890		CDBG		
416005890	416005890 416005890	CDBG		
416005890	416005890	CDBG		
		CDBG		
416005890	416005890			
416005890	416005890	CDBC		
416005890	416005890	CDBC		
416005890	416005890	CDBG		

416005890	416005890	CDBG
416005890	416005890	HOME
416005890	416005890	HESG
416005890	416005890	HESG
416005890	416005890	CDBG
416005890	416005890	CDBG
416005890	416005890	HESG
416005890	416005890	HESG
416005890	416005890	CDBG
416005890	416005890	HOME
416005890	416005890	HESG HESG
416005890 416005890	416005890 416005890	HESG
416005890	416005890	CDBG
416005890	416005890	HESG
416005890	416005890	HESG
416005890	416005890	HESG
416005890	416005890	CDBG
416005890	416005890	HOME
416005890	416005890	HOME
416005890	416005890	HESG
416005890	416005890	HESG
416005890	416005890	HESG

Drawn Amount

\$2,232.79 \$1,767.21 \$6,627.15 \$3,572.53 \$124.25 \$2,575.05 \$7,200.00 \$7,200.00 \$11,491.02 \$10,013.49 \$8,353.25 \$18,187.55 \$7,200.00 \$1,367.47 \$2,038.22 \$6,976.89 \$1,203.29 \$2,060.31 \$5,208.49 \$18,000.00 \$15,000.00 \$150,000.00 \$162.48 \$3,290.00 \$1,271.69 \$11,055.57 \$14,197.75 \$32,495.70 \$17,000.00 \$4,462.66 \$9,100.16 \$2,907.92 \$22,372.48 \$7,151.17 \$7,200.00 \$7,080.09 \$1,500.00 \$11,404.83 \$1,928.50 \$77,000.00 \$2,500.00 \$8,940.00 \$100,000.00 \$7,352.56 \$10,800.00 \$17,942.91 \$6,715.66 \$48,000.00 \$140,000.00 \$2,204.02 \$1,071.84 \$2,462.01

\$4,379.75

\$7,200.00

\$6,305.35

\$3,961.59

\$5,658.69

\$4,018.73

\$9,366.54

\$5,651.14

\$2,125.78

\$2,547.76

\$15,642.25

\$11,095.71

\$8,254.84

\$3,640.00

\$6,666.67 \$1,173.92

\$7,200.00 \$9,665.61

\$4,617.51

\$17,016.23

\$41,904.70

\$6,603.61

\$5,418.06

\$3,240.69

\$2,903.56

\$5,110.56

\$1,022.36

\$10,023.11

\$5,057.09

\$2,338.98

\$420.00

\$6,115.16

\$5,803.17

\$6,676.72

\$471.96

\$142.31

\$9,284.49

\$5,923.77



DATE: 07-12-23 TIME: 10:53 PAGE: 1

Note:

WAED - Written Agreement Execution Date IFD - Initial Funding Date

Tenure Type	Activity Type	IDIS Activity	Activity Address	Activity Status	Status Date	Total Units	Home To Units As		Commitment Date	Commitment Date Type	Committed Amount	Drawn Amount PCT
Rental	REHABILITATION	3700	227 Adams Ave , Eveleth MN, 55734	OPEN	06/27/23	0	0	N/A	12/15/22	WAED	\$228,400.00	\$0.00 0.00%
Homebuyer	ACQUISITION ONLY	3653	5737 Mesabi Ave , Mountain Iron MN, 55768	Completed	07/26/22	1	1	N/A	03/11/22	WAED	\$6,232.79	\$6,232.79 100.00%
Homebuyer	ACQUISITION ONLY	3654	319 Central Ave SW , Chisholm MN, 55719	Completed	07/26/22	1	1	N/A	03/28/22	WAED	\$4,983.00	\$4,983.00 100.00%
Homebuyer	ACQUISITION ONLY	3655	419 4th St NW , Cook MN, 55723	Completed	07/26/22	1	1	N/A	04/01/22	WAED	\$7,200.00	\$7,200.00 100.00%
Homebuyer	ACQUISITION ONLY	3656	2516 2nd Ave E , Hibbing MN, 55746	Completed	07/26/22	1	1	N/A	04/01/22	WAED	\$6,497.23	\$6,497.23 100.00%
Homebuyer	ACQUISITION ONLY	3657	5440 Garden Dr N , Mountain Iron MN, 55768	Completed	07/26/22	1	1	N/A	04/15/22	WAED	\$7,200.00	\$7,200.00 100.00%
Homebuyer	ACQUISITION ONLY	3658	704 Michigan Ave W , Gilbert MN, 55741	Completed	07/26/22	1	1	N/A	04/21/22	WAED	\$7,200.00	\$7,200.00 100.00%
Homebuyer	ACQUISITION ONLY	3666	308 SW 9th Ave , Grand Rapids MN, 55744	Completed	10/24/22	1	1	N/A	05/09/22	WAED	\$6,627.15	\$6,627.15 100.00%
Homebuyer	ACQUISITION ONLY	3667	418 8th St , International Falls MN, 56649	Completed	10/24/22	1	1	N/A	05/16/22	WAED	\$3,572.53	\$3,572.53 100.00%
Homebuyer	ACQUISITION ONLY	3668	509 5th Ave , Calumet MN, 55716	Completed	10/24/22	1	1	N/A	05/23/22	WAED	\$7,200.00	\$7,200.00 100.00%
Homebuyer	ACQUISITION ONLY	3669	39 Fir Cir , Babbitt MN, 55706	Completed	10/24/22	1	1	N/A	06/03/22	WAED	\$7,200.00	\$7,200.00 100.00%
Homebuyer	ACQUISITION ONLY	3670	706 Michigan Ave W , Gilbert MN, 55741	Completed	10/24/22	1	1	N/A	06/07/22	WAED	\$7,200.00	\$7,200.00 100.00%
Homebuyer	ACQUISITION ONLY	3671	2530 6th Ave E , Hibbing MN, 55746	Completed	10/24/22	1	1	N/A	06/07/22	WAED	\$7,200.00	\$7,200.00 100.00%
Homebuyer	ACQUISITION ONLY	3672	1002 10th St , International Falls MN, 56649	Completed	10/24/22	1	1	N/A	06/17/22	WAED	\$5,450.00	\$5,450.00 100.00%
Homebuyer	ACQUISITION ONLY	3673	516 4th St NW , Chisholm MN, 55719	Completed	10/24/22	1	1	N/A	06/09/22	WAED	\$7,200.00	\$7,200.00 100.00%
Homebuyer	ACQUISITION ONLY	3674	308 3rd St S , Virginia MN, 55792	Completed	10/24/22	1	1	N/A	06/14/22	WAED	\$7,200.00	\$7,200.00 100.00%
Homebuyer	ACQUISITION ONLY	3675	3724 2nd Ave E , Hibbing MN, 55746	Completed	10/24/22	1	1	N/A	06/17/22	WAED	\$7,200.00	\$7,200.00 100.00%
Homebuyer	ACQUISITION ONLY	3676	516 6th St SW , Chisholm MN, 55719	Completed	10/24/22	1	1	N/A	07/08/22	WAED	\$6,811.31	\$6,811.31 100.00%
Homebuyer	ACQUISITION ONLY	3677	302 1st St NW,Chisholm MN, 55719	Completed	10/24/22	1	1	N/A	06/27/22	WAED	\$7,200.00	\$7,200.00 100.00%
Homebuyer	ACQUISITION ONLY	3678	1101 13th St S , Virginia MN, 55792	Completed	10/24/22	1	1	N/A	07/15/22	WAED	\$7,200.00	\$7,200.00 100.00%
Homebuyer	ACQUISITION ONLY	3680	1015 McKinley Ave , Eveleth MN, 55734	Completed	10/24/22	1	1	N/A	07/11/22	WAED	\$7,200.00	\$7,200.00 100.00%
Homebuyer	ACQUISITION ONLY	3690	11958 Town Line Rd , Hibbing MN, 55746	Completed	12/20/22	1	1	N/A	08/19/22	WAED	\$7,200.00	\$7,200.00 100.00%
Homebuyer	ACQUISITION ONLY	3691	106 3rd St N , Virginia MN, 55792	Completed	12/20/22	1	1	N/A	08/25/22	WAED	\$7,200.00	\$7,200.00 100.00%
Homebuyer	ACQUISITION ONLY	3692	503 Mitchell St , Coleraine MN, 55722	Completed	12/20/22	1	1	N/A	09/29/22	WAED	\$7,200.00	\$7,200.00 100.00%
Homebuyer	ACQUISITION ONLY	3693	202 2nd St NW,Chisholm MN, 55719	Completed	03/10/23	1	1	N/A	11/23/22	WAED	\$7,151.17	\$7,151.17 100.00%
Homebuyer	ACQUISITION ONLY	3694	6817 Highway 53 , Britt MN, 55710	Completed	03/10/23	1	1	N/A	12/02/22	WAED	\$7,200.00	\$7,200.00 100.00%
Homebuyer	ACQUISITION ONLY	3695	8771 Greenwood Ln , Mountain Iron MN, 55768	Completed	03/10/23	1	1	N/A	12/01/22	WAED	\$7,200.00	\$7,200.00 100.00%
Homebuyer	ACQUISITION ONLY	3696	606 4th Ave , International Falls MN, 56649	Completed	03/10/23	1	1	N/A	12/14/22	WAED	\$7,150.00	\$7,150.00 100.00%



DATE: 07-12-23 TIME: 10:53 PAGE:

Note:

WAED - Written Agreement Execution Date IFD - Initial Funding Date

Tenure Type	Activity Type	IDIS Activity	Activity Address	Activity Status	Status Date	Total Units	Home Tota Units Assi		Commitment Date	Commitment Date Type	Committed Amount	Drawn Amount PCT
Homebuyer	ACQUISITION ONLY	3697	720 NW 6th Ave , Grand Rapids MN, 55744	Completed	03/10/23	1	1	N/A	12/22/22	WAED	\$4,392.58	\$4,392.58 100.00%
Homebuyer	ACQUISITION ONLY	3698	9773 Highway 37 , Iron MN, 55751	Completed	03/13/23	1	1	N/A	01/04/23	WAED	\$7,200.00	\$7,200.00 100.00%
Homebuyer	ACQUISITION ONLY	3699	123 3rd Ave S , Biwabik MN, 55708	Completed	03/13/23	1	1	N/A	01/05/23	WAED	\$7,200.00	\$7,200.00 100.00%
Homebuyer	ACQUISITION ONLY	3701	801 NW 3rd Ave , Grand Rapids MN, 55744	Completed	06/28/23	1	1	N/A	01/06/22	WAED	\$6,676.72	\$6,676.72 100.00%
Homebuyer	ACQUISITION ONLY	3702	309 3rd St , Nashwauk MN, 55769	Completed	06/28/23	1	1	N/A	02/15/23	WAED	\$7,200.00	\$7,200.00 100.00%
Homebuyer	ACQUISITION ONLY	3745	121 13th St , International Falls MN, 56649	Final Draw	06/22/23	1	1	N/A	05/09/23	WAED	\$7,200.00	\$7,200.00 100.00%
Homebuyer	ACQUISITION AND REHABILITATION	3652	4844 Hermantown Rd , Hermantown MN, 55811	Completed	07/06/23	1	1	N/A	03/25/22	WAED	\$75,000.00	\$75,000.00 100.00%
Homebuyer	ACQUISITION AND REHABILITATION	3665	424 6th Ave , Two Harbors MN, 55616	Final Draw	06/14/22	1	1	N/A	06/09/22	WAED	\$100,000.00	\$100,000.00 100.00%
Homeowner Reh	nab REHABILITATION	1	XXX , XXX MN, 12345	OPEN	09/01/11	0	0	N/A	06/30/97	IFD	\$0.00	\$0.00 0.00%
AD/CO/CC	AD/CO/CC	3506	, ,	Completed	12/20/22	0	0	0	12/09/20	IFD	\$54,746.00	\$54,746.00 100.00%
AD/CO/CC	AD/CO/CC	3664	, ,	OPEN	01/24/23	0	0	0	05/27/22	IFD	\$56,356.90	\$44,699.39 79.31%



DATE: 07-12-23 TIME: 11:01 PAGE: 1

Commitments from Authorized Funds

Fiscal						EN Funds-PJ		
Year	Total Authorization	Admin/CHDO OP	CR/CL/CC – Amount	% CHDO	SU Funds-Subgrants	Committed to	Total Authorized	% of Auth
1000	Total Authorization	Authorization	Committed to CHDOS	Cmtd	to Other Entities	Activities	Commitments	Cmtd
1992	\$750,000.00	\$112,500.00	\$120,394.00	16.0%	·	\$517,106.00	\$750,000.00	100.0%
1993	\$509,000.00	\$76,350.00		35.5%	·	\$251,688.40	\$509,000.00	100.0%
1994	\$1,207,000.00	\$176,500.00		15.1%	·	\$847,393.00	\$1,207,000.00	
1995	\$1,309,000.00	\$154,475.00	. ,	28.8%	·	\$777,525.00	\$1,309,000.00	
1996	\$632,000.00	\$66,980.78	\$138,250.00	21.8%	\$38,614.78	\$388,154.44	\$632,000.00	
1997	\$619,000.00	\$72,480.00		29.2%	-	\$365,452.00	\$619,000.00	100.0%
1998	\$651,000.00	\$97,650.00	\$188,908.35	29.0%	\$0.00	\$364,441.65	\$651,000.00	100.0%
1999	\$693,000.00	\$81,012.00	\$158,073.00	22.8%	\$0.00	\$453,915.00	\$693,000.00	100.0%
2000	\$693,000.00	\$103,950.00	\$111,235.84	16.0%	\$0.00	\$477,814.16	\$693,000.00	100.0%
2001	\$770,000.00	\$114,600.00	\$209,322.00	27.1%	\$0.00	\$446,078.00	\$770,000.00	100.0%
2002	\$779,000.00	\$105,993.59	\$166,103.00	21.3%	\$0.00	\$506,903.41	\$779,000.00	100.0%
2003	\$752,672.00	\$112,900.00	\$365,000.00	48.4%	\$0.00	\$274,772.00	\$752,672.00	100.0%
2004	\$819,734.00	\$88,607.00	\$175,000.00	21.3%	\$0.00	\$556,127.00	\$819,734.00	100.0%
2005	\$747,152.00	\$108,661.00	\$250,000.00	33.4%	\$0.00	\$388,491.00	\$747,152.00	100.0%
2006	\$693,617.00	\$102,340.00	\$221,277.00	31.9%	\$0.00	\$370,000.00	\$693,617.00	100.0%
2007	\$689,299.00	\$101,692.00	\$411,975.00	59.7%	\$0.00	\$175,632.00	\$689,299.00	100.0%
2008	\$659,628.00	\$98,256.00	\$145,207.27	22.0%	\$0.00	\$416,164.73	\$659,628.00	100.0%
2009	\$728,376.00	\$109,255.00	\$200,000.00	27.4%	\$0.00	\$419,121.00	\$728,376.00	100.0%
2010	\$724,659.00	\$108,408.88	\$234,250.00	32.3%	\$0.00	\$382,000.12	\$724,659.00	100.0%
2011	\$641,649.00	\$96,246.00	\$198,529.00	30.9%	\$0.00	\$346,874.00	\$641,649.00	100.0%
2012	\$440,324.00	\$66,046.00	\$138,720.00	31.5%	\$0.00	\$235,558.00	\$440,324.00	100.0%
2013	\$431,357.00	\$64,702.00	\$125,000.00	28.9%	\$0.00	\$241,655.00	\$431,357.00	100.0%
2014	\$463,799.00	\$69,566.00	\$91,411.00	19.7%	\$0.00	\$302,822.00	\$463,799.00	100.0%
2015	\$423,656.00	\$63,545.00	\$70,000.00	16.5%	\$0.00	\$290,111.00	\$423,656.00	100.0%
2016	\$439,410.00	\$65,557.00	\$75,558.00	17.1%	\$0.00	\$298,295.00	\$439,410.00	100.0%
2017	\$432,561.00	\$43,256.00	\$64,885.00	15.0%	\$0.00	\$324,420.00	\$432,561.00	100.0%
2018	\$581,466.00	\$58,146.60	\$79,691.00	13.7%	\$0.00	\$265,023.40	\$402,861.00	69.2%
2019	\$495,997.00	\$49,599.00	\$75,212.00	15.1%	\$0.00	\$305,296.00	\$430,107.00	86.7%
2020	\$548,472.00	\$54,746.00		13.6%	·	\$295,000.00	\$424,746.00	
2021	\$563,569.00	\$56,356.90		0.0%	·	\$141,559.87	\$197,916.77	35.1%
2022	\$619,382.00	\$61,938.20		0.0%	·	\$0.00	\$61,938.20	
2023	\$618,074.00	\$61,807.40		0.0%	·	\$0.00	\$61,807.40	
	73.2,31.1100	+	Ψ0.00	2.370	70.00	\$6.66	+	13.370



DATE: 07-12-23 TIME: 11:01 PAGE: 2

IDIS - PR27

Fiscal						EN Funds-PJ		
		Admin/CHDO OP	CR/CL/CC – Amount	% CHDO	SU Funds-Subgrants	Committed to	Total Authorized	% of Auth
Year	Total Authorization	Authorization	Committed to CHDOS	Cmtd	to Other Entities	Activities	Commitments	Cmtd
Total	\$21,126,853.00	\$2,804,123.35	\$5,011,138.06	23.7%	\$38,614.78	\$11,425,393.18	\$19,279,269.37	91.2%



DATE: 07-12-23 TIME: 11:01 PAGE: 3

Program Income (PI)

Program		Amount Suballocated	Amount Committed to	%		Disbursed Pending		%
Year	Total Receipts	to PA	Activities	Committed	Net Disbursed	Approval	Total Disbursed	Disbursed
1992	\$0.00	N/A	\$0.00	0.0%	\$0.00	\$0.00	\$0.00	0.0%
1993	\$0.00	N/A	\$0.00	0.0%	\$0.00	\$0.00	\$0.00	0.0%
1994	\$3,700.00	N/A	\$3,700.00	100.0%	\$3,700.00	\$0.00	\$3,700.00	100.0%
1995	\$0.00	N/A	\$0.00	0.0%	\$0.00	\$0.00	\$0.00	0.0%
1996	\$37,451.20	N/A	\$37,451.20	100.0%	\$37,451.20	\$0.00	\$37,451.20	100.0%
1997	\$12,764.41	N/A	\$12,764.41	100.0%	\$12,764.41	\$0.00	\$12,764.41	100.0%
1998	\$34,599.04	N/A	\$34,599.04	100.0%	\$34,599.04	\$0.00	\$34,599.04	100.0%
1999	\$48,822.72	N/A	\$48,822.72	100.0%	\$48,822.72	\$0.00	\$48,822.72	100.0%
2000	\$89,420.77	N/A	\$89,420.77	100.0%	\$89,420.77	\$0.00	\$89,420.77	100.0%
2001	\$58,226.82	N/A	\$58,226.82	100.0%	\$58,226.82	\$0.00	\$58,226.82	100.0%
2002	\$112,570.36	N/A	\$112,570.36	100.0%	\$112,570.36	\$0.00	\$112,570.36	100.0%
2003	\$116,317.63	N/A	\$116,317.63	100.0%	\$116,317.63	\$0.00	\$116,317.63	100.0%
2004	\$137,937.76	N/A	\$137,937.76	100.0%	\$137,937.76	\$0.00	\$137,937.76	100.0%
2005	\$208,107.76	N/A	\$208,107.76	100.0%	\$208,107.76	\$0.00	\$208,107.76	100.0%
2006	\$172,434.99	N/A	\$172,434.99	100.0%	\$172,434.99	\$0.00	\$172,434.99	100.0%
2007	\$87,675.66	N/A	\$87,675.66	100.0%	\$87,675.66	\$0.00	\$87,675.66	100.0%
2008	\$100,119.07	N/A	\$100,119.07	100.0%	\$100,119.07	\$0.00	\$100,119.07	100.0%
2009	\$100,538.14	N/A	\$100,538.14	100.0%	\$100,538.14	\$0.00	\$100,538.14	100.0%
2010	\$83,099.96	N/A	\$83,099.96	100.0%	\$83,099.96	\$0.00	\$83,099.96	100.0%
2011	\$22,767.96	N/A	\$22,767.96	100.0%	\$22,767.96	\$0.00	\$22,767.96	100.0%
2012	\$102,421.33	\$0.00	\$102,421.33	100.0%	\$102,421.33	\$0.00	\$102,421.33	100.0%
2013	\$56,325.36	\$0.00	\$56,325.36	100.0%	\$56,325.36	\$0.00	\$56,325.36	100.0%
2014	\$104,757.18	\$0.00	\$104,757.18	100.0%	\$104,757.18	\$0.00	\$104,757.18	100.0%
2015	\$64,938.56	\$0.00	\$64,938.56	100.0%	\$64,938.56	\$0.00	\$64,938.56	100.0%
2016	\$5,000.00	\$0.00	\$5,000.00	100.0%	\$5,000.00	\$0.00	\$5,000.00	100.0%
2017	\$0.00	\$0.00	\$0.00	0.0%	\$0.00	\$0.00	\$0.00	0.0%
2018	\$0.00	\$0.00	\$0.00	0.0%	\$0.00	\$0.00	\$0.00	0.0%
2019	\$0.00	\$0.00	\$0.00	0.0%	\$0.00	\$0.00	\$0.00	0.0%
2020	\$0.00	\$0.00	\$0.00	0.0%	\$0.00	\$0.00	\$0.00	0.0%
2021	\$0.00	\$0.00	\$0.00	0.0%	\$0.00	\$0.00	\$0.00	0.0%
2022	\$0.00	\$0.00	\$0.00	0.0%	\$0.00	\$0.00	\$0.00	0.0%
2023	\$0.00	\$0.00	\$0.00	0.0%	\$0.00	\$0.00	\$0.00	0.0%
Total	\$1,759,996.68	\$0.00	\$1,759,996.68	100.0%	\$1,759,996.68	\$0.00	\$1,759,996.68	100.0%



DATE: 07-12-23 TIME: 11:01 PAGE: 4

Program Income for Administration (PA)

Program		Amount Committed to			Disbursed Pending		
Year	Authorized Amount	Activities	% Committed	Net Disbursed	Approval	Total Disbursed	% Disbursed
2012	\$0.00	\$0.00	0.0%	\$0.00	\$0.00	\$0.00	0.0%
2013	\$0.00	\$0.00	0.0%	\$0.00	\$0.00	\$0.00	0.0%
2014	\$0.00	\$0.00	0.0%	\$0.00	\$0.00	\$0.00	0.0%
2015	\$0.00	\$0.00	0.0%	\$0.00	\$0.00	\$0.00	0.0%
2016	\$0.00	\$0.00	0.0%	\$0.00	\$0.00	\$0.00	0.0%
2017	\$0.00	\$0.00	0.0%	\$0.00	\$0.00	\$0.00	0.0%
2018	\$0.00	\$0.00	0.0%	\$0.00	\$0.00	\$0.00	0.0%
2019	\$0.00	\$0.00	0.0%	\$0.00	\$0.00	\$0.00	0.0%
2020	\$0.00	\$0.00	0.0%	\$0.00	\$0.00	\$0.00	0.0%
2021	\$0.00	\$0.00	0.0%	\$0.00	\$0.00	\$0.00	0.0%
2022	\$0.00	\$0.00	0.0%	\$0.00	\$0.00	\$0.00	0.0%
2023	\$0.00	\$0.00	0.0%	\$0.00	\$0.00	\$0.00	0.0%
Total	\$0.00	\$0.00	0.0%	\$0.00	\$0.00	\$0.00	0.0%



DATE: 07-12-23 TIME: 11:01 PAGE: 5

Recaptured Homebuyer Funds (HP)

Program		Amount Committed to			Disbursed Pending		
Year	Total Receipts	Activities	% Committed	Net Disbursed	Approval	Total Disbursed	% Disbursed
2015	\$9,629.38	\$9,629.38	100.0%	\$9,629.38	\$0.00	\$9,629.38	100.0%
2016	\$108,506.15	\$108,506.15	100.0%	\$108,506.15	\$0.00	\$108,506.15	100.0%
2017	\$72,787.89	\$72,787.89	100.0%	\$72,787.89	\$0.00	\$72,787.89	100.0%
2018	\$51,585.27	\$51,585.27	100.0%	\$51,585.27	\$0.00	\$51,585.27	100.0%
2019	\$57,952.59	\$57,952.59	100.0%	\$57,952.59	\$0.00	\$57,952.59	100.0%
2020	\$42,690.62	\$42,690.62	100.0%	\$42,690.62	\$0.00	\$42,690.62	100.0%
2021	\$117,525.46	\$117,525.46	100.0%	\$117,525.46	\$0.00	\$117,525.46	100.0%
2022	\$81,478.92	\$81,478.92	100.0%	\$81,478.92	\$0.00	\$81,478.92	100.0%
2023	\$12,170.49	\$6,728.04	55.2%	\$6,728.04	\$0.00	\$6,728.04	55.2%
Total	\$554,326.77	\$548,884.32	99.0%	\$548,884.32	\$0.00	\$548,884.32	99.0%



DATE: 07-12-23 TIME: 11:01 PAGE: 6

Repayments to Local Account (IU)

Program		Amount Committed to			Disbursed Pending		
Year	Total Recipts	Activities	% Committed	Net Disbursed	Approval	Total Disbursed	% Disbursed
2015	\$0.00	\$0.00	0.0%	\$0.00	\$0.00	\$0.00	0.0%
2016	\$0.00	\$0.00	0.0%	\$0.00	\$0.00	\$0.00	0.0%
2017	\$0.00	\$0.00	0.0%	\$0.00	\$0.00	\$0.00	0.0%
2018	\$58,673.00	\$58,673.00	100.0%	\$58,673.00	\$0.00	\$58,673.00	100.0%
2019	\$0.00	\$0.00	0.0%	\$0.00	\$0.00	\$0.00	0.0%
2020	\$0.00	\$0.00	0.0%	\$0.00	\$0.00	\$0.00	0.0%
2021	\$122,503.88	\$0.00	0.0%	\$0.00	\$0.00	\$0.00	0.0%
2022	\$0.00	\$0.00	0.0%	\$0.00	\$0.00	\$0.00	0.0%
2023	\$0.00	\$0.00	0.0%	\$0.00	\$0.00	\$0.00	0.0%
Total	\$181,176.88	\$58,673.00	32.3%	\$58,673.00	\$0.00	\$58,673.00	32.3%



DATE: 07-12-23 TIME: 11:01 PAGE: 7

Disbursements from Treasury Account

Fiscal					Disbursed Pending			
Year	Total Authorization	Disbursed	Returned	Net Disbursed	Approval	Total Disbursed	% Disb	Available to Disburse
1992	\$750,000.00	\$786,000.00	(\$36,000.00)	\$750,000.00	\$0.00	\$750,000.00	100.0%	\$0.00
1993	\$509,000.00	\$509,000.00	\$0.00	\$509,000.00	\$0.00	\$509,000.00	100.0%	\$0.00
1994	\$1,207,000.00	\$1,207,000.00	\$0.00	\$1,207,000.00	\$0.00	\$1,207,000.00	100.0%	\$0.00
1995	\$1,309,000.00	\$1,309,000.00	\$0.00	\$1,309,000.00	\$0.00	\$1,309,000.00	100.0%	\$0.00
1996	\$632,000.00	\$633,231.76	(\$1,231.76)	\$632,000.00	\$0.00	\$632,000.00	100.0%	\$0.00
1997	\$619,000.00	\$619,000.00	\$0.00	\$619,000.00	\$0.00	\$619,000.00	100.0%	\$0.00
1998	\$651,000.00	\$651,000.00	\$0.00	\$651,000.00	\$0.00	\$651,000.00	100.0%	\$0.00
1999	\$693,000.00	\$693,000.00	\$0.00	\$693,000.00	\$0.00	\$693,000.00	100.0%	\$0.00
2000	\$693,000.00	\$693,000.00	\$0.00	\$693,000.00	\$0.00	\$693,000.00	100.0%	\$0.00
2001	\$770,000.00	\$770,000.00	\$0.00	\$770,000.00	\$0.00	\$770,000.00	100.0%	\$0.00
2002	\$779,000.00	\$779,000.00	\$0.00	\$779,000.00	\$0.00	\$779,000.00	100.0%	\$0.00
2003	\$752,672.00	\$752,672.00	\$0.00	\$752,672.00	\$0.00	\$752,672.00	100.0%	\$0.00
2004	\$819,734.00	\$819,734.00	\$0.00	\$819,734.00	\$0.00	\$819,734.00	100.0%	\$0.00
2005	\$747,152.00	\$747,152.00	\$0.00	\$747,152.00	\$0.00	\$747,152.00	100.0%	\$0.00
2006	\$693,617.00	\$696,235.37	(\$2,618.37)	\$693,617.00	\$0.00	\$693,617.00	100.0%	\$0.00
2007	\$689,299.00	\$696,626.10	(\$7,327.10)	\$689,299.00	\$0.00	\$689,299.00	100.0%	\$0.00
2008	\$659,628.00	\$659,628.00	\$0.00	\$659,628.00	\$0.00	\$659,628.00	100.0%	\$0.00
2009	\$728,376.00	\$728,376.00	\$0.00	\$728,376.00	\$0.00	\$728,376.00	100.0%	\$0.00
2010	\$724,659.00	\$724,659.00	\$0.00	\$724,659.00	\$0.00	\$724,659.00	100.0%	\$0.00
2011	\$641,649.00	\$641,649.00	\$0.00	\$641,649.00	\$0.00	\$641,649.00	100.0%	\$0.00
2012	\$440,324.00	\$440,324.00	\$0.00	\$440,324.00	\$0.00	\$440,324.00	100.0%	\$0.00
2013	\$431,357.00	\$431,357.00	\$0.00	\$431,357.00	\$0.00	\$431,357.00	100.0%	\$0.00
2014	\$463,799.00	\$463,799.00	\$0.00	\$463,799.00	\$0.00	\$463,799.00	100.0%	\$0.00
2015	\$423,656.00	\$423,656.00	\$0.00	\$423,656.00	\$0.00	\$423,656.00	100.0%	\$0.00
2016	\$439,410.00	\$439,410.00	\$0.00	\$439,410.00	\$0.00	\$439,410.00	100.0%	\$0.00
2017	\$432,561.00	\$432,561.00	\$0.00	\$432,561.00	\$0.00	\$432,561.00	100.0%	\$0.00
2018	\$581,466.00	\$402,861.00	\$0.00	\$402,861.00	\$0.00	\$402,861.00	69.2%	\$178,605.00
2019	\$495,997.00	\$430,107.00	\$0.00	\$430,107.00	\$0.00	\$430,107.00	86.7%	\$65,890.00
2020	\$548,472.00	\$337,905.87	\$0.00	\$337,905.87	\$0.00	\$337,905.87	61.6%	\$210,566.13
2021	\$563,569.00	\$44,699.39	\$0.00	\$44,699.39	\$0.00	\$44,699.39	7.9%	\$518,869.61
2022	\$619,382.00	\$0.00	\$0.00	\$0.00	\$0.00	\$0.00	0.0%	\$619,382.00
2023	\$618,074.00	\$0.00	\$0.00	\$0.00	\$0.00	\$0.00	0.0%	\$618,074.00
Total	\$21,126,853.00	\$18,962,643.49	(\$47,177.23)	\$18,915,466.26	\$0.00	\$18,915,466.26	89.5%	\$2,211,386.74



07-12-23 DATE: TIME: 11:01 PAGE: 8

Home Activities Commitments/Disbursements from Treasury Account

Fiscal	Authorized for	Amount Committed					% Net	Disbursed Pending		
Year	Activities	to Activities	% Cmtd	Disbursed	Returned	Net Disbursed	Disb	Approval	Total Disbursed	% Disb
1992	\$637,500.00	\$637,500.00	100.0%	\$673,500.00	(\$36,000.00)	\$637,500.00	100.0%	\$0.00	\$637,500.00	100.0%
1993	\$432,650.00	\$432,650.00	100.0%	\$432,650.00	\$0.00	\$432,650.00	100.0%	\$0.00	\$432,650.00	100.0%
1994	\$1,030,500.00	\$1,030,500.00	100.0%	\$1,030,500.00	\$0.00	\$1,030,500.00	100.0%	\$0.00	\$1,030,500.00	100.0%
1995	\$1,154,525.00	\$1,154,525.00	100.0%	\$1,154,525.00	\$0.00	\$1,154,525.00	100.0%	\$0.00	\$1,154,525.00	100.0%
1996	\$565,019.22	\$565,019.22	100.0%	\$566,250.98	(\$1,231.76)	\$565,019.22	100.0%	\$0.00	\$565,019.22	100.0%
1997	\$546,520.00	\$546,520.00	100.0%	\$546,520.00	\$0.00	\$546,520.00	100.0%	\$0.00	\$546,520.00	100.0%
1998	\$553,350.00	\$553,350.00	100.0%	\$553,350.00	\$0.00	\$553,350.00	100.0%	\$0.00	\$553,350.00	100.0%
1999	\$611,988.00	\$611,988.00	100.0%	\$611,988.00	\$0.00	\$611,988.00	100.0%	\$0.00	\$611,988.00	100.0%
2000	\$589,050.00	\$589,050.00	100.0%	\$589,050.00	\$0.00	\$589,050.00	100.0%	\$0.00	\$589,050.00	100.0%
2001	\$655,400.00	\$655,400.00	100.0%	\$655,400.00	\$0.00	\$655,400.00	100.0%	\$0.00	\$655,400.00	100.0%
2002	\$673,006.41	\$673,006.41	100.0%	\$673,006.41	\$0.00	\$673,006.41	100.0%	\$0.00	\$673,006.41	100.0%
2003	\$639,772.00	\$639,772.00	100.0%	\$639,772.00	\$0.00	\$639,772.00	100.0%	\$0.00	\$639,772.00	100.0%
2004	\$731,127.00	\$731,127.00	100.0%	\$731,127.00	\$0.00	\$731,127.00	100.0%	\$0.00	\$731,127.00	100.0%
2005	\$638,491.00	\$638,491.00	100.0%	\$638,491.00	\$0.00	\$638,491.00	100.0%	\$0.00	\$638,491.00	100.0%
2006	\$591,277.00	\$591,277.00	100.0%	\$593,895.37	(\$2,618.37)	\$591,277.00	100.0%	\$0.00	\$591,277.00	100.0%
2007	\$587,607.00	\$587,607.00	100.0%	\$594,934.10	(\$7,327.10)	\$587,607.00	100.0%	\$0.00	\$587,607.00	100.0%
2008	\$561,372.00	\$561,372.00	100.0%	\$561,372.00	\$0.00	\$561,372.00	100.0%	\$0.00	\$561,372.00	100.0%
2009	\$619,121.00	\$619,121.00	100.0%	\$619,121.00	\$0.00	\$619,121.00	100.0%	\$0.00	\$619,121.00	100.0%
2010	\$616,250.12	\$616,250.12	100.0%	\$616,250.12	\$0.00	\$616,250.12	100.0%	\$0.00	\$616,250.12	100.0%
2011	\$545,403.00	\$545,403.00	100.0%	\$545,403.00	\$0.00	\$545,403.00	100.0%	\$0.00	\$545,403.00	100.0%
2012	\$374,278.00	\$374,278.00	100.0%	\$374,278.00	\$0.00	\$374,278.00	100.0%	\$0.00	\$374,278.00	100.0%
2013	\$366,655.00	\$366,655.00	100.0%	\$366,655.00	\$0.00	\$366,655.00	100.0%	\$0.00	\$366,655.00	100.0%
2014	\$394,233.00	\$394,233.00	100.0%	\$394,233.00	\$0.00	\$394,233.00	100.0%	\$0.00	\$394,233.00	100.0%
2015	\$360,111.00	\$360,111.00	100.0%	\$360,111.00	\$0.00	\$360,111.00	100.0%	\$0.00	\$360,111.00	100.0%
2016	\$373,853.00	\$373,853.00	100.0%	\$373,853.00	\$0.00	\$373,853.00	100.0%	\$0.00	\$373,853.00	100.0%
2017	\$389,305.00	\$389,305.00	100.0%	\$389,305.00	\$0.00	\$389,305.00	100.0%	\$0.00	\$389,305.00	100.0%
2018	\$523,319.40	\$344,714.40	65.9%	\$344,714.40	\$0.00	\$344,714.40	65.9%	\$0.00	\$344,714.40	65.9%
2019	\$446,398.00	\$380,508.00	85.2%	\$380,508.00	\$0.00	\$380,508.00	85.2%	\$0.00	\$380,508.00	85.2%
2020	\$493,726.00	\$370,000.00	74.9%	\$283,159.87	\$0.00	\$283,159.87	57.4%	\$0.00	\$283,159.87	57.4%
2021	\$507,212.10	\$141,559.87	27.9%	\$0.00	\$0.00	\$0.00	0.0%	\$0.00	\$0.00	0.0%
2022	\$557,443.80	\$0.00	0.0%	\$0.00	\$0.00	\$0.00	0.0%	\$0.00	\$0.00	0.0%
2023	\$556,266.60	\$0.00	0.0%	\$0.00	\$0.00	\$0.00	0.0%	\$0.00	\$0.00	0.0%



DATE: 07-12-23 TIME: 11:01 PAGE: 9

IDIS - PR27

Fiscal Year	Authorized for Activities	Amount Committed to Activities	% Cmtd	Disbursed	Returned	Net Disbursed	% Net	Disbursed Pending Approval	Total Disbursed	% Disb	
	Activities	to Activities	/0 Oiiitu	Disbuiscu	Retuilled	Net Disbuiseu	DISD	Approvai	i otai Disbai sca	/0 DI3D	
Total	\$18,322,729.65	\$16,475,146.02	89.9%	\$16,293,923.25	(\$47,177.23)	\$16,246,746.02	88.7%	\$0.00	\$16,246,746.02	88.7%	



DATE: 07-12-23 TIME: 11:01 PAGE: 10

Administrative Funds (AD)

Fiscal							
Year	Authorized Amount	Amount Committed	% Auth Cmtd	Balance to Commit	Total Disbursed	% Auth Disb	Available to Disburse
1992	\$75,000.00	\$75,000.00	100.0%	\$0.00	\$75,000.00	100.0%	\$0.00
1993	\$50,900.00	\$50,900.00	100.0%	\$0.00	\$50,900.00	100.0%	\$0.00
1994	\$117,000.00	\$117,000.00	100.0%	\$0.00	\$117,000.00	100.0%	\$0.00
1995	\$90,150.00	\$90,150.00	100.0%	\$0.00	\$90,150.00	100.0%	\$0.00
1996	\$63,200.00	\$63,200.00	100.0%	\$0.00	\$63,200.00	100.0%	\$0.00
1997	\$61,800.00	\$61,800.00	100.0%	\$0.00	\$61,800.00	100.0%	\$0.00
1998	\$65,100.00	\$65,100.00	100.0%	\$0.00	\$65,100.00	100.0%	\$0.00
1999	\$69,300.00	\$69,300.00	100.0%	\$0.00	\$69,300.00	100.0%	\$0.00
2000	\$69,300.00	\$69,300.00	100.0%	\$0.00	\$69,300.00	100.0%	\$0.00
2001	\$76,100.00	\$76,100.00	100.0%	\$0.00	\$76,100.00	100.0%	\$0.00
2002	\$67,043.59	\$67,043.59	100.0%	\$0.00	\$67,043.59	100.0%	\$0.00
2003	\$75,267.00	\$75,267.00	100.0%	\$0.00	\$75,267.00	100.0%	\$0.00
2004	\$74,607.00	\$74,607.00	100.0%	\$0.00	\$74,607.00	100.0%	\$0.00
2005	\$72,441.00	\$72,441.00	100.0%	\$0.00	\$72,441.00	100.0%	\$0.00
2006	\$68,227.00	\$68,227.00	100.0%	\$0.00	\$68,227.00	100.0%	\$0.00
2007	\$67,795.00	\$67,795.00	100.0%	\$0.00	\$67,795.00	100.0%	\$0.00
2008	\$65,504.00	\$65,504.00	100.0%	\$0.00	\$65,504.00	100.0%	\$0.00
2009	\$72,837.00	\$72,837.00	100.0%	\$0.00	\$72,837.00	100.0%	\$0.00
2010	\$72,177.00	\$72,177.00	100.0%	\$0.00	\$72,177.00	100.0%	\$0.00
2011	\$64,164.00	\$64,164.00	100.0%	\$0.00	\$64,164.00	100.0%	\$0.00
2012	\$44,032.00	\$44,032.00	100.0%	\$0.00	\$44,032.00	100.0%	\$0.00
2013	\$43,135.00	\$43,135.00	100.0%	\$0.00	\$43,135.00	100.0%	\$0.00
2014	\$46,379.00	\$46,379.00	100.0%	\$0.00	\$46,379.00	100.0%	\$0.00
2015	\$42,365.00	\$42,365.00	100.0%	\$0.00	\$42,365.00	100.0%	\$0.00
2016	\$43,705.00	\$43,705.00	100.0%	\$0.00	\$43,705.00	100.0%	\$0.00
2017	\$43,256.00	\$43,256.00	100.0%	\$0.00	\$43,256.00	100.0%	\$0.00
2018	\$58,146.60	\$58,146.60	100.0%	\$0.00	\$58,146.60	100.0%	\$0.00
2019	\$49,599.00	\$49,599.00	100.0%	\$0.00	\$49,599.00	100.0%	\$0.00
2020	\$54,746.00	\$54,746.00	100.0%	\$0.00	\$54,746.00	100.0%	\$0.00
2021	\$56,356.90	\$56,356.90	100.0%	\$0.00	\$44,699.39	79.3%	\$11,657.51
2022	\$61,938.20	\$0.00	0.0%	\$61,938.20	\$0.00	0.0%	\$61,938.20
2023	\$61,807.40	\$0.00	0.0%	\$61,807.40	\$0.00	0.0%	\$61,807.40
Total	\$2,043,378.69	\$1,919,633.09	93.9%	\$123,745.60	\$1,907,975.58	93.3%	\$135,403.11



DATE: 07-12-23 TIME: 11:01 PAGE:

11

CHDO Operating Funds (CO)

Fiscal			% Auth				
Year	Authorized Amount	Amount Committed	Cmtd	Balance to Commit	Total Disbursed	% Auth Disb	Available to Disburse
1992	\$37,500.00	\$37,500.00	100.0%	\$0.00	\$37,500.00	100.0%	\$0.00
1993	\$25,450.00	\$25,450.00	100.0%	\$0.00	\$25,450.00	100.0%	\$0.00
1994	\$59,500.00	\$59,500.00	100.0%	\$0.00	\$59,500.00	100.0%	\$0.00
1995	\$64,325.00	\$64,325.00	100.0%	\$0.00	\$64,325.00	100.0%	\$0.00
1996	\$3,780.78	\$3,780.78	100.0%	\$0.00	\$3,780.78	100.0%	\$0.00
1997	\$10,680.00	\$10,680.00	100.0%	\$0.00	\$10,680.00	100.0%	\$0.00
1998	\$32,550.00	\$32,550.00	100.0%	\$0.00	\$32,550.00	100.0%	\$0.00
1999	\$11,712.00	\$11,712.00	100.0%	\$0.00	\$11,712.00	100.0%	\$0.00
2000	\$34,650.00	\$34,650.00	100.0%	\$0.00	\$34,650.00	100.0%	\$0.00
2001	\$38,500.00	\$38,500.00	100.0%	\$0.00	\$38,500.00	100.0%	\$0.00
2002	\$38,950.00	\$38,950.00	100.0%	\$0.00	\$38,950.00	100.0%	\$0.00
2003	\$37,633.00	\$37,633.00	100.0%	\$0.00	\$37,633.00	100.0%	\$0.00
2004	\$14,000.00	\$14,000.00	100.0%	\$0.00	\$14,000.00	100.0%	\$0.00
2005	\$36,220.00	\$36,220.00	100.0%	\$0.00	\$36,220.00	100.0%	\$0.00
2006	\$34,113.00	\$34,113.00	100.0%	\$0.00	\$34,113.00	100.0%	\$0.00
2007	\$33,897.00	\$33,897.00	100.0%	\$0.00	\$33,897.00	100.0%	\$0.00
2008	\$32,752.00	\$32,752.00	100.0%	\$0.00	\$32,752.00	100.0%	\$0.00
2009	\$36,418.00	\$36,418.00	100.0%	\$0.00	\$36,418.00	100.0%	\$0.00
2010	\$36,231.88	\$36,231.88	100.0%	\$0.00	\$36,231.88	100.0%	\$0.00
2011	\$32,082.00	\$32,082.00	100.0%	\$0.00	\$32,082.00	100.0%	\$0.00
2012	\$22,014.00	\$22,014.00	100.0%	\$0.00	\$22,014.00	100.0%	\$0.00
2013	\$21,567.00	\$21,567.00	100.0%	\$0.00	\$21,567.00	100.0%	\$0.00
2014	\$23,187.00	\$23,187.00	100.0%	\$0.00	\$23,187.00	100.0%	\$0.00
2015	\$21,180.00	\$21,180.00	100.0%	\$0.00	\$21,180.00	100.0%	\$0.00
2016	\$21,852.00	\$21,852.00	100.0%	\$0.00	\$21,852.00	100.0%	\$0.00
2017	\$0.00	\$0.00	0.0%	\$0.00	\$0.00	0.0%	\$0.00
2018	\$0.00	\$0.00	0.0%	\$0.00	\$0.00	0.0%	\$0.00
2019	\$0.00	\$0.00	0.0%	\$0.00	\$0.00	0.0%	\$0.00
2020	\$0.00	\$0.00	0.0%	\$0.00	\$0.00	0.0%	\$0.00
2021	\$0.00	\$0.00	0.0%	\$0.00	\$0.00	0.0%	\$0.00
2022	\$0.00	\$0.00	0.0%	\$0.00	\$0.00	0.0%	\$0.00
2023	\$0.00	\$0.00	0.0%	\$0.00	\$0.00	0.0%	\$0.00
Total	\$760,744.66	\$760,744.66	100.0%	\$0.00	\$760,744.66	100.0%	\$0.00



DATE: 07-12-23 TIME: 11:01 PAGE:

12

CHDO Funds (CR)

Finnal			Amount	Amount		Funds					
Fiscal Year	CHDO Requirement	Authorized Amount	Suballocated to CL/CC	Subgranted to CHDOS	Balance to Subgrant	Committed to Activities	% Subg Cmtd	Balance to Commit	Total Disbursed	% Subg Disb	Available to Disburse
1992	\$112,500.00	\$120,394.00	\$22,500.00	\$97,894.00	\$0.00	\$97,894.00	100.0%	\$0.00	\$97,894.00	100.0%	\$0.00
1993	\$76,350.00	\$180,961.60	\$8,671.60	\$172,290.00	\$0.00	\$172,290.00	100.0%	\$0.00	\$172,290.00	100.0%	\$0.00
1994	\$181,050.00	\$183,107.00	\$0.00	\$183,107.00	\$0.00	\$183,107.00	100.0%	\$0.00	\$183,107.00	100.0%	\$0.00
1995	\$196,350.00	\$377,000.00	\$0.00	\$377,000.00	\$0.00	\$377,000.00	100.0%	\$0.00	\$377,000.00	100.0%	\$0.00
1996	\$94,800.00	\$138,250.00	\$0.00	\$138,250.00	\$0.00	\$138,250.00	100.0%	\$0.00	\$138,250.00	100.0%	\$0.00
1997	\$92,850.00	\$181,068.00	\$0.00	\$181,068.00	\$0.00	\$181,068.00	100.0%	\$0.00	\$181,068.00	100.0%	\$0.00
1998	\$97,650.00	\$188,908.35	\$0.00	\$188,908.35	\$0.00	\$188,908.35	100.0%	\$0.00	\$188,908.35	100.0%	\$0.00
1999	\$103,950.00	\$158,073.00	\$0.00	\$158,073.00	\$0.00	\$158,073.00	100.0%	\$0.00	\$158,073.00	100.0%	\$0.00
2000	\$103,950.00	\$111,235.84	\$0.00	\$111,235.84	\$0.00	\$111,235.84	100.0%	\$0.00	\$111,235.84	100.0%	\$0.00
2001	\$115,500.00	\$209,322.00	\$0.00	\$209,322.00	\$0.00	\$209,322.00	100.0%	\$0.00	\$209,322.00	100.0%	\$0.00
2002	\$116,850.00	\$166,103.00	\$0.00	\$166,103.00	\$0.00	\$166,103.00	100.0%	\$0.00	\$166,103.00	100.0%	\$0.00
2003	\$112,900.80	\$365,000.00	\$0.00	\$365,000.00	\$0.00	\$365,000.00	100.0%	\$0.00	\$365,000.00	100.0%	\$0.00
2004	\$111,910.50	\$175,000.00	\$0.00	\$175,000.00	\$0.00	\$175,000.00	100.0%	\$0.00	\$175,000.00	100.0%	\$0.00
2005	\$108,662.25	\$250,000.00	\$0.00	\$250,000.00	\$0.00	\$250,000.00	100.0%	\$0.00	\$250,000.00	100.0%	\$0.00
2006	\$102,340.80	\$221,277.00	\$0.00	\$221,277.00	\$0.00	\$221,277.00	100.0%	\$0.00	\$221,277.00	100.0%	\$0.00
2007	\$101,693.10	\$411,975.00	\$0.00	\$411,975.00	\$0.00	\$411,975.00	100.0%	\$0.00	\$411,975.00	100.0%	\$0.00
2008	\$98,256.60	\$145,207.27	\$0.00	\$145,207.27	\$0.00	\$145,207.27	100.0%	\$0.00	\$145,207.27	100.0%	\$0.00
2009	\$109,256.40	\$200,000.00	\$0.00	\$200,000.00	\$0.00	\$200,000.00	100.0%	\$0.00	\$200,000.00	100.0%	\$0.00
2010	\$108,698.85	\$234,250.00	\$0.00	\$234,250.00	\$0.00	\$234,250.00	100.0%	\$0.00	\$234,250.00	100.0%	\$0.00
2011	\$96,247.35	\$198,529.00	\$0.00	\$198,529.00	\$0.00	\$198,529.00	100.0%	\$0.00	\$198,529.00	100.0%	\$0.00
2012	\$66,048.60	\$138,720.00	\$0.00	\$138,720.00	\$0.00	\$138,720.00	100.0%	\$0.00	\$138,720.00	100.0%	\$0.00
2013	\$64,703.55	\$125,000.00	\$0.00	\$125,000.00	\$0.00	\$125,000.00	100.0%	\$0.00	\$125,000.00	100.0%	\$0.00
2014	\$69,569.85	\$91,411.00	\$0.00	\$91,411.00	\$0.00	\$91,411.00	100.0%	\$0.00	\$91,411.00	100.0%	\$0.00
2015	\$63,548.40	\$70,000.00	\$0.00	\$70,000.00	\$0.00	\$70,000.00	100.0%	\$0.00	\$70,000.00	100.0%	\$0.00
2016	\$65,911.50	\$75,558.00	\$0.00	\$75,558.00	\$0.00	\$75,558.00	100.0%	\$0.00	\$75,558.00	100.0%	\$0.00
2017	\$64,884.15	\$64,885.00	\$0.00	\$64,885.00	\$0.00	\$64,885.00	100.0%	\$0.00	\$64,885.00	100.0%	\$0.00
2018	\$87,219.90	\$258,296.00	\$0.00	\$79,691.00	\$178,605.00	\$79,691.00	100.0%	\$178,605.00	\$79,691.00	100.0%	\$178,605.00
2019	\$74,399.55	\$141,102.00	\$0.00	\$75,212.00	\$65,890.00	\$75,212.00	100.0%	\$65,890.00	\$75,212.00	100.0%	\$65,890.00
2020	\$82,270.80	\$198,726.00	\$0.00	\$75,000.00	\$123,726.00	\$75,000.00	100.0%	\$123,726.00	\$75,000.00	100.0%	\$123,726.00
2021	\$84,535.35	\$100,000.00	\$0.00	\$0.00	\$100,000.00	\$0.00	0.0%	\$100,000.00	\$0.00	0.0%	\$100,000.00
2022	\$92,907.30	\$92,907.30	\$0.00	\$0.00	\$92,907.30	\$0.00	0.0%	\$92,907.30	\$0.00	0.0%	\$92,907.30
2023	\$92,711.10	\$92,711.10	\$0.00	\$0.00	\$92,711.10	\$0.00	0.0%	\$92,711.10	\$0.00	0.0%	\$92,711.10



DATE: 07-12-23 TIME: 11:01 PAGE: 13

IDIS - PR27

Fiscal Year	CHDO Requirement	Authorized Amount	Amount Suballocated to CL/CC	Amount Subgranted to CHDOS	Balance to Subgrant	Funds Committed to Activities	% Subg	Balance to Commit	Total Disbursed	% Subg Disb	Available to Disburse	
Total	\$3,150,476.70	\$5,664,977.46	\$31,171.60	\$4,979,966.46	\$653,839.40	\$4,979,966.46	100.0%	\$653,839.40	\$4,979,966.46	100.0%	\$653,839.40	



DATE: 07-12-23 TIME: 11:01 PAGE:

14

CHDO Loans (CL)

Fiscal				% Auth				
Year	Authorized Amount	Amount Subgranted	Amount Committed	Cmtd	Balance to Commit	Total Disbursed	% Auth Disb	Available to Disburse
1992	\$0.00	\$0.00	\$0.00	0.0%	\$0.00	\$0.00	0.0%	\$0.00
1993	\$0.00	\$0.00	\$0.00	0.0%	\$0.00	\$0.00	0.0%	\$0.00
1994	\$0.00	\$0.00	\$0.00	0.0%	\$0.00	\$0.00	0.0%	\$0.00
1995	\$0.00	\$0.00	\$0.00	0.0%	\$0.00	\$0.00	0.0%	\$0.00
1996	\$0.00	\$0.00	\$0.00	0.0%	\$0.00	\$0.00	0.0%	\$0.00
1997	\$0.00	\$0.00	\$0.00	0.0%	\$0.00	\$0.00	0.0%	\$0.00
1998	\$0.00	\$0.00	\$0.00	0.0%	\$0.00	\$0.00	0.0%	\$0.00
1999	\$0.00	\$0.00	\$0.00	0.0%	\$0.00	\$0.00	0.0%	\$0.00
2000	\$0.00	\$0.00	\$0.00	0.0%	\$0.00	\$0.00	0.0%	\$0.00
2001	\$0.00	\$0.00	\$0.00	0.0%	\$0.00	\$0.00	0.0%	\$0.00
2002	\$0.00	\$0.00	\$0.00	0.0%	\$0.00	\$0.00	0.0%	\$0.00
2003	\$0.00	\$0.00	\$0.00	0.0%	\$0.00	\$0.00	0.0%	\$0.00
2004	\$0.00	\$0.00	\$0.00	0.0%	\$0.00	\$0.00	0.0%	\$0.00
2005	\$0.00	\$0.00	\$0.00	0.0%	\$0.00	\$0.00	0.0%	\$0.00
2006	\$0.00	\$0.00	\$0.00	0.0%	\$0.00	\$0.00	0.0%	\$0.00
2007	\$0.00	\$0.00	\$0.00	0.0%	\$0.00	\$0.00	0.0%	\$0.00
2008	\$0.00	\$0.00	\$0.00	0.0%	\$0.00	\$0.00	0.0%	\$0.00
2009	\$0.00	\$0.00	\$0.00	0.0%	\$0.00	\$0.00	0.0%	\$0.00
2010	\$0.00	\$0.00	\$0.00	0.0%	\$0.00	\$0.00	0.0%	\$0.00
2011	\$0.00	\$0.00	\$0.00	0.0%	\$0.00	\$0.00	0.0%	\$0.00
2012	\$0.00	\$0.00	\$0.00	0.0%	\$0.00	\$0.00	0.0%	\$0.00
2013	\$0.00	\$0.00	\$0.00	0.0%	\$0.00	\$0.00	0.0%	\$0.00
2014	\$0.00	\$0.00	\$0.00	0.0%	\$0.00	\$0.00	0.0%	\$0.00
2015	\$0.00	\$0.00	\$0.00	0.0%	\$0.00	\$0.00	0.0%	\$0.00
2016	\$0.00	\$0.00	\$0.00	0.0%	\$0.00	\$0.00	0.0%	\$0.00
2017	\$0.00	\$0.00	\$0.00	0.0%	\$0.00	\$0.00	0.0%	\$0.00
2018	\$0.00	\$0.00	\$0.00	0.0%	\$0.00	\$0.00	0.0%	\$0.00
2019	\$0.00	\$0.00	\$0.00	0.0%	\$0.00	\$0.00	0.0%	\$0.00
2020	\$0.00	\$0.00	\$0.00	0.0%	\$0.00	\$0.00	0.0%	\$0.00
2021	\$0.00	\$0.00	\$0.00	0.0%	\$0.00	\$0.00	0.0%	\$0.00
2022	\$0.00	\$0.00	\$0.00	0.0%	\$0.00	\$0.00	0.0%	\$0.00
2023	\$0.00	\$0.00	\$0.00	0.0%	\$0.00	\$0.00	0.0%	\$0.00
Total	\$0.00	\$0.00	\$0.00	0.0%	\$0.00	\$0.00	0.0%	\$0.00



DATE: 07-12-23 TIME: 11:01 PAGE:

15

CHDO Capacity (CC)

Fiscal				% Auth				
Year	Authorized Amount	Amount Subgranted	Amount Committed	Cmtd	Balance to Commit	Total Disbursed	% Auth Disb	Available to Disburse
1992	\$22,500.00	\$0.00	\$22,500.00	100.0%	\$0.00	\$22,500.00	100.0%	\$0.00
1993	\$8,671.60	\$0.00	\$8,671.60	100.0%	\$0.00	\$8,671.60	100.0%	\$0.00
1994	\$0.00	\$0.00	\$0.00	0.0%	\$0.00	\$0.00	0.0%	\$0.00
1995	\$0.00	\$0.00	\$0.00	0.0%	\$0.00	\$0.00	0.0%	\$0.00
1996	\$0.00	\$0.00	\$0.00	0.0%	\$0.00	\$0.00	0.0%	\$0.00
1997	\$0.00	\$0.00	\$0.00	0.0%	\$0.00	\$0.00	0.0%	\$0.00
1998	\$0.00	\$0.00	\$0.00	0.0%	\$0.00	\$0.00	0.0%	\$0.00
1999	\$0.00	\$0.00	\$0.00	0.0%	\$0.00	\$0.00	0.0%	\$0.00
2000	\$0.00	\$0.00	\$0.00	0.0%	\$0.00	\$0.00	0.0%	\$0.00
2001	\$0.00	\$0.00	\$0.00	0.0%	\$0.00	\$0.00	0.0%	\$0.00
2002	\$0.00	\$0.00	\$0.00	0.0%	\$0.00	\$0.00	0.0%	\$0.00
2003	\$0.00	\$0.00	\$0.00	0.0%	\$0.00	\$0.00	0.0%	\$0.00
2004	\$0.00	\$0.00	\$0.00	0.0%	\$0.00	\$0.00	0.0%	\$0.00
2005	\$0.00	\$0.00	\$0.00	0.0%	\$0.00	\$0.00	0.0%	\$0.00
2006	\$0.00	\$0.00	\$0.00	0.0%	\$0.00	\$0.00	0.0%	\$0.00
2007	\$0.00	\$0.00	\$0.00	0.0%	\$0.00	\$0.00	0.0%	\$0.00
2008	\$0.00	\$0.00	\$0.00	0.0%	\$0.00	\$0.00	0.0%	\$0.00
2009	\$0.00	\$0.00	\$0.00	0.0%	\$0.00	\$0.00	0.0%	\$0.00
2010	\$0.00	\$0.00	\$0.00	0.0%	\$0.00	\$0.00	0.0%	\$0.00
2011	\$0.00	\$0.00	\$0.00	0.0%	\$0.00	\$0.00		\$0.00
2012	\$0.00	\$0.00	\$0.00	0.0%	\$0.00	\$0.00	0.0%	\$0.00
2013	\$0.00	\$0.00	\$0.00	0.0%	\$0.00	\$0.00	0.0%	\$0.00
2014	\$0.00	\$0.00	\$0.00	0.0%	\$0.00	\$0.00		\$0.00
2015	\$0.00	\$0.00	\$0.00	0.0%	\$0.00	\$0.00		\$0.00
2016	\$0.00	\$0.00	\$0.00	0.0%	\$0.00	\$0.00		\$0.00
2017	\$0.00	\$0.00	\$0.00	0.0%	\$0.00	\$0.00		\$0.00
2018	\$0.00	\$0.00	\$0.00	0.0%	\$0.00	\$0.00	0.0%	\$0.00
2019	\$0.00	\$0.00	\$0.00	0.0%	\$0.00	\$0.00	0.0%	\$0.00
2020	\$0.00	\$0.00	\$0.00	0.0%	\$0.00	\$0.00	0.0%	\$0.00
2021	\$0.00	\$0.00	\$0.00	0.0%	\$0.00	\$0.00	0.0%	\$0.00
2022	\$0.00	\$0.00	\$0.00	0.0%	\$0.00	\$0.00		\$0.00
2023	\$0.00	\$0.00	\$0.00	0.0%	\$0.00	\$0.00	0.0%	\$0.00
Total	\$31,171.60	\$0.00	\$31,171.60	100.0%	\$0.00	\$31,171.60	100.0%	\$0.00



DATE: 07-12-23 TIME: 11:01 PAGE:

16

Reservations to State Recipients and Subrecipients (SU)

Fiscal		Amount Subgranted						
Year	Authorized Amount	to Other Entities	Amount Committed	% Auth Cmtd	Balance to Commit	Total Disbursed	% Auth Disb	Available to Disburse
1992	\$0.00	\$0.00	\$0.00	0.0%	\$0.00	\$0.00	0.0%	\$0.00
1993	\$0.00	\$0.00	\$0.00	0.0%	\$0.00	\$0.00	0.0%	\$0.00
1994	\$0.00	\$0.00	\$0.00	0.0%	\$0.00	\$0.00	0.0%	\$0.00
1995	\$0.00	\$0.00	\$0.00	0.0%	\$0.00	\$0.00	0.0%	\$0.00
1996	\$38,614.78	\$38,614.78	\$38,614.78	100.0%	\$0.00	\$38,614.78	100.0%	\$0.00
1997	\$0.00	\$0.00	\$0.00	0.0%	\$0.00	\$0.00	0.0%	\$0.00
1998	\$0.00	\$0.00	\$0.00	0.0%	\$0.00	\$0.00	0.0%	\$0.00
1999	\$0.00	\$0.00	\$0.00	0.0%	\$0.00	\$0.00	0.0%	\$0.00
2000	\$0.00	\$0.00	\$0.00	0.0%	\$0.00	\$0.00	0.0%	\$0.00
2001	\$0.00	\$0.00	\$0.00	0.0%	\$0.00	\$0.00	0.0%	\$0.00
2002	\$0.00	\$0.00	\$0.00	0.0%	\$0.00	\$0.00	0.0%	\$0.00
2003	\$0.00	\$0.00	\$0.00	0.0%	\$0.00	\$0.00	0.0%	\$0.00
2004	\$0.00	\$0.00	\$0.00	0.0%	\$0.00	\$0.00	0.0%	\$0.00
2005	\$0.00	\$0.00	\$0.00	0.0%	\$0.00	\$0.00	0.0%	\$0.00
2006	\$0.00	\$0.00	\$0.00	0.0%	\$0.00	\$0.00	0.0%	\$0.00
2007	\$0.00	\$0.00	\$0.00	0.0%	\$0.00	\$0.00	0.0%	\$0.00
2008	\$0.00	\$0.00	\$0.00	0.0%	\$0.00	\$0.00	0.0%	\$0.00
2009	\$0.00	\$0.00	\$0.00	0.0%	\$0.00	\$0.00	0.0%	\$0.00
2010	\$0.00	\$0.00	\$0.00	0.0%	\$0.00	\$0.00	0.0%	\$0.00
2011	\$0.00		\$0.00	0.0%	\$0.00	\$0.00	0.0%	
2012	\$0.00	\$0.00	\$0.00	0.0%	\$0.00	\$0.00	0.0%	\$0.00
2013	\$0.00		\$0.00	0.0%	\$0.00	\$0.00	0.0%	
2014	\$0.00		\$0.00	0.0%	\$0.00	\$0.00	0.0%	
2015	\$0.00		\$0.00	0.0%	\$0.00	\$0.00	0.0%	
2016	\$0.00		\$0.00	0.0%	\$0.00	\$0.00	0.0%	
2017	\$0.00		\$0.00	0.0%	\$0.00	\$0.00	0.0%	
2018	\$0.00		\$0.00	0.0%	\$0.00	\$0.00	0.0%	
2019	\$0.00	\$0.00	\$0.00	0.0%	\$0.00	\$0.00	0.0%	\$0.00
2020	\$0.00		\$0.00	0.0%	\$0.00	\$0.00	0.0%	
2021	\$0.00		\$0.00	0.0%	\$0.00	\$0.00	0.0%	
2022	\$0.00		\$0.00	0.0%	\$0.00	\$0.00	0.0%	
2023	\$0.00	\$0.00	\$0.00	0.0%	\$0.00	\$0.00	0.0%	
Total	\$38,614.78	\$38,614.78	\$38,614.78	100.0%	\$0.00	\$38,614.78	100.0%	\$0.00



DATE: 07-12-23 TIME: 11:01 PAGE: 17

Total Program Funds

Fiscal							Disbursed		
Year		Local Account	Committed	Net Disbursed for			Pending		Available to
	Total Authorization	Funds	Amount	Activities	AD/CO/CB	Net Disbursed	Approval	Total Disbursed	Disburse
1992	\$750,000.00	\$0.00	\$750,000.00	\$637,500.00		\$750,000.00	\$0.00	\$750,000.00	\$0.00
1993	\$509,000.00	\$0.00	\$509,000.00	\$432,650.00	\$76,350.00	\$509,000.00	\$0.00	\$509,000.00	\$0.00
1994	\$1,207,000.00	\$3,700.00	\$1,210,700.00	\$1,034,200.00	\$176,500.00	\$1,210,700.00	\$0.00	\$1,210,700.00	\$0.00
1995	\$1,309,000.00	\$0.00	\$1,309,000.00	\$1,154,525.00	\$154,475.00	\$1,309,000.00	\$0.00	\$1,309,000.00	\$0.00
1996	\$632,000.00	\$37,451.20	\$669,451.20	\$602,470.42	\$66,980.78	\$669,451.20	\$0.00	\$669,451.20	\$0.00
1997	\$619,000.00	\$12,764.41	\$631,764.41	\$559,284.41	\$72,480.00	\$631,764.41	\$0.00	\$631,764.41	\$0.00
1998	\$651,000.00	\$34,599.04	\$685,599.04	\$587,949.04	\$97,650.00	\$685,599.04	\$0.00	\$685,599.04	\$0.00
1999	\$693,000.00	\$48,822.72	\$741,822.72	\$660,810.72	\$81,012.00	\$741,822.72	\$0.00	\$741,822.72	\$0.00
2000	\$693,000.00	\$89,420.77	\$782,420.77	\$678,470.77	\$103,950.00	\$782,420.77	\$0.00	\$782,420.77	\$0.00
2001	\$770,000.00	\$58,226.82	\$828,226.82	\$713,626.82	\$114,600.00	\$828,226.82	\$0.00	\$828,226.82	\$0.00
2002	\$779,000.00	\$112,570.36	\$891,570.36	\$785,576.77	\$105,993.59	\$891,570.36	\$0.00	\$891,570.36	\$0.00
2003	\$752,672.00	\$116,317.63	\$868,989.63	\$756,089.63	\$112,900.00	\$868,989.63	\$0.00	\$868,989.63	\$0.00
2004	\$819,734.00	\$137,937.76	\$957,671.76	\$869,064.76	\$88,607.00	\$957,671.76	\$0.00	\$957,671.76	\$0.00
2005	\$747,152.00	\$208,107.76	\$955,259.76	\$846,598.76	\$108,661.00	\$955,259.76	\$0.00	\$955,259.76	\$0.00
2006	\$693,617.00	\$172,434.99	\$866,051.99	\$763,711.99	\$102,340.00	\$866,051.99	\$0.00	\$866,051.99	\$0.00
2007	\$689,299.00	\$87,675.66	\$776,974.66	\$675,282.66	\$101,692.00	\$776,974.66	\$0.00	\$776,974.66	\$0.00
2008	\$659,628.00	\$100,119.07	\$759,747.07	\$661,491.07	\$98,256.00	\$759,747.07	\$0.00	\$759,747.07	\$0.00
2009	\$728,376.00	\$100,538.14	\$828,914.14	\$719,659.14	\$109,255.00	\$828,914.14	\$0.00	\$828,914.14	\$0.00
2010	\$724,659.00	\$83,099.96	\$807,758.96	\$699,350.08	\$108,408.88	\$807,758.96	\$0.00	\$807,758.96	\$0.00
2011	\$641,649.00	\$22,767.96	\$664,416.96	\$568,170.96	\$96,246.00	\$664,416.96	\$0.00	\$664,416.96	\$0.00
2012	\$440,324.00	\$102,421.33	\$542,745.33	\$476,699.33	\$66,046.00	\$542,745.33	\$0.00	\$542,745.33	\$0.00
2013	\$431,357.00	\$56,325.36	\$487,682.36	\$422,980.36	\$64,702.00	\$487,682.36	\$0.00	\$487,682.36	\$0.00
2014	\$463,799.00	\$104,757.18	\$568,556.18	\$498,990.18	\$69,566.00	\$568,556.18	\$0.00	\$568,556.18	\$0.00
2015	\$423,656.00	\$74,567.94	\$498,223.94	\$434,678.94	\$63,545.00	\$498,223.94	\$0.00	\$498,223.94	\$0.00
2016	\$439,410.00	\$113,506.15	\$552,916.15	\$487,359.15	\$65,557.00	\$552,916.15	\$0.00	\$552,916.15	\$0.00
2017	\$432,561.00	\$72,787.89	\$505,348.89	\$462,092.89	\$43,256.00	\$505,348.89	\$0.00	\$505,348.89	\$0.00
2018	\$581,466.00	\$110,258.27	\$513,119.27	\$454,972.67	\$58,146.60	\$513,119.27	\$0.00	\$513,119.27	\$178,605.00
2019	\$495,997.00	\$57,952.59	\$488,059.59	\$438,460.59	\$49,599.00	\$488,059.59	\$0.00	\$488,059.59	\$65,890.00
2020	\$548,472.00	\$42,690.62	\$467,436.62	\$325,850.49	\$54,746.00	\$380,596.49	\$0.00	\$380,596.49	\$210,566.13
2021	\$563,569.00	\$240,029.34	\$315,442.23	\$117,525.46	\$44,699.39	\$162,224.85	\$0.00	\$162,224.85	\$641,373.49
2022	\$619,382.00	\$81,478.92	\$81,478.92	\$81,478.92	\$0.00	\$81,478.92	\$0.00	\$81,478.92	\$619,382.00
2023	\$618,074.00	\$12,170.49	\$6,728.04	\$6,728.04	\$0.00	\$6,728.04	\$0.00	\$6,728.04	\$623,516.45



DATE: 07-12-23 TIME: 11:01 PAGE: 18

IDIS - PR27

Fiscal							Disbursed		
		Local Account	Committed	Net Disbursed for	Net Disbursed for		Pending		Available to
Year	Total Authorization	Funds	Amount	Activities	AD/CO/CB	Net Disbursed	Approval	Total Disbursed	Disburse
	Total Authorization	i unus	Aillouit	Activities	ADICOICD	itel Disbuised	Approvai	Total Disbuised	Disbuise



DATE: 07-12-23 TIME: 11:01 PAGE:

19

Total Program Percent

Fiscal Year T 1992 1993 1994	Total Authorization \$750,000.00 \$509,000.00	Account Funds	% Committed for Activities	% Disb for	% Disb for				
1992 1993	\$750,000.00			Activities	AD/CO/CB	% Net Disbursed	Pending Approval	% Total Disbursed	% Available to Disburse
1993	+/	\$0.00	100.0%	85.0%	15.0%	100.0%	0.0%		0.0%
		\$0.00	100.0%	85.0%	15.0%	100.0%	0.0%		0.0%
1994	· · · · · · · · · · · · · · · · · · ·		100.0%	85.4%	14.6%	100.0%	0.0%		
	\$1,207,000.00	\$3,700.00							0.0%
1995	\$1,309,000.00	\$0.00	100.0%	88.1%	11.8%	100.0%	0.0%		0.0%
1996	\$632,000.00	\$37,451.20	100.0%	89.9%	10.5%	100.0%	0.0%		0.0%
1997	\$619,000.00	\$12,764.41	100.0%	88.5%	11.7%	100.0%	0.0%		0.0%
1998	\$651,000.00	\$34,599.04	100.0%	85.7%	15.0%	100.0%	0.0%		0.0%
1999	\$693,000.00	\$48,822.72	100.0%	89.0%	11.6%	100.0%	0.0%		0.0%
2000	\$693,000.00	\$89,420.77	100.0%	86.7%	15.0%	100.0%	0.0%		0.0%
2001	\$770,000.00	\$58,226.82	100.0%	86.1%	14.8%	100.0%	0.0%		0.0%
2002	\$779,000.00	\$112,570.36	100.0%	88.1%	13.6%	100.0%	0.0%		0.0%
2003	\$752,672.00	\$116,317.63	100.0%	87.0%	14.9%	100.0%	0.0%		0.0%
2004	\$819,734.00	\$137,937.76	100.0%	90.7%	10.8%	100.0%	0.0%		0.0%
2005	\$747,152.00	\$208,107.76	100.0%	88.6%	14.5%	100.0%	0.0%		0.0%
2006	\$693,617.00	\$172,434.99	100.0%	88.1%	14.7%	100.0%	0.0%		0.0%
2007	\$689,299.00	\$87,675.66	100.0%	86.9%	14.7%	100.0%	0.0%		0.0%
2008	\$659,628.00	\$100,119.07	99.9%	87.0%	14.8%	99.9%	0.0%	99.9%	0.0%
2009	\$728,376.00	\$100,538.14	100.0%	86.8%	14.9%	100.0%	0.0%	100.0%	0.0%
2010	\$724,659.00	\$83,099.96	100.0%	86.5%	14.9%	100.0%	0.0%	100.0%	0.0%
2011	\$641,649.00	\$22,767.96	100.0%	85.5%	14.9%	100.0%	0.0%	100.0%	0.0%
2012	\$440,324.00	\$102,421.33	100.0%	87.8%	14.9%	100.0%	0.0%	100.0%	0.0%
2013	\$431,357.00	\$56,325.36	100.0%	86.7%	14.9%	100.0%	0.0%	100.0%	0.0%
2014	\$463,799.00	\$104,757.18	100.0%	87.7%	14.9%	100.0%	0.0%	100.0%	0.0%
2015	\$423,656.00	\$74,567.94	100.0%	87.2%	14.9%	100.0%	0.0%	100.0%	0.0%
2016	\$439,410.00	\$113,506.15	100.0%	88.1%	14.9%	100.0%	0.0%	100.0%	0.0%
2017	\$432,561.00	\$72,787.89	100.0%	91.4%	9.9%	100.0%	0.0%	100.0%	0.0%
2018	\$581,466.00	\$110,258.27	74.1%	65.7%	9.9%	74.1%	0.0%	74.1%	25.8%
2019	\$495,997.00	\$57,952.59	88.1%	79.1%	9.9%	88.1%	0.0%		11.8%
2020	\$548,472.00	\$42,690.62	79.0%	55.1%	9.9%	64.3%	0.0%		35.6%
2021	\$563,569.00	\$240,029.34	39.2%	14.6%	7.9%	20.1%	0.0%		79.8%
2022	\$619,382.00	\$81,478.92	11.6%	11.6%	0.0%	11.6%	0.0%		88.3%
2023	\$618,074.00	\$12,170.49	1.0%	1.0%	0.0%	1.0%	0.0%		98.9%



DATE: 07-12-23 TIME: 11:01 PAGE: 20

IDIS - PR27

Fiscal Year	Total Authorization	Local Account Funds	% Committed for Activities	% Disb for Activities	% Disb for AD/CO/CB	% Net Disbursed	% Disbursed Pending Approval	% Total Disbursed	% Available to Disburse	
Total	\$21,126,853.00	\$2,495,500.33	91.1%	78.7%	12.6%	90.0%	0.0%	90.0%	9.9%	



U.S. Department of Housing and Urban Development

DATE:

TIME:

PAGE:

07-12-23

10:58

Office of Community Planning and Development

Integrated Disbursement and Information System

PR49 - HOME Deadline Compliance Status Report - Grant Specific

Grant Year: 2022

Grantee	State		Deadline Date	Original Allocation	Adjustments	Requirement Amount	Total through Deadline	%	Shortfall
ST. LOUIS COUNTY CONSORTIUM	MN	Disbursements	09/30/2030	\$619,382	\$0	\$619,382	\$0	0.00%	\$619,382

Source: Data entered by HOME Participating Jurisdictions into HUD's Integrated Disbursement and Information System (IDIS)

⁺⁺ Adjustments could include CHDO reallocations, grant reductions, deobligations, recapture of expired funds, or waivers of deadline requirements due to Presidentially-declared disasters.

[#] Due to CHDO deobligation or waiver, PJ could have met its cumulative CHDO reservation requirement with a percentage less than 15%.



U.S. Department of Housing and Urban Development Office of Community Planning and Development Integrated Disbursement and Information System PR91 - ESG Financial Summary

DATE: 07-12-23 TIME: 10:54 PAGE: 1

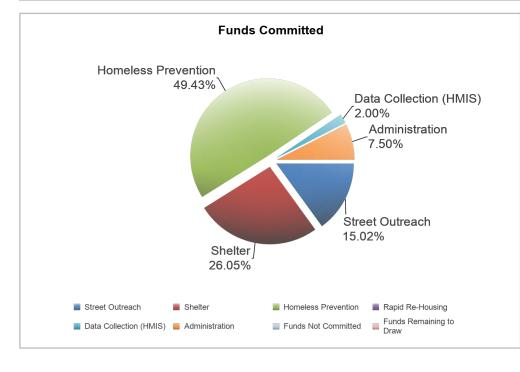
ST. LOUIS COUNTY, MN 2022

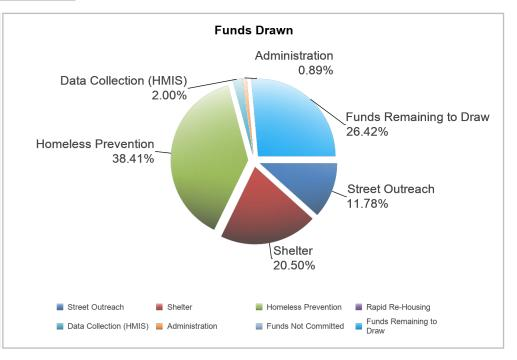
ESG Program Level Summary

Grant Number	Total Grant Amount	Total Funds Committed	Total Funds Available to Commit	% of Grant Funds Not Committed	Grant Funds Drawn	% of Grant Funds Drawn	Available to Draw	% Remaining to Draw
E22UC270005	\$169,123.00	\$169,123.00	\$0.00	0.00%	\$124,444.93	73.58%	\$44,678.07	26.42%

ESG Program Components

Activity Type	Total Committed to Activities	% of Grant Committed	Drawn Amount	% of Grant Drawn
Street Outreach	\$25,400.00	15.02%	\$19,924.15	11.78%
Shelter	\$44,063.00	26.05%	\$34,672.23	20.50%
Homeless Prevention	\$83,593.00	49.43%	\$64,965.55	38.41%
Rapid Re-Housing	\$0.00	0.00%	\$0.00	0.00%
Data Collection (HMIS)	\$3,383.00	2.00%	\$3,383.00	2.00%
Administration	\$12,684.00	7.50%	\$1,500.00	0.89%
Funds Not Committed	\$0.00	0.00%	\$0.00	0.00%
Funds Remaining to Draw	\$0.00	0.00%	\$44,678.07	26.42%
Total	\$169,123.00	100.00%	\$169,123.00	100.00%







U.S. Department of Housing and Urban Development Office of Community Planning and Development Integrated Disbursement and Information System PR91 - ESG Financial Summary

DATE: 07-12-23 TIME: 10:54 PAGE: 2

ST. LOUIS COUNTY, MN

2022

24-Month Grant Expenditure Deadline

All of the recipient's grant must be expended for eligible activity costs within 24 months after the date HUD signs the grant agreement with the recipient. Expenditure means either an actual cash disbursement for a direct charge for a good or service or an indirect cost or the accrual of a direct charge for a good or service or an indirect cost. This report uses draws in IDIS to measure expenditures. HUD allocated Fiscal Year 2011 ESG funds in two allocations. For FY2011, this Obligation Date is the date of the first allocation. This report does not list the Obligation Date, does not calculate the Expenditure Deadline, and does not track the Days Remaining for the FY 2011 second allocation.

Grant Amount: \$169,123.00

Grant Number	Draws to Date	HUD Obligation Date	Expenditure Deadline	Days Remaining to Meet Requirement Date	Expenditures Required
E22UC270005	\$124,444.93	09/13/2022	09/13/2024	429	\$44,678.07

60% Cap on Emergency Shelter and Street Outreach

The cap refers to the total amount of the recipient's fiscal year grant, allowed for emergency shelter and street outreach activities, is capped at 60 percent. This amount cannot exceed the greater of: (1) 60% of the overall grant for the year; or, (2) the amount of Fiscal Year 2010 ESG funds committed for homeless assistance activities. (Note: the HESG-CV grants are currently exempt from the 60% funding cap restrictions.)

Amount Committed to Shelter	Amount Committed to Street Outreach	Total Amount Committed to Shelter and Street Outreach	% Committed to Shelter and Street Outreach	2010 Funds Committed to Homeless Assistance Activities	Total Drawn for Shelter and Street Outreach	% Drawn for Shelter and Street Outreach
\$44,063.00	\$25,400.00	\$69,463.00	41.07%	\$69,463.00	\$54,596.38	32.28%



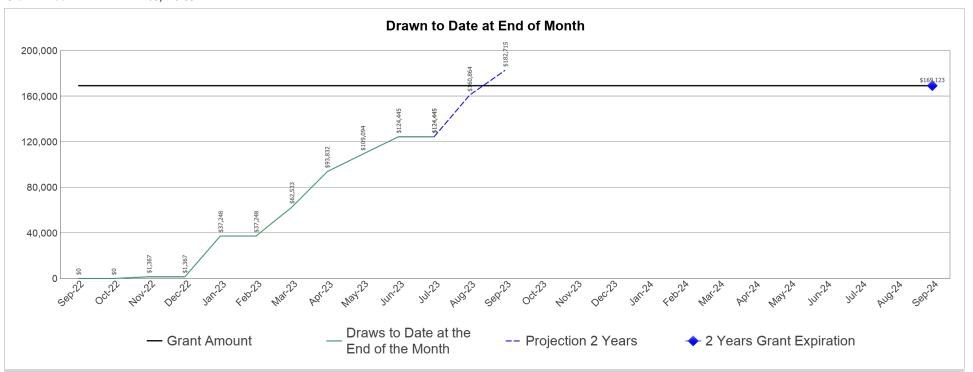
U.S. Department of Housing and Urban Development Office of Community Planning and Development Integrated Disbursement and Information System PR91 - ESG Financial Summary

DATE: 07-12-23 TIME: 10:54 PAGE: 3

ST. LOUIS COUNTY, MN 2022

ESG Draws By Month (at the total grant level):

Grant Amount: 169,123.00



ESG Draws By Quarter (at the total grant level):

Quarter End Date	Draws for the Quarter	Draws to Date at the End of the Quarter	% Drawn for the Quarter	% Drawn to Date at End of Quarter
09/30/2022	\$0.00	\$0.00	0.00%	0.00%
12/31/2022	\$1,367.47	\$1,367.47	0.81%	0.81%
03/31/2023	\$61,165.18	\$62,532.65	36.17%	36.97%
06/30/2023	\$61,912.28	\$124,444.93	36.61%	73.58%
09/30/2023	\$0.00	\$124,444.93	0.00%	73.58%



U.S. Department of Housing and Urban Development Office of Community Planning and Development Integrated Disbursement and Information System PR91 - ESG Financial Summary

DATE: 07-12-23 TIME: 10:54 PAGE: 4

ST. LOUIS COUNTY, MN

2022

ESG Subrecipient Commitments and Draws by Activity Category:

Subecipient	Activity Type	Committed	Drawn
	Administration	\$12,684.00	\$1,500.00
CT LOUIS COUNTY	Total	\$12,684.00	\$1,500.00
ST. LOUIS COUNTY	Total Remaining to be Drawn	\$0.00	\$11,184.00
	Percentage Remaining to be Drawn	\$0.00	88.17%
	Data Collection (HMIS)	\$3,383.00	\$3,383.00
Institute for Community Alliances	Total	\$3,383.00	\$3,383.00
institute for Community Amarices	Total Remaining to be Drawn	\$0.00	\$0.00
	Percentage Remaining to be Drawn	\$0.00	0.00%
	Street Outreach	\$25,400.00	\$19,924.15
Range Transitional Housing	Total	\$25,400.00	\$19,924.15
Range Transitional Housing	Total Remaining to be Drawn	\$0.00	\$5,475.85
	Percentage Remaining to be Drawn	\$0.00	21.56%
	Shelter	\$44,063.00	\$34,672.23
	Homeless Prevention	\$68,593.00	\$58,765.29
Arrowhead Economic Opportunity Agency	Total	\$112,656.00	\$93,437.52
	Total Remaining to be Drawn	\$0.00	\$19,218.48
	Percentage Remaining to be Drawn	\$0.00	17.06%
	Homeless Prevention	\$15,000.00	\$6,200.26
Logal Aid Sarviga of Northagatora Minagasta	Total	\$15,000.00	\$6,200.26
Legal Aid Service of Northeastern Minnesota	Total Remaining to be Drawn	\$0.00	\$8,799.74
	Percentage Remaining to be Drawn	\$0.00	58.66%



U.S. Department of Housing and Urban Development Office of Community Planning and Development Integrated Disbursement and Information System PR91 - ESG Financial Summary

DATE: 07-12-23 TIME: 10:54 PAGE: 5

ST. LOUIS COUNTY, MN 2022

ESG Subrecipients by Activity Category

Activity Type	Subecipient
Street Outreach	Range Transitional Housing
Shelter	Arrowhead Economic Opportunity Agency
Hamalaga Daguantian	Arrowhead Economic Opportunity Agency
Homeless Prevention	Legal Aid Service of Northeastern Minnesota
Data Collection (HMIS)	Institute for Community Alliances
Administration	ST. LOUIS COUNTY

U.S. Department of Housing and Urban Development
Office of Community Planning and Development
Integrated Disbursement and Information System
List of Activities By Program Year And Project
ST. LOUIS COUNTY,MN

DATE: 07-12-23 TIME: 17:13

PAGE:

1

REPORT FOR CPD PROGRAM:

CDBG, HOME, HESG

PGM YR: 2022

Formula and Competitive Grants only, CARES Act Grants only

Plan Year	IDIS Project	Project	IDIS Activity ID	Activity Name	Activity Status	Program	Funded Amount	Draw Amount	Balance
2022	1	Access North - Aging in Place	3609	Access North - Aging in Place	Open	CDBG	\$20,000.00	\$7,352.56	\$12,647.44
		Project Total					\$20,000.00	\$7,352.56	\$12,647.44
	2	AEOA-Single Family Rehabilitation Loan Program	3610	AEOA - SINGLE FAMILY REHAB LOAN PROGRAM	Open	CDBG	\$200,000.00	\$0.00	\$200,000.00
		Project Total					\$200,000.00	\$0.00	\$200,000.00
	3	Chisholm HRA - Maple View Rehabilitation	3611	Chisholm HRA - Sunny Slope and Maple View Rehabilitation	Open	CDBG	\$38,000.00	\$32,495.70	\$5,504.30
		Project Total					\$38,000.00	\$32,495.70	\$5,504.30
	4	Cook HRA - Homestead Apartments Rehabilitation	3612	Cook HRA - Homestead Apartments Rehabiliation	Open	CDBG	\$17,000.00	\$0.00	\$17,000.00
		Project Total					\$17,000.00	\$0.00	\$17,000.00
	5	Eveleth HRA - Hilltop Homes Rehabilitation	3613	Eveleth HRA - Hilltop Homes Rehab	Open	CDBG	\$50,000.00	\$0.00	\$50,000.00
		Project Total					\$50,000.00	\$0.00	\$50,000.00
	6	North St Louis County Habitat for Humanity - Habitat Building Program	3614	NSLC - Habitat Building Program	Open	CDBG	\$25,000.00	\$2,500.00	\$22,500.00
		Project Total					\$25,000.00	\$2,500.00	\$22,500.00
	7	Northeast Entrepreneur Fund - Microenterprise Business Assistance	3615	Entrepreneur Fund - Microenterprise Business Assistance	Completed	CDBG	\$20,000.00	\$20,000.00	\$0.00
		Project Total					\$20,000.00	\$20,000.00	\$0.00
	8	SOAR Career Solutions	3616	SOAR Career Solutions - Living Wage Employment Services	Completed	CDBG	\$20,000.00	\$20,000.00	\$0.00
		Project Total					\$20,000.00	\$20,000.00	\$0.00
	9	City of Buhl - Buhl/Kinney Senior Center Improvements	3617	City of Buhl - Buhl/Kinney Senior Center Improvements	Completed	CDBG	\$48,000.00	\$48,000.00	\$0.00
		Project Total					\$48,000.00	\$48,000.00	\$0.00
	10	City of Gilbert - Community Center Accessibility Improvements - Phase II	3618	City of Gilbert - Community Center Accessibility Improvements - Phase II	Open	CDBG	\$50,000.00	\$0.00	\$50,000.00
		Project Total					\$50,000.00	\$0.00	\$50,000.00
	11	City of Aurora - Water Treatment Facility Construction	3619	City of Aurora - Water Treatment Facility Construction	Open	CDBG	\$150,000.00	\$0.00	\$150,000.00
		Project Total					\$150,000.00	\$0.00	\$150,000.00
	12	Township of Breitung - Infrastructure	3620	Township of Breitung - Infrastructure	Open	CDBG	\$90,000.00	\$10,800.00	\$79,200.00
		Project Total					\$90,000.00	\$10,800.00	\$79,200.00
	13	City of Ely - Wastewater Treatment Facility Improvements	3621	City of Ely - Wastewater Treatment Facility Improvements	Open	CDBG	\$140,000.00	\$140,000.00	\$0.00
		Project Total					\$140,000.00	\$140,000.00	\$0.00
	14	City of Eveleth - Infrastructure	3622	City of Eveleth - Infrastructure	Completed	CDBG	\$100,000.00	\$100,000.00	\$0.00
		Project Total					\$100,000.00	\$100,000.00	\$0.00
	15	City of Floodwood - Infrastructure	3623	City of Floodwood - Infrastructure	Open	CDBG	\$140,000.00	\$0.00	\$140,000.00

U.S. Department of Housing and Urban Development
Office of Community Planning and Development
Integrated Disbursement and Information System
List of Activities By Program Year And Project
ST. LOUIS COUNTY,MN

Plan Year	IDIS Project	Project	IDIS Activity ID	Activity Name	Activity Status	Program	Funded Amount	Draw Amount	Balance
2022	15	Project Total					\$140,000.00	\$0.00	\$140,000.00
	16	City of Hibbing - Infrastructure	3624	City of Hibbing - Infrastructure	Completed	CDBG	\$150,000.00	\$150,000.00	\$0.00
		Project Total					\$150,000.00	\$150,000.00	\$0.00
	17	Hibbing Public Utilities Commission - Infrastructure	3625	Hibbing Public Utilities Commission - Infrastructure	Completed	CDBG	\$77,000.00	\$77,000.00	\$0.00
		Project Total					\$77,000.00	\$77,000.00	\$0.00
	18	City of Orr - Infrastructure	3626	City of Orr - Infrastructure	Open	CDBG	\$90,000.00	\$0.00	\$90,000.00
		Project Total					\$90,000.00	\$0.00	\$90,000.00
	19	City of Virginia - Infrastructure	3627	City of Virginia - Infrastructure	Open	CDBG	\$65,000.00	\$0.00	\$65,000.00
		Project Total					\$65,000.00	\$0.00	\$65,000.00
	20	City of Winton - Infrastructure	3628	City of Winton - Infrastructure	Open	CDBG	\$50,000.00	\$0.00	\$50,000.00
		Project Total					\$50,000.00	\$0.00	\$50,000.00
	21	Advocates for Family Peace - Children's Program	3629	Advocates for Family Peace - Children & Domestic Violence Prevention & Intervention	Open	CDBG	\$18,000.00	\$12,518.83	\$5,481.17
		Project Total					\$18,000.00	\$12,518.83	\$5,481.17
	22	Arrowhead Economic Opportunity Agency - Homeless Shelter Operations	3630	Arrowhead Economic Opportunity Agency - Homeless Shelter Operations	Open	CDBG	\$43,000.00	\$22,196.05	\$20,803.95
		Project Total					\$43,000.00	\$22,196.05	\$20,803.95
	23	Arrowhead Economic Opportunity Agency - Homeless Youth Services	3631	Arrowhead Economic Opportunity Agency - Homeless Youth Services	Open	CDBG	\$23,000.00	\$20,602.00	\$2,398.00
		Project Total					\$23,000.00	\$20,602.00	\$2,398.00
	24	Legal Aid Service of NE Minnesota - Housing Counseling, Information & Litigation Project	3632	Legal Aid Service of NE Minnesota - Housing Counseling, Information & Litigation Project	Open	CDBG	\$33,000.00	\$30,801.43	\$2,198.57
		Project Total					\$33,000.00	\$30,801.43	\$2,198.57
	25	Project Care Free Clinic - Clinic Operations	3633	Project Care Free Clinic - Clinic Operations	Completed	CDBG	\$15,000.00	\$15,000.00	\$0.00
		Project Total					\$15,000.00	\$15,000.00	\$0.00
	26	Quad City Food Shelf - AEOA - Food Shelf Operations	3634	Quad City Food Shelf - AEOA - Food Shelf Operations	Completed	CDBG	\$13,000.00	\$13,000.00	\$0.00
		Project Total					\$13,000.00	\$13,000.00	\$0.00
	27	Range Transitional Housing - Transitional & Permanent Housing Program	3635	Range Transitional Housing - Transitional & Permanent Housing Program	Open	CDBG	\$40,000.00	\$33,646.71	\$6,353.29
		Project Total					\$40,000.00	\$33,646.71	\$6,353.29
	28	The Salvation Army - Hibbing - Melting Pot Meals Program	3636	The Salvation Army - Hibbing - Melting Pot Meals Program	Completed	CDBG	\$17,000.00	\$17,000.00	\$0.00
		Project Total					\$17,000.00	\$17,000.00	\$0.00
	29	The Salvation Army - Virginia - Virginia Supper Club	3637	The Salvation Army - Virginia - Virginia Supper Club	Completed	CDBG	\$17,000.00	\$17,000.00	\$0.00
		Project Total					\$17,000.00	\$17,000.00	\$0.00
	30	Sexual Assault Program of Northern St Louis County - Youth Outreach Services	3638	Sexual Assault Program of Northern St Louis County - Youth Outreach Services	Completed	CDBG	\$23,000.00	\$23,000.00	\$0.00
		Project Total					\$23,000.00	\$23,000.00	\$0.00

U.S. Department of Housing and Urban Development Office of Community Planning and Development Integrated Disbursement and Information System List of Activities By Program Year And Project ST. LOUIS COUNTY,MN

Plan Year	IDIS Project	Project	IDIS Activity ID	Activity Name	Activity Status	Program	Funded Amount	Draw Amount	Balance
2022	31	United Way of Northeastern MN - Buddy Backpacks Program	3639	United Way of Northeastern MN - Buddy Backpacks Program	Completed	CDBG	\$18,000.00	\$18,000.00	\$0.00
		Project Total					\$18,000.00	\$18,000.00	\$0.00
	32	St Louis County - General Administration	3640	St Louis County - General Administration - 2022	Open	CDBG	\$391,209.00	\$77,064.70	\$314,144.30
		Project Total					\$391,209.00	\$77,064.70	\$314,144.30
	33	ESG2022 ST. LOUIS COUNTY	3659	ESG22 Street Outreach	Open	HESG	\$25,400.00	\$19,924.15	\$5,475.85
			3660	ESG22 Shelter	Open	HESG	\$44,063.00	\$34,672.23	\$9,390.77
			3661	ESG22 Homeless Prevention	Open	HESG	\$83,593.00	\$64,965.55	\$18,627.45
			3662	ESG22 Data Collection (HMIS)	Open	HESG	\$3,383.00	\$3,383.00	\$0.00
			3663	ESG22 Administration	Open	HESG	\$12,684.00	\$1,500.00	\$11,184.00
		Project Total					\$169,123.00	\$124,444.93	\$44,678.07
	35	HOME: Home Ownership Assistance Program (HOAP)	3666	20224	Completed	HOME	\$6,627.15	\$6,627.15	\$0.00
		, , ,	3667	20225	Completed		\$3,572.53	\$3,572.53	\$0.00
			3668	20226	Completed	HOME	\$7,200.00	\$7,200.00	\$0.00
			3669	54555	Completed	HOME	\$7,200.00	\$7,200.00	\$0.00
			3670	54556	Completed	HOME	\$7,200.00	\$7,200.00	\$0.00
			3671	54557	Completed	HOME	\$7,200.00	\$7,200.00	\$0.00
			3672	20227	Completed	HOME	\$5,450.00	\$5,450.00	\$0.00
			3673	54558	Completed	HOME	\$7,200.00	\$7,200.00	\$0.00
			3674	54559	Completed	HOME	\$7,200.00	\$7,200.00	\$0.00
			3675	54560	Completed	HOME	\$7,200.00	\$7,200.00	\$0.00
			3676	54561	Completed	HOME	\$6,811.31	\$6,811.31	\$0.00
			3677	54562	Completed	HOME	\$7,200.00	\$7,200.00	\$0.00
			3678	54563	Completed	HOME	\$7,200.00	\$7,200.00	\$0.00
			3680	54564	Completed	HOME	\$7,200.00	\$7,200.00	\$0.00
			3690	54565	Completed	HOME	\$7,200.00	\$7,200.00	\$0.00
			3691	54566	Completed	HOME	\$7,200.00	\$7,200.00	\$0.00
			3692	20228	Completed	HOME	\$7,200.00	\$7,200.00	\$0.00
			3693	54567	Completed	HOME	\$7,151.17	\$7,151.17	\$0.00
			3694	54568	Completed	HOME	\$7,200.00	\$7,200.00	\$0.00
			3695	54569	Completed	HOME	\$7,200.00	\$7,200.00	\$0.00
			3696	20229	Completed	HOME	\$7,150.00	\$7,150.00	\$0.00
			3697	202210	Completed	HOME	\$4,392.58	\$4,392.58	\$0.00
			3698	54570	Completed	HOME	\$7,200.00	\$7,200.00	\$0.00
			3699	54571	Completed	HOME	\$7,200.00	\$7,200.00	\$0.00
			3701	2023-01	Completed	HOME	\$6,676.72	\$6,676.72	\$0.00
			3702	2023-02	Completed	HOME	\$7,200.00	\$7,200.00	\$0.00
		Project Total					\$177,431.46	\$177,431.46	\$0.00
	Program Tota	I				CDBG	\$2,191,209.00	\$907,977.98	\$1,283,231.02

U.S. Department of Housing and Urban Development
Office of Community Planning and Development
Integrated Disbursement and Information System
List of Activities By Program Year And Project
ST. LOUIS COUNTY,MN

DATE: TIME: 07-12-23 17:13

PAGE:

Plan Year	IDIS Project	Project	IDIS Activity ID	Activity Name	Activity Status	Program	Funded Amount	Draw Amount	Balance
2022	Program Total					HESG	\$169,123.00	\$124,444.93	\$44,678.07
	Program rotal	•				HOME	\$177,431.46	\$177,431.46	\$0.00
	2022 Total						\$2,537,763.46	\$1,209,854.37	\$1,327,909.09
						CDBG	\$2,191,209.00	\$907,977.98	\$1,283,231.02
Program Grand To	otal					HESG	\$169,123.00	\$124,444.93	\$44,678.07
						HOME	\$177,431.46	\$177,431.46	\$0.00
Grand Total							\$2,537,763.46	\$1,209,854.37	\$1,327,909.09

U.S. DEPARTMENT OF HOUSING AND URBAN DEVELOPMENT OFFICE OF COMMUNITY PLANNING AND DEVELOPMENT

DATE: 7/12/2023 TIME: 5:15:41 PM PAGE: 1/8

PR06 - Summary of Consolidated Plan Projects for Report Year

IDIS

Plan IDIS Year Project Project Title and Description

2022 1	Access North - Aging in Place	Access North employees and local volunteers construct and install ramp modules throughout St. Louis County for persons with a physical disability or mobility impairment. CDBG funding is used to purchase green treated lumber for construction of home access ramps and the purchase of Rolla Ramp material. Rolla Ramp is aluminum modular components used to provide temporary ramps to clients on the agency waiting list.
2	AEOA-Single Family Rehabilitation Loan Program	County-wide program assists home owners with energy improvements and rehabilitation of heating, electrical, plumbing, and structural systems. Funding is provided as a 10-year, deferred loan. Comprehensive rehabilitation results through leveraging funds from state and federal programs AEOA administrates. A component of the program also provides small grants for maintenance repair items.
3	Chisholm HRA - Maple View Rehabilitation	Rehabilitation of 8 units within the Mapleview public housing project. Project activities include asbestos abatement, individual unit reconstruction, airhandling/ventilation improvements, and roofing replacement. The units have been vacant and unable to rent until these improvement are completed.
4	Cook HRA - Homestead Apartments Rehabilitation	Rehabilitation of public housing units. Flooring replacement to the community areas of the Homestead Apartment building that contains 24 units. Project will replace deteriorated carpet and tile in these areas.
5	Eveleth HRA - Hilltop Homes Rehabilitation	Rehabilitation of public housing units. Project consists of exterior door and hardware replacement, window replacement, and lead-based paint abatement. Hilltop provides 34 units of affordable rental housing.
6	North St Louis County Habitat for Humanity - Habitat Building Program	Acquisition of lots for new construction of homes, rehabilitation of recycled homes, and potential acquisition/rehabilitation of an existing home for resale to Habitat partner families. The developed homes are sold to low-income, first-time homebuyer families on a 0 percent, 30 year mortgage.
7	Northeast Entrepreneur Fund - Microenterprise Business Assistance	County-wide program provides technical assistance and educational training to individual entrepreneurs and start-up businesses through group workshops and one-on-one counseling. CDBG assistance leverages loan funding. Entrepreneur Fund operations are based in Eveleth.
8	SOAR Career Solutions	Program assists unemployed and underemployed persons develop a career plan and gain entry into livable wage employment or self-employment through workshops, classes and one-on-one focus. Additional services include short term case management to overcome identified employment barriers prior to enrolling in pre-employment training to increase access to employment for low-moderate income clients. SOAR is a community based development organization, CBDO.

U.S. DEPARTMENT OF HOUSING AND URBAN DEVELOPMENT OFFICE OF COMMUNITY PLANNING AND DEVELOPMENT

DATE: 7/12/2023 TIME: 5:15:41 PM PAGE: 2/8

PR06 - Summary of Consolidated Plan Projects for Report Year

IDIS

Program	Project Estimate	Commited Amount	Amount Drawn Thru Report Year	Amount Available to Draw	Amount Drawn in Report Year
CDBG	\$20,000.00	\$20,000.00	\$7,352.56	\$12,647.44	\$7,352.56
CDBG	\$200,000.00	\$200,000.00	\$0.00	\$200,000.00	\$0.00
CDBG	\$38,000.00	\$38,000.00	\$32,495.70	\$5,504.30	\$32,495.70
CDBG	\$17,000.00	\$17,000.00	\$0.00	\$17,000.00	\$0.00
CDBG	\$50,000.00	\$50,000.00	\$0.00	\$50,000.00	\$0.00
CDBG	\$25,000.00	\$25,000.00	\$2,500.00	\$22,500.00	\$2,500.00
CDBG	\$20,000.00	\$20,000.00	\$20,000.00	\$0.00	\$20,000.00
CDBG	\$20,000.00	\$20,000.00	\$18,977.64	\$1,022.36	\$18,977.64

U.S. DEPARTMENT OF HOUSING AND URBAN DEVELOPMENT OFFICE OF COMMUNITY PLANNING AND DEVELOPMENT

DATE: 7/12/2023 TIME: 5:15:41 PM PAGE: 3/8

PR06 - Summary of Consolidated Plan Projects for Report Year

IDIS

Plan IDIS Year Project Project Title and Description

2022 9	City of Buhl - Buhl/Kinney Senior Center Improvements	Project improvements include covering old, worn floors with new flooring, the replacement of windows with newer, energy efficient windows, and installation of ADA compliant bathroom doors. The Senior Center serves the communities of Buhl and Kinney.
10	City of Gilbert - Community Center Accessibility Improvements - Phase II	Phase II of the project involves reconstruction of the existing bathroom facilities to create accessibility for persons with a physical disability or mobility impairment and other accessibility improvements to the lower level of the facility.
11	City of Aurora - Water Treatment Facility Construction	CDBG funds will be targeted to construction of a new water intake and treatment facility immediately west of the City of Aurora water tower at 1 Industrial Drive, Aurora, MN, providing a capacity of 1 million gallons of water a day. The new facility will replace the current City of Aurora water treatment plant that is unable to provide the water quality and volume proposed.
12	Township of Breitung - Infrastructure	The project is replacement of sanitary sewer lines, manholes to improve inflow and infiltration into the sanitary sewer system along Poplar Street, Church Street, and Spring Road, all within Soudan, MN. The installation will be in the same trench and same elevation as the existing sanitary sewer line is located.
13	City of Ely - Wastewater Treatment Facility Improvements	Proposed wastewater treatment facility improvements include the design and construction of a new filtration system to handle peak flows and to reduce mercury discharge to meet Minnesota Pollution Control discharge permit requirements. The MPCA compliance deadline for permit standards is March 2023.
14	City of Eveleth - Infrastructure	The project includes reconstruction of water main, sanitary sewer, and storm sewer between 700-1000 block on Douglas Avenue and 100-400 Block of Roosevelt Ave within the City of Eveleth. CDBG funding will be concentrated to Douglas Avenue.
15	City of Floodwood - Infrastructure	Rehabilitation to the lift station that handles all of the city sanitary waste. The structure and two pumps are beyond repair and require replacement. Improvements will also reduce inflow and infiltration to the city treatment facility.
16	City of Hibbing - Infrastructure	Phase 10 rehabilitation of sanitary sewer pipe by placing a structural liner in approximately 12,000 feet of piping in LMI areas in the city. The project will reduce sanitary sewer failures, backups, and inflow and infiltration entering the wastewater treatment facility. Locations: Homeacres and Rosemount Addition neighborhoods, which is from 1st Avenue to 5th Avenue East and 37th Street to Highway 169.
17	Hibbing Public Utilities Commission - Infrastructure	Project consists of reconstruction of approximately 1,900 feet of aged and deteriorating watermain and service lines within Park Addition - 3rd Ave East & 18th Street, Hibbing to improve water pressure, eliminate watermain break emergencies, and costly repairs.

U.S. DEPARTMENT OF HOUSING AND URBAN DEVELOPMENT OFFICE OF COMMUNITY PLANNING AND DEVELOPMENT

DATE: 7/12/2023 TIME: 5:15:41 PM PAGE: 4/8

PR06 - Summary of Consolidated Plan Projects for Report Year

IDIS

פוטו					
Program	Project Estimate	Commited Amount	Amount Drawn Thru Report Year	Amount Available to Draw	Amount Drawn in Report Year
CDBG	\$48,000.00	\$48,000.00	\$48,000.00	\$0.00	\$48,000.00
CDBG	\$50,000.00	\$50,000.00	\$0.00	\$50,000.00	\$0.00
CDBG	\$150,000.00\$	3150,000.00	\$0.00	\$150,000.00	\$0.00
CDBG	\$90,000.00	\$90,000.00	\$10,800.00	\$79,200.00	\$10,800.00
CDBG	\$140,000.00\$	3140,000.00	\$140,000.00	\$0.00	\$140,000.00
CDBG	\$100,000.00\$	\$100,000.00	\$100,000.00	\$0.00	\$100,000.00
CDBG	\$140,000.00\$	5140,000.00	\$0.00	\$140,000.00	\$0.00
CDBG	\$150,000.00\$	3150,000.00	\$150,000.00	\$0.00	\$150,000.00
CDBG	\$77,000.00	\$77,000.00	\$77,000.00	\$0.00	\$77,000.00

U.S. DEPARTMENT OF HOUSING AND URBAN DEVELOPMENT OFFICE OF COMMUNITY PLANNING AND

DATE: 7/12/2023

TIME: 5:15:41 PM

PAGE: 5/8

DEVELOPMENT

PR06 - Summary of Consolidated Plan Projects for Report Year

IDIS

Plan IDIS Year Project Project Title and Description

2022 18	City of Orr - Infrastructure	Project is the rehabilitation of the lift station and forcemain on King Road in Orr to improve service, reduce inflow and infiltration, and create a more stable flow to the wastewater treatment plant.
19	City of Virginia - Infrastructure	The project proposes rehabilitation of the City of Virginia lift stations that are out of date and in need of upgrading. The four (4) Lift Station Sites eligible for CDBG funding are: Hoover Road, Northwoods, Silver Lake, and Finn Town.
20	City of Winton - Infrastructure	The Winton water supply system experienced freezing and loss of water to the entire city because of deficiencies in the vault structure beneath the elevated storage tank. The vault structure contains recirculating pumps and heating equipment to prevent freezing. Improvement will be made to the vault structure, pumps, and heating equipment to prevent future failure.
21	Advocates for Family Peace - Children's Program	Provides direct and extended services to children witnessing domestic violence and their parents. The program consists of services designed to increase victim safety, access to stable housing and help a child or adolescent with trauma he or she experienced.
22	Arrowhead Economic Opportunity Agency - Homeless Shelter Operations	The only emergency shelter service for homeless population in rural St. Louis County. Funds will support shelter aide, crisis intervention/case management, and operations. Essential component of the Continuum of Care.
23	Arrowhead Economic Opportunity Agency - Homeless Youth Services	Case management services to youth participating in the Virginia Youth Foyer housing project. Supportive services provided include comprehensive employment services, continuing education, access to mental and physical health care, social and recreational activities and independent living skills.
24	Legal Aid Service of NE Minnesota - Housing Counseling, Information & Litigation Project	Funds will support staff in providing homelessness prevention and essential legal services to those at risk of homelessness and very low income clients. Essential component of the Continuum of Care.
25	Project Care Free Clinic - Clinic Operations	Funding assistance for the administrator and site coordinator salaries. The program provides healthcare access and outreach to people who are uninsured or under insured while networking with other community-based organizations to facilitate continued treatment, screenings, and education. Offices are located in Hibbing and Virginia.
26	Quad City Food Shelf - AEOA - Food Shelf Operations	Assistance with salary for a part-time coordinator/manager for the food shelf program. QCFS is the largest food shelf in the area and is operated primarily with volunteers. It serves the communities of Virginia, Eveleth, Gilbert, and Mountain Iron. Essential component of the Continuum of Care.
27	Range Transitional Housing - Transitional & Permanent Housing Program	RTH provides the only full term transitional housing program for homeless families in rural St. Louis County. Funds will support case management and operations. Essential component of the Continuum of Care.

U.S. DEPARTMENT OF HOUSING AND URBAN DEVELOPMENT OFFICE OF COMMUNITY PLANNING AND DEVELOPMENT

DATE: 7/12/2023 TIME: 5:15:41 PM PAGE: 6/8

PR06 - Summary of Consolidated Plan Projects for Report Year

IDIS

1515					
Program	Project Estimate	Commited Amount	Amount Drawn Thru Report Year	Amount Available to Draw	Amount Drawn in Report Year
CDBG	\$90,000.00	\$90,000.00	\$0.00	\$90,000.00	\$0.00
CDBG	\$65,000.00	\$65,000.00	\$0.00	\$65,000.00	\$0.00
CDBG	\$50,000.00	\$50,000.00	\$0.00	\$50,000.00	\$0.00
CDBG	\$18,000.00	\$18,000.00	\$6,715.66	\$11,284.34	\$6,715.66
CDBG	\$43,000.00	\$43,000.00	\$10,970.33	\$32,029.67	\$10,970.33
CDBG	\$23,000.00	\$23,000.00	\$15,359.46	\$7,640.54	\$15,359.46
CDBG	\$33,000.00	\$33,000.00	\$30,801.43	\$2,198.57	\$30,801.43
CDBG	\$15,000.00	\$15,000.00	\$15,000.00	\$0.00	\$15,000.00
CDBG	\$13,000.00	\$13,000.00	\$12,580.00	\$420.00	\$12,580.00
CDBG	\$40,000.00	\$40,000.00	\$33,646.71	\$6,353.29	\$33,646.71

U.S. DEPARTMENT OF HOUSING AND URBAN DEVELOPMENT OFFICE OF COMPUNITY PLANNING AND

COMMUNITY PLANNING AND PAGE: 7/8
DEVELOPMENT

DATE: 7/12/2023

TIME: 5:15:41 PM

PR06 - Summary of Consolidated Plan Projects for Report Year

IDIS

Plan IDIS Year Project Project Title and Description

2022 28	The Salvation Army - Hibbing - Melting Pot Meals Program	Provides one meal per day to homeless and low income individuals and families in the Hibbing area. Funds support a full-time coordinator to train volunteers and oversee daily operation. Essential component of the Continuum of Care.
29	The Salvation Army - Virginia - Virginia Supper Club	Serves one meal per day to homeless and low income individuals and families in the Virginia area. Funds support a coordinator to train volunteers and oversee daily operations. Essential component of the Continuum of Care.
30	Sexual Assault Program of Northern St Louis County - Youth Outreach Services	The program is dedicated to the elimination of child abuse and sexual assault, while providing comprehensive support to victims and their families, through prevention, education and early intervention.
31	United Way of Northeastern MN - Buddy Backpacks Program	The Buddy Backpacks program provides a meal kit each Friday filled with nutritious, nonperishable, child-friendly food items to food-insecure children who would otherwise suffer from hunger over the weekends. In addition to COVID-19 impacts, the program has experienced increased demand for services, reduced donations, and rising costs for food.
32	St Louis County - General Administration	Provide for general administration of the CDBG program.
33	ESG2022 ST. LOUIS COUNTY	Allocations will be made to nonprofit agencies that provide emergency shelter, homeless prevention, rapid-rehousing, street outreach, and homeless management information systems programs consistent with the County Continuum of Care Plan to End Homelessness. The entitlement listed below includes the funded activities and the eligible 7.5% in administrative funding for St. Louis County.
34	HOME: CHDO Set Aside	Approved CHDOs will develop or rehabilitate single family or rental housing. Eligible projects will include those connected to the Continuum of Care Plans for St. Louis County and Northeastern Minnesota.
35	HOME: Home Ownership Assistance Program (HOAP)	Provision of deferred loans for down payment, closing costs, and rehabilitation to qualified low-and moderate-income first-time home buyers and provision of rehabilitation assistance to eligible owner-occupant households. Program details are contained in the Action Plan narrative.
36	HOME: Program Administration	Administrative funding allocated to St. Louis County as lead entity for the HOME Consortium.
37	HOME: Housing Development Fund	Funding held in reserve for future HOME-eligible activities.
38	SLC Neighborhood Revitalization Program (NRP)	The NRP is used as a contingency project should greater CDBG funding be received than the budget estimate used for the Advisory Committee process. NRP funding may be used to assist with demolition of tax forfeit property or recycled to the CDBG process in the next application cycle.

U.S. DEPARTMENT OF HOUSING AND URBAN DEVELOPMENT OFFICE OF COMMUNITY PLANNING AND

OF COMMUNITY PLANNING AND DEVELOPMENT

DATE: 7/12/2023

TIME: 5:15:41 PM

PAGE: 8/8

PR06 - Summary of Consolidated Plan Projects for Report Year

IDIS

Program	Project Estimate	Commited Amount	Amount Drawn Thru Report Year	Amount Available to Draw	Amount Drawn in Report Year
CDBG	\$17,000.00	\$17,000.00	\$17,000.00	\$0.00	\$17,000.00
CDBG	\$17,000.00	\$17,000.00	\$6,976.89	\$10,023.11	\$6,976.89
CDBG	\$23,000.00	\$23,000.00	\$17,942.91	\$5,057.09	\$17,942.91
CDBG	\$18,000.00	\$18,000.00	\$18,000.00	\$0.00	\$18,000.00
CDBG	\$391,209.00	\$391,209.00	\$77,064.70	\$314,144.30	\$77,064.70
HESG	\$169,123.00	\$169,123.00	\$93,832.00	\$75,291.00	\$93,832.00
HOME	\$225,000.00	\$0.00	\$0.00	\$0.00	\$0.00
HOME	\$305,000.00	\$177,431.46	\$170,754.74	\$6,676.72	\$170,754.74
HOME	\$61,938.00	\$0.00	\$0.00	\$0.00	\$0.00
HOME	\$196,657.00	\$0.00	\$0.00	\$0.00	\$0.00
CDBG	\$26,480.00	\$0.00	\$0.00	\$0.00	\$0.00

D	IS	-	Ρ	R1	O

PGM YEAR		IDIS ACT ID ACTIVITY NAME	STATUS	MTX NTL CD OBJ	ACTIVITY FUNDED AMOUNT (CDBG Funds + LEVERAGING Funds)	CDBG FUNDED AMOUNT	% CDBG FUNDED	CDBG DRAWN AMOUNT	% CDBG DRAWN	OCCUPIED TOTAL	UNITS L/M	% L/M	CUMUL OCCUPIED OWNER	
2023	6553	3703 Access North - Aging in Place	OPEN	14A LMH	\$15,000.00	\$0.00	0.0	\$0.00	0.0	0	0	0.0	0	0
2023	6554	3704 Accessible Space - Winston Court Rehab	OPEN	14B LMH	\$20,000.00	\$0.00	0.0	\$0.00	0.0	0	0	0.0	0	0
2023	6556	3705 AEOA - Single Family Rehabilitation Loan Program	OPEN	14A LMH	\$1,238,500.00	\$0.00	0.0	\$0.00	0.0	0	0	0.0	0	0
2023	6562	3708 One Roof - Acquisition Rehab Resale	OPEN	14G LMH	\$490,000.00	\$0.00	0.0	\$0.00	0.0	0	0	0.0	0	0
		2023 TOTALS: BU	IDGETED/UNI	DFRWAY	\$1,763,500.00	\$0.00	0.0	\$0.00	0.0	0	0	0.0	0	0
				1PLETED	\$0.00	\$0.00	0.0		0.0	0	0	0.0	0	0
					\$1,763,500.00	\$0.00	0.0	\$0.00	0.0	0	0	0.0	0	0
PGM YEAR	PROJ ID	IDIS ACT ID ACTIVITY NAME	STATUS	MTX NTL CD OBJ	ACTIVITY FUNDED AMOUNT (CDBG Funds + LEVERAGING Funds)	CDBG FUNDED AMOUNT	% CDBG FUNDED	CDBG DRAWN AMOUNT	% CDBG DRAWN	OCCUPIED TOTAL	UNITS L/M	% L/M	CUMUL OCCUPIED OWNER	
2022	3966	3609 Access North - Aging in Place	OPEN	14A LMH	\$30,000.00	\$20,000.00	66.7	\$7,352 . 56	24.5	4	4	100.0	4	0
2022	3967	3610 AEOA - SINGLE FAMILY REHAB LOAN PROGRAM	OPEN	14A LMH	\$1,217,500.00	\$200,000.00	16.4	\$0.00	0.0	0	0	0.0	0	0
2022	3968	3611 Chisholm HRA - Sunny Slope and Maple View Rehabilitation	OPEN	14C LMH	\$398,500.00	\$38,000.00	9.5	\$32,495.70	8.2	0	0	0.0	0	0
2022	3969	3612 Cook HRA - Homestead Apartments Rehabiliation	OPEN	14C LMH	\$19,500.00	\$17,000.00	87.2	\$0.00	0.0	0	0	0.0	0	0
2022	3970	3613 Eveleth HRA - Hilltop Homes Rehab	OPEN	14C LMH	\$471,400.00	\$50,000.00	10.6	\$0.00	0.0	0	0	0.0	0	0
		2022 TOTALS: BU	IDGETED/UNI	DERWAY	\$2,136,900.00	\$325,000.00	15.2	\$39,848.26	1.8	4	4	100.0	4	0
				1PLETED	\$0.00	\$0.00	0.0	, ,	0.0	0	0	0.0	0	0
					\$2,136,900.00	\$325,000.00	15.2	\$39,848.26	1.8	4	4	100.0	4	0

ľ	D	IS	_	PR ₁	L

PGM YEAR		IDIS ACT ID ACTIVITY NAME	STATUS	MTX NTL CD OBJ	ACTIVITY FUNDED AMOUNT (CDBG Funds + LEVERAGING Funds)	CDBG FUNDED AMOUNT	% CDBG FUNDED	CDBG DRAWN AMOUNT	% CDBG DRAWN	OCCUPIED TOTAL	UNITS L/M	% L/M	CUMUL OCCUPIED OWNER	UNITS RENTER
2021	9207	3551 ACCESS NORTH CENTER FOR INDEPENDENT LIVING OF NE MN - AGING IN PLACE	COM	14A LMH	\$30,000.00	\$20,000.00	66.7	\$20,000.00	66.7	13	13	100.0	13	0
2021	9208	3552 AEOA - SINGLE FAMILY REHAB LOAN PROGRAM	OPEN	14A LMH	\$938,500.00	\$205,000.00	21.8	\$146,400.26	15.6	23	23	100.0	23	0
2021	9211	3554 ONE ROOF COMMUNITY HOUSING - ACQUISITION - REHAB - RESALE PROJECT	COM	14G LMH	\$230,000.00	\$25,000.00	10.9	\$25,000.00	10.9	1	1	100.0	1	0
		2021 TOTALS: BUD	GETED/UNI	DFRWAY	\$938,500.00	\$205,000.00	21.8	\$146,400.26	15.5	23	23	100.0	23	0
				1PLETED	\$260,000.00	\$45,000.00	17.3	\$45,000.00	17.3	14	14	100.0	14	0
					\$1,198,500.00	\$250,000.00	20.8	\$191,400.26	15.9	37	37	100.0	37	
					ACTIVITY FUNDED	CDBG							CUMUL	
PGM	PROJ	IDIS		MTX NTL	AMOUNT (CDBG Funds	FUNDED	% CDBG	CDBG	% CDBG	OCCUPIED	UNITS		OCCUPIE	
YEAR	ID	ACT ID ACTIVITY NAME	STATUS	CD OBJ	+ LEVERAGING Funds)	AMOUNT	FUNDED	DRAWN AMOUNT	DRAWN	TOTAL	L/M	% L/M	OWNER	RENTER
2020	1981	3681 CV3 - ACCESS NORTH CENTER RAMP PROJECT	COM	14A LMH	\$260,000 . 00	\$25,000.00	9.6	\$25,000.00	9.6	41	41	100.0	41	0
2020	2862	3530 CV2 - ACCESS NORTH CENTER RAMP PROJECT	COM	14A LMH	\$239,386 . 00	\$35,000.00	14.6	\$35,000.00	14.6	11	11	100.0	11	0
2020	3935	3469 CV - AEOA: CV-Maintenance Rehabilitation (2020)	COM	14A LMH	\$40,000.00	\$40,000.00	100.0	\$40,000.00	100.0	17	17	100.0	17	0
2020	3936	3470 CV - Chisholm HRA COVID-19 Improvements (2020)	COM	14C LMH	\$65,000.00	\$45,000.00	69.2	\$45,000.00	69.2	104	104	100.0	0	104
2020	3937	3471 CV - Cook HRA COVIDo-19 Project (2020)	COM	14C LMH	\$36,000.00	\$24,000.00	66.7	\$24,000.00	66.7	48	48	100.0	0	48
2020	6237	3408 Access North Center for Independent Living of Northeastern Minnesota: Aging in Place	COM	14A LMH	\$30,000.00	\$20,000.00	66.7	\$20,000.00	66.7	8	8	100.0	8	0
2020	6238	3409 Accessible Space - Winston Court Rehabilitation	COM	14B LMH	\$89,000.00	\$25,000.00	28.1	\$25,000.00	28.1	5	5	100.0	0	5
2020	6285	3410 AEOA Single Family Rehabilitation Loan Program	COM	14A LMH	\$765,000.00	\$225,000.00	29.4	\$225,000.00	29.4	41	41	100.0	41	0
2020	6288	3412 One Roof Community Housing - Acquisition- Rehabilitation-Resale Project	COM	14G LMH	\$415,000.00	\$25,000.00	6.0	\$25,000.00	6.0	1	1	100.0	1	0
2020	6289	3413 Vermilion Housing Corporation - Rental Rehabilitation	COM	14B LMH	\$36,300.00	\$18,000.00	49.6	\$18,000.00	49.6	19	19	100.0	0	19

DIS	-	Ρ	R1	C

		2020 TOTALS: BUD	,	DERWAY 1PLETED	\$0.00 \$1,975,686.00	\$0.00 \$482,000.00	0.0 24.3	\$0.00 \$482,000.00	0.0 24.3	0 295	0 295	0.0 100.0	0 119	0 176
			201		\$1,975,686.00	\$482,000.00	24.3	\$482,000.00	24.3	295	295	100.0	119	176
PGM YFAR	PROJ	IDIS ACT ID ACTIVITY NAME	STATUS	MTX NTL	ACTIVITY FUNDED AMOUNT (CDBG Funds + LEVERAGING Funds)	CDBG FUNDED AMOUNT	% CDBG FUNDED	CDBG DRAWN AMOUNT	% CDBG DRAWN	OCCUPIED TOTAL	UNITS L/M		CUMULA OCCUPIED OWNER	
		ACT TO ACTIVITY WHILE			· · · · · · · · · · · · · · · · · · ·	ANOUNT	TONDED	DIGATIVITY AFTOCIAL		TOTAL		70 2/11		
2019	1990	3308 Access North Center for Independent Living of Northeastern Minnesota	COM	14A LMH	\$20,000.00	\$20,000.00	100.0	\$20,000.00	100.0	14	14	100.0	14	0
2019	1991	3309 AEOA Single Family Rehabilitation Loan Program	COM	14A LMH	\$689,300.00	\$200,000.00	29.0	\$200,000.00	29.0	32	32	100.0	32	0
2019	1993	3311 One Roof Community Housing - Acquisition-Rehab- Resale Project	COM	14G LMH	\$324,500.00	\$25,000.00	7.7	\$25,000.00	7.7	1	1	100.0	1	0
2019	1994	3312 Vermilion Housing Corporation - Rental Rehabilitation	COM	14B LMH	\$75,000.00	\$25,000.00	33.3	\$25,000.00	33.3	12	12	100.0	0	12
		2019 TOTALS: BUD	GETED/UNI	DERWAY	\$0.00	\$0.00	0.0	\$0.00	0.0	0	0	0.0	0	0
		2019 TOTALS: BUD	•	DERWAY 1PLETED	\$0.00 \$1,108,800.00	\$0.00 \$270,000.00	0.0 24.3	\$0.00 \$270,000.00	0.0 24.3	0 59	0 59	0.0 100.0	0 47	0 12
			COM	1PLETED	\$1,108,800.00 \$1,108,800.00	\$270,000.00 \$270,000.00	24.3 24.3	\$270,000.00 \$270,000.00	24.3 24.3	59 59	59	100.0	47 47	12
PGM YEAR	PROJ ID	IDIS ACT ID ACTIVITY NAME	COM	1PLETED	\$1,108,800.00 \$1,108,800.00	\$270,000.00 \$270,000.00	24.3 24.3	\$270,000.00	24.3 24.3	59 59	59	100.0	47 47	12 ATIVE
PGM	PROJ ID 5655	IDIS ACT ID ACTIVITY NAME		MTX NTL	\$1,108,800.00 \$1,108,800.00 ACTIVITY FUNDED AMOUNT (CDBG Funds + LEVERAGING Funds)	\$270,000.00 \$270,000.00 CDBG FUNDED AMOUNT	24.3 24.3 % CDBG	\$270,000.00 \$270,000.00 CDBG DRAWN AMOUNT	24.3 24.3 % CDBG	59 59 OCCUPIED	59 UNITS	100.0	47 47 CUMULA OCCUPIED	12 TIVE UNITS
PGM YEAR 2018	PROJ ID 5655	IDIS ACT ID ACTIVITY NAME 3222 Access North: Home Access Program	STATUS	MTX NTL CD OBJ	\$1,108,800.00 \$1,108,800.00 ACTIVITY FUNDED AMOUNT (CDBG Funds + LEVERAGING Funds) \$33,000.00	\$270,000.00 \$270,000.00 CDBG FUNDED AMOUNT \$25,000.00	24.3 24.3 % CDBG FUNDED 75.8	\$270,000.00 \$270,000.00 CDBG DRAWN AMOUNT \$25,000.00	24.3 24.3 % CDBG DRAWN 75.8	59 59 OCCUPIED TOTAL	59 UNITS L/M	100.0 100.0 % L/M	47 CUMULA OCCUPIED OWNER 20	12 TIVE UNITS
PGM YEAR	PROJ ID	IDIS ACT ID ACTIVITY NAME 3222 Access North: Home Access Program 3223 AEOA: Single Family Rehab Loan Program	STATUS	MTX NTL CD OBJ	\$1,108,800.00 \$1,108,800.00 ACTIVITY FUNDED AMOUNT (CDBG Funds + LEVERAGING Funds)	\$270,000.00 \$270,000.00 CDBG FUNDED AMOUNT \$25,000.00 \$200,000.00	24.3 24.3 % CDBG FUNDED	\$270,000.00 \$270,000.00 CDBG DRAWN AMOUNT	24.3 24.3 % CDBG DRAWN	59 59 OCCUPIED TOTAL	59 UNITS L/M	100.0 100.0 % L/M	47 47 CUMULA OCCUPIED OWNER	12 TIVE UNITS
PGM YEAR 2018 2018	PROJ ID 5655 5656	IDIS ACT ID ACTIVITY NAME 3222 Access North: Home Access Program	STATUS COM COM	MTX NTL CD OBJ 14A LMH 14A LMH	\$1,108,800.00 \$1,108,800.00 ACTIVITY FUNDED AMOUNT (CDBG Funds + LEVERAGING Funds) \$33,000.00 \$719,486.00	\$270,000.00 \$270,000.00 CDBG FUNDED AMOUNT \$25,000.00	24.3 24.3 % CDBG FUNDED 75.8 27.8	\$270,000.00 \$270,000.00 CDBG DRAWN AMOUNT \$25,000.00 \$200,000.00	24.3 24.3 % CDBG DRAWN 75.8 27.8	59 59 OCCUPIED TOTAL	59 UNITS L/M	100.0 100.0 % L/M 100.0 100.0	47 CUMULA OCCUPIED OWNER 20 15	12 TIVE UNITS

DIS -	PR1	C
-------	-----	---

DATE: 07-12-23 TIME: 17:16 PAGE: 4 ST. LOUIS COUNTY, MN \$0.00 \$0.00 0.0 \$0.00 0.0

\$400,000.00

100.0

100.0

29 29 100.0

11

2018	TOTALS: BUDGETED/UNI	DERWAY 1PLETED	\$0.00 \$1,687,486.00	\$0.00 \$300,000.00	0.0 17.7	\$0 . 00 \$300,000.00	0.0 17.7	0 117	0 117	0.0 100.0	0 37	0 80
			\$1,687,486.00	\$300,000.00	17.7	\$300,000.00	17.7	117	117	100.0	37	80
PGM PROJ IDIS YEAR ID ACT ID ACTIVITY NAME	STATUS	MTX NTL CD OBJ	ACTIVITY FUNDED AMOUNT (CDBG Funds + LEVERAGING Funds)	CDBG FUNDED AMOUNT	% CDBG FUNDED	CDBG DRAWN AMOUNT	% CDBG DRAWN	OCCUPIED TOTAL	UNITS L/M	% L/M	CUMUL OCCUPIED OWNER	
2017 1499 3139 AEOA: Single Family Rehab Program 2017 1600 3140 Cook HRA Rental Rehab 2017 1601 3141 Manor Rental Rehab 2017 1603 3143 Acquisition-Rehab-Resale Project	COM COM COM COM	14A LMH 14C LMH 14B LMH 14G LMH	\$848,118.00 \$37,270.00 \$23,750.00 \$25,000.00	\$300,000.00 \$25,000.00 \$15,000.00 \$25,000.00	35.4 67.1 63.2 100.0	\$300,000.00 \$25,000.00 \$15,000.00 \$25,000.00	35.4 67.1 63.2 100.0	14 60 12	14 60 9	100.0 100.0 75.0 100.0	14 0 0	0 60 12 0
2017 1605 3143 Acquisition Renab-Resale Project 2017 1605 3144 Vermilion Housing Rental Rehab	COM	14B LMH	\$541,057.00	\$50,000.00	9.2	\$50,000.00	9.2	40	40	100.0	0	40
2017	TOTALS: BUDGETED/UNI CON	DERWAY 1PLETED	\$0.00 \$1,475,195.00 \$1.475.195.00	\$0.00 \$415,000.00 \$415,000.00	0.0 28.1 28.1	\$0.00 \$415,000.00 \$415,000.00	0.0 28.1 28.1	0 127 127	0 124 124	0.0 97.6 97.6	0 15 15	0 112 112
PGM PROJ IDIS YEAR ID ACT ID ACTIVITY NAME	STATUS	MTX NTL CD OBJ	ACTIVITY FUNDED AMOUNT (CDBG Funds + LEVERAGING Funds)	CDBG FUNDED AMOUNT	% CDBG FUNDED	CDBG DRAWN AMOUNT		OCCUPIED TOTAL				ATIVE
2016 5505 3000 Winston Courts Hibbing - Rental Rehab 2016 5506 3001 AEOA - Single Family Rehab 2016 5507 3002 One Roof Community Hsg Acquisition-	COM	14B LMH 14A LMH 14G LMH DERWAY	\$70,000.00 \$300,000.00 \$30,000.00	\$70,000.00 \$300,000.00 \$30,000.00	100.0 100.0 100.0	\$70,000.00 \$300,000.00 \$30,000.00	100.0 100.0 100.0	18 10 1	18 10 1	100.0 100.0 100.0	0 10 1	18 0 0
	•	1PLETED	\$400,000.00	\$400,000.00	100.0	\$400,000.00	100.0	29	29	100.0	11	18

\$400,000.00

\$400,000.00

PGM YEAR	PROJ ID	IDIS ACT ID ACTIVITY NAME	STATUS	MTX NTL CD OBJ	ACTIVITY FUNDED AMOUNT (CDBG Funds + LEVERAGING Funds)	CDBG FUNDED AMOUNT	% CDBG FUNDED	CDBG DRAWN AMOUNT	% CDBG DRAWN	OCCUPIED TOTAL	UNITS L/M	% L/M	CUMUL OCCUPIED OWNER	
2015	1724	2860 AEOA SFR Loan Program	COM	14A LMH	\$310,000.00	\$310,000.00	100.0	\$310,000.00	100.0	21	21	100.0	21	0
2015	1727	2861 LEE Center Rehab	COM	14B LMH	\$35,000.00	\$35,000.00	100.0	\$35,000.00	100.0	95	95	100.0	0	95
2015	1736	2863 One Roof Cmty Housing-Acqusitions-Rehab-Resale	COM	14G LMH	\$25,000.00	\$25,000.00	100.0	\$25,000.00	100.0	1	1	100.0	1	0
		2015 TOTALS: BUI	,		\$0.00	\$0.00	0.0	· ·	0.0	0	0	0.0	0	0
			CON	MPLETED	\$370,000.00	\$370,000.00	100.0	\$370,000.00	100.0	117	117	100.0	22	95
					\$370,000.00	\$370,000.00	100.0	\$370,000.00	100.0	117	117	100.0	22	95
PGM	PROJ	IDIS		MTX NTL	ACTIVITY FUNDED AMOUNT (CDBG Funds	CDBG FUNDED	% CDBG	CDBG	% CDBG	OCCUPIED	UNITS		CUMUL OCCUPIED	UNITS
YEAR		ACT ID ACTIVITY NAME	STATUS		+ LEVERAGING Funds)	AMOUNT	FUNDED	DRAWN AMOUNT	DRAWN	TOTAL	L/M	% L/M	OWNER	RENTER
2014	1093	2771 AEOA SFR Loan Program	COM	14A LMH	\$300,000.00	\$300,000.00	100.0		100.0	13	13	100.0	13	0
2014	1095	2772 Avinity LEE Center Tuckpointing	COM	14B LMH	\$25,000.00	\$25,000.00	100.0	\$25,000.00	100.0	95	95	100.0	0	95
2014	1098	2773 Meadowlands Manor Rehab Project	COM	14B LMH	\$20,000.00	\$20,000.00	100.0	\$20,000.00	100.0	12	12	100.0	0	12
2014	1111	2775 One Roof Acquisition-Rehab-Resale Project	COM	14G LMH	\$25,000.00	\$25,000.00	100.0	\$25,000.00	100.0	2	2	100.0	2	0
		2014 TOTALS: BU	DGETED/UN	DERWAY	\$0.00	\$0.00	0.0	\$0.00	0.0	0	0	0.0	0	0
			CON	MPLETED	\$370,000.00	\$370,000.00	100.0		100.0	122	122	100.0	15	107
					\$370,000.00	\$370,000.00	100.0		100.0	122	122	100.0	15	107
					ACTIVITY FUNDED	CDBG							CUMUL	
PGM	PROJ	IDIS		MTX NTL	AMOUNT (CDBG Funds	FUNDED	% CDBG	CDBG	% CDBG	OCCUPIED	UNITS		OCCUPIED	
YEAR	ID	ACT ID ACTIVITY NAME	STATUS	CD OBJ	+ LEVERAGING Funds)	AMOUNT	FUNDED	DRAWN AMOUNT	DRAWN	TOTAL	L/M	% L/M	OWNER	RENTER
2013	8664	2674 AEOA SFR Loan Program	COM	14A LMH	\$300,000.00	\$300,000.00	100.0	\$300,000.00	100.0	17	17	100.0	17	0
2013	8665	2675 Avinity-LEE Center Tuckpointing	COM	14B LMH	\$35,000.00	\$35,000.00	100.0	\$35,000.00	100.0	94	94	100.0	0	94

IDIS - PR10		Office o	rtment of Housing and Urb of Community Planning and ed Disbursement and Infor CDBG Housing Activiti ST. LOUIS COUNTY, N	Development mation System es	nt				-	DATE: FIME: PAGE:	07-12-23 17:16 6	
2013 8666 2677 Mountain Manor Improvements	СОМ	14B LMH	\$45,000.00	\$45,000.00	100.0	\$45,000.00	100.0	39	39	100.0	0	39
2013	TOTALS: BUDGETED/UND	DERWAY IPLETED	\$0.00 \$380,000.00	\$0.00 \$380,000.00	0.0 100.0	\$380,000.00	0.0 100.0	0 150	0 150	0.0 100.0	0 17	0 133
			\$380,000.00	\$380,000.00	100.0		100.0	150	150	100.0	17	133
PGM PROJ IDIS YEAR ID ACT ID ACTIVITY NAME	STATUS	MTX NTL CD OBJ	ACTIVITY FUNDED AMOUNT (CDBG Funds + LEVERAGING Funds)	CDBG FUNDED AMOUNT	% CDBG FUNDED	CDBG DRAWN AMOUNT	% CDBG DRAWN	OCCUPIED TOTAL	UNITS L/M	% L/M	CUMULA OCCUPIED OWNER	
2012 8652 2593 AEOA Single Family Rehab Program	СОМ	14A LMH	\$300,000.00	\$300,000.00	100.0	\$300,000.00	100.0	33	33	100.0	33	0
2012 8656 2594 Meadowlands Manor Rehab Project	COM	14B LMH	\$32,500.00	\$25,000.00	76.9	\$25,000.00	76.9	12	12	100.0	0	12
2012 8659 2595 NCLT-Acquisition-Rehab-Resale Project	COM	14G LMH	\$45,000.00	\$45,000.00	100.0	\$45,000.00	100.0	1	1	100.0	1	0
2012 8661 2597 Habitat Building Program	COM	14A LMH	\$30,000.00	\$30,000.00	100.0	\$30,000.00	100.0	1	1	100.0	1	0
2012	TOTALS: BUDGETED/UNI		\$0.00	\$0.00	0.0		0.0	0		0.0	0	0
	COM	IPLETED	\$407,500.00	\$400,000.00	98.1	1	98.1	47	47	100.0	35	12
			\$407,500.00	\$400,000.00	98.1	\$400,000.00	98.1	47	47	100.0	35	12
PGM PROJ IDIS YEAR ID ACT ID ACTIVITY NAME	STATUS	MTX NTL CD OBJ	ACTIVITY FUNDED AMOUNT (CDBG Funds + LEVERAGING Funds)	CDBG FUNDED AMOUNT	% CDBG FUNDED	CDBG DRAWN AMOUNT	% CDBG DRAWN	OCCUPIED TOTAL	UNITS L/M	% L/M	CUMULA OCCUPIED OWNER	ATIVE
2011 6233 2480 AEOA Single Family Rehab Program	СОМ	14A LMH	\$400,000.00	\$400,000.00	100.0	\$400,000.00	100.0	12	12	100.0	12	0
2011 6239 2481 Aurora HRA Rental Rehab	COM	14B LMH	\$97,765.00	\$97,765.00	100.0	\$97,765.00	100.0	75	75	100.0	0	75
2011 6244 2483 NCLT Acq & Rehab Project	COM	14G LMH	\$110,000.00	\$110,000.00	100.0	\$110,000.00	100.0	2	2	100.0	2	0
2011	TOTALS: BUDGETED/UND	DERWAY	\$0.00	\$0.00	0.0	\$0.00	0.0	0	0	0.0	0	0
	•	IPLETED	\$607,765.00	\$607,765.00	100.0	\$607,765.00	100.0	89	89	100.0	14	75
			\$607,765.00	\$607,765.00	100.0	\$607,765.00	100.0	89	89	100.0	14	75

PGM PROJ YEAR ID	IDIS ACT ID ACTIVITY NAME	STATUS	MTX NTL CD OBJ	ACTIVITY FUNDED AMOUNT (CDBG Funds + LEVERAGING Funds)	CDBG FUNDED AMOUNT	% CDBG FUNDED	CDBG DRAWN AMOUNT	% CDBG DRAWN	OCCUPIED TOTAL	UNITS L/M	% L/M	CUMULA OCCUPIED OWNER	
2010 2404	2470 NCLT Acquistion Rehab Resale	COM	14G LMH	\$110,000.00	\$110,000.00	100.0	\$110,000.00	100.0	2	2	100.0	2	0
2010 4135	2388 ACCESSIBLE SPACE WINSTON COURT APTS	COM	14B LMH	\$36,000.00	\$36,000.00	100.0	\$36,000.00	100.0	16	16	100.0	0	16
2010 9018	2347 AEOA Single Family Rehab Program	COM	14A LMH	\$400,000.00	\$400,000.00	100.0	\$400,000.00	100.0	21	21	100.0	21	0
	2010 TOTALS: BUD	GETED/UN	DERWAY	\$0.00	\$0.00	0.0	\$0.00	0.0	0	0	0.0	0	0
		CON	MPLETED	\$546,000.00	\$546,000.00	100.0	\$546,000.00	100.0	39	39	100.0	23	16
				\$546,000.00	\$546,000.00	100.0	\$546,000.00	100.0	39	39	100.0	23	16
PGM PROJ YEAR ID		STATUS	MTX NTL CD OBJ	ACTIVITY FUNDED AMOUNT (CDBG Funds + LEVERAGING Funds)	CDBG FUNDED AMOUNT	% CDBG FUNDED	CDBG DRAWN AMOUNT	% CDBG DRAWN	OCCUPIED TOTAL	UNITS L/M	% L/M	CUMULA OCCUPIED OWNER	ATIVE
				,						<u>-</u>	<i>:</i>		
2009 0001	2207 AEOA SINGLE FAMILY HOUSING REHAB	COM	14A LMH	\$400,000.00	\$400,000.00	100.0	. ,	100.0	26		100.0	26	0
2009 0003	2209 NORTHERN COMMUNITIES LAND TRUST	COM	14G LMH	\$110,000.00	\$110,000.00	100.0	\$110,000.00	100.0	2	2	100.0	2	0
	2009 TOTALS: BUD	GETED/UN	DERWAY	\$0.00	\$0.00	0.0	\$0.00	0.0	0	0	0.0	0	0
		CON	4PLETED	\$510,000.00	\$510,000.00	100.0	\$510,000.00	100.0	28	28	100.0	28	0
				\$510,000.00	\$510,000.00	100.0	\$510,000.00	100.0	28	28	100.0	28	0
PGM PROJ	IDIS ACT ID ACTIVITY NAMF	STATUS	MTX NTL	ACTIVITY FUNDED AMOUNT (CDBG Funds) + LEVERAGING Funds)	CDBG FUNDED AMOUNT	% CDBG FUNDED	CDBG DRAWN AMOUNT	% CDBG DRAWN	OCCUPIED TOTAL	UNITS	% L/M	CUMULA OCCUPIED OWNER	
TEAR 1D	ACTID ACTIVITY NAME	314103		T ELVERAGING Fullus)	AMOUNT				·····	_,			
2008 0002	2069 AEOA HOUSING DEVELOPMENT PROGRAM	COM	14G LMH	\$195,000.00	\$195,000.00	100.0	\$195,000.00	100.0	3	3	100.0	3	0
2008 0003	2070 AEOA SINGLE FAMILY HOUSING REHAB	COM	14A LMH	\$650,000.00	\$650,000.00	100.0	1 /	100.0	23	23	100.0	23	0
2008 0004	2071 MT IRON MOUNTAIN MANOR IMPROVEMENTS	COM	14B LMH	\$30,000.00	\$30,000.00	100.0	' '	100.0	2	2	100.0	0	2
2008 0005	2072 NORTHERN COMMUNITIES LAND TRUST	COM	14G LMH	\$110,000.00	\$110,000.00	100.0	\$110,000.00	100.0	2	2	100.0	2	0

IDIS - PR10 U.S. Department of Housing and Urban Development Office of Community Planning and Development Integrated Disbursement and Information System CDBG Housing Activities ST. LOUIS COUNTY, MN												3 5 5 3
2008 0006 2073 RANGE MENTAL HEALTH PERPICH APARTMENTS	СОМ	14B LMH	\$20,000.00	\$20,000.00	100.0	\$20,000.00	100.0	27	27	100.0	0	27
2008 TOTALS: BU	•	DERWAY MPLETED	\$0.00 \$1,005,000.00	\$0.00 \$1,005,000.00	0.0 100.0	\$0.00 \$1,005,000.00	0.0 100.0	0 57	57	0.0 100.0	0 28	0 29
			\$1,005,000.00	\$1,005,000.00	100.0	\$1,005,000.00	100.0	57	57	100.0	28	29
PGM PROJ IDIS YEAR ID ACT ID ACTIVITY NAME		MTX NTL CD OBJ	ACTIVITY FUNDED AMOUNT (CDBG Funds + LEVERAGING Funds)	CDBG FUNDED AMOUNT	% CDBG FUNDED	CDBG DRAWN AMOUNT	% CDBG DRAWN	OCCUPIED TOTAL	UNITS L/M	% L/M	CUMUL OCCUPIED OWNER	ATIVE
2007 0001 1971 AEOA SINGLE FAMIL HOUSING REHAB PROGRAM	СОМ	14A LMH	\$650,000.00	\$650,000.00	100.0	\$650,000.00	100.0	24	24	100.0	24	0
2007 TOTALS: BU	,	DERWAY MPLETED	\$0.00 \$650,000.00	\$0.00 \$650,000.00	0.0 100.0	\$0 . 00 \$650,000 . 00	0.0 100.0	0 24	0 24	0.0 100.0	0 24	0 0
			\$650,000.00	\$650,000.00	100.0	\$650,000 . 00	100.0	24	24	100.0	24	0
PGM PROJ IDIS YEAR ID ACT ID ACTIVITY NAME	STATUS	MTX NTL CD OBJ	ACTIVITY FUNDED AMOUNT (CDBG Funds + LEVERAGING Funds)	CDBG	% CDBG	CDBG DRAWN AMOUNT	% CDBG DRAWN	OCCUPIED TOTAL	UNITS L/M	% L/M	CUMUL OCCUPIED OWNER	ATIVE
2006 0002 1828 AEOA SINGLE FAMILY HOUSING REHAB PROGRAM	СОМ	14A LMH	\$650,000.00	\$650,000 . 00	100.0	\$650,000.00	100.0	27	27	100.0	27	0
2006 TOTALS: BU	•	DERWAY MPLETED	\$0.00 \$650,000.00	\$0.00 \$650,000.00	0.0 100.0	\$0 . 00 \$650,000 . 00	0.0 100.0	0 27	0 27	0.0 100.0	0 27	0 0
			\$650,000.00	\$650,000.00	100.0	\$650,000.00	100.0	27	27	100.0	27	0
PGM PROJ IDIS YEAR ID ACT ID ACTIVITY NAME	STATUS	MTX NTL CD OBJ	ACTIVITY FUNDED AMOUNT (CDBG Funds + LEVERAGING Funds)	CDBG FUNDED AMOUNT	% CDBG FUNDED	CDBG DRAWN AMOUNT	% CDBG DRAWN	OCCUPIED TOTAL	UNITS L/M	% L/M	CUMUL OCCUPIED OWNER	
2005 0003 1670 RANGE MENTAL HEALTH - PERPICH APARTMENTS	СОМ	14B LMH	\$4,969,136.00	\$200,000.00	4.0	\$200,000.00	4.0	27	27	100.0	0	27

	2005	TOTALS: BUD		DERWAY MPLETED	\$0.00 \$4,969,136.00	\$0.00 \$200,000.00	0.0 4.0	\$0.00 \$200,000.00	0.0 4.0	0 27	0 27	0.0	0	0 27
					\$4,969,136.00	\$200,000.00	4.0	\$200,000.00	4.0			100.0		
PGM PROJ IDIS YEAR ID ACT ID ACTIVITY NAME			STATUS	MTX NTL CD OBJ	ACTIVITY FUNDED AMOUNT (CDBG Funds + LEVERAGING Funds)	CDBG FUNDED AMOUNT	% CDBG FUNDED	CDBG DRAWN AMOUNT	% CDBG DRAWN	OCCUPIED TOTAL	UNITS L/M	% L/M	CUMULA OCCUPIED OWNER	
2004 0002 1557 AEOA SINGLE FAMILY HOUSIN	g reha	B PROGRAM	COM	14A LMH	\$700,000.00	\$700,000.00	100.0	\$700,000.00	100.0	54	54	100.0	0	54
	2004	TOTALS: BUD		DERWAY 1PLETED	\$0.00 \$700,000.00	\$0.00 \$700,000.00	0.0 100.0	\$0.00 \$700,000.00	0.0 100.0	0 54	0 54	0.0 100.0	0 0	0 54
					\$700,000.00	\$700,000.00	100.0	\$700,000.00	100.0	54	54	100.0	0	54
PGM PROJ IDIS YEAR ID ACT ID ACTIVITY NAME				MTX NTL	ACTIVITY FUNDED AMOUNT (CDBG Funds	CDBG FUNDED	% CDBG	CDBG	% CDBG	OCCUPIED	UNITS L/M	0/ 1/04	CUMULA OCCUPIED	TIVE UNITS RENTER
			STATUS	CD OBJ	+ LEVERAGING Funds)	AMOUNT	FUNDED	DRAWN AMOUNT	DRAWN	TOTAL	L/ I'I	% L/M	OWNER	KLINILK
2003 0002 1412 AEOA SINGLE FAMILY REHAB				14A LMH	+ LEVERAGING Funds) \$733,160.53	\$733,160 . 53	FUNDED 100.0	\$733,160.53	100.0	32	32	% L/M 100.0	OWNER 0	32
2003 0002 1412 AEOA SINGLE FAMILY REHAB	2003	TOTALS: BUD	COM GETED/UN	14A LMH	·									
2003 0002 1412 AEOA SINGLE FAMILY REHAB	2003	TOTALS: BUD	COM GETED/UN	14A LMH DERWAY	\$733,160.53 \$0.00	\$733,160.53 \$0.00	100.0	\$733,160 . 53 \$0.00	100.0	32	32	100.0	0	
2003 0002 1412 AEOA SINGLE FAMILY REHAB PGM PROJ IDIS YEAR ID ACT ID ACTIVITY NAME	2003	TOTALS: BUD	COM GETED/UN CON	14A LMH DERWAY MPLETED MTX NTL	\$733,160.53 \$0.00 \$733,160.53	\$733,160.53 \$0.00 \$733,160.53	100.0 0.0 100.0	\$733,160.53 \$0.00 \$733,160.53	100.0 0.0 100.0	32	32	100.0 0.0 100.0	0 0 0	32 0 32 32

DIS	-	Ρ	R1	C

ILS Department of Housing and Urban Develop

IDIS - PR10		Office o	rtment of Housing and Urb of Community Planning and ed Disbursement and Infor CDBG Housing Activiti ST. LOUIS COUNTY, N	Development mation System es	nt						07-12-23 17:16 10	5
2002 TOTALS: BI	UDGETED/UN	DERWAY MPLETED	\$0 . 00 \$765,353 . 58	\$0.00 \$765,353.58	0.0 100.0	\$0.00 \$765,353.58	0.0 100.0	0 33	0 33	0.0 100.0	0	0 33
	COI	-IF LE FED	\$765,353 . 58	\$765,353.58	100.0	\$765,353.58	100.0	33	33	100.0	0	33
PGM PROJ IDIS YEAR ID ACT ID ACTIVITY NAME	STATUS	MTX NTL CD OBJ	ACTIVITY FUNDED AMOUNT (CDBG Funds + LEVERAGING Funds)	CDBG FUNDED AMOUNT	% CDBG FUNDED	CDBG DRAWN AMOUNT	% CDBG DRAWN	OCCUPIED TOTAL	UNITS L/M	% L/M	CUMUL OCCUPIED OWNER	
2001 0002 1099 AEOA SINGLE FAMILY HOUSING REHAB	СОМ	14A LMH	\$678,447.31	\$678,447.31	100.0	\$678,447.31	100.0	35	35	100.0	0	35
2001 TOTALS: BI	UDGETED/UN CON	DERWAY MPLETED	\$0.00 \$678,447.31	\$0.00 \$678,447.31	0.0 100.0	\$0 . 00 \$678,447 . 31	0.0 100.0	0 35	0 35	0.0 100.0	0 0	0 35
			\$678,447.31	\$678,447.31	100.0	\$678,447.31	100.0	35	35	100.0	0	35
PGM PROJ IDIS YEAR ID ACT ID ACTIVITY NAME	STATUS	MTX NTL CD OBJ	ACTIVITY FUNDED AMOUNT (CDBG Funds + LEVERAGING Funds)	CDBG FUNDED AMOUNT	% CDBG FUNDED	CDBG DRAWN AMOUNT	% CDBG DRAWN	OCCUPIED TOTAL		% L/M	CUMUL OCCUPIED OWNER	_ATIVE
2000 0002 942 AEOA RENTAL REHABILITATION PROGRAM 2000 0003 943 AEOA SINGLE FAMILY REHABILITATION PROG	COM COM	14B LMH 14A LMH	\$50,000.00 \$769,711.28	\$50,000.00 \$769,711.28	100.0 100.0	\$50,000 . 00 \$769,711 . 28	100.0 100.0	27 44	27 44	100.0 100.0	0 0	27 44
2000 TOTALS: BI	UDGETED/UN CON	DERWAY MPLETED	\$0.00 \$819,711.28	\$0.00 \$819,711.28	0.0 100.0	\$0 . 00 \$819,711 . 28	0.0 100.0	0 71	0 71	0.0 100.0	0 0	0 71
			\$819,711.28	\$819,711.28	100.0	\$819,711 . 28	100.0	71	71	100.0	0	71
PGM PROJ IDIS YEAR ID ACT ID ACTIVITY NAME	STATUS	MTX NTL CD OBJ	ACTIVITY FUNDED AMOUNT (CDBG Funds + LEVERAGING Funds)	CDBG FUNDED AMOUNT	% CDBG FUNDED	CDBG DRAWN AMOUNT	% CDBG DRAWN	OCCUPIED TOTAL	UNITS L/M	% L/M	CUMUL OCCUPIED OWNER	
1999 0001 781 SINGLE FAMILY HOUSING REHABILITATION	COM	14A LMH	\$620,628.02	\$620,628.02	100.0	\$620,628.02	100.0	45	45	100.0	0	45

IDIS - PR10		Office o	rtment of Housing and Urb f Community Planning and ed Disbursement and Infor CDBG Housing Activitio ST. LOUIS COUNTY, M	Development mation System es	t				-	DATE: FIME: PAGE:	07-12-23 17:16 11	
1999 0017 806 CIL RAMP PROJECT	СОМ	14A LMH	\$20,000.00	\$20,000.00	100.0	\$20,000.00	100.0	48	43	89.6	0	48
1999	TOTALS: BUDGETED/UNDI	ERWAY PLETED	\$0.00 \$640,628.02	\$0 . 00 \$640,628 . 02	0.0 100.0		0.0 100.0	0 93	0 88	0.0 94.6	0 0	0 93
			\$640,628.02	\$640,628.02	100.0	\$640,628.02	100.0	93	88	94.6	0	93
PGM PROJ IDIS YEAR ID ACT ID ACTIVITY NAME	STATUS	MTX NTL CD OBJ	ACTIVITY FUNDED AMOUNT (CDBG Funds + LEVERAGING Funds)	CDBG FUNDED AMOUNT	% CDBG FUNDED	CDBG DRAWN AMOUNT	% CDBG DRAWN	OCCUPIED TOTAL	UNITS L/M	% L/M	CUMULA OCCUPIED OWNER	
1998 0003 614 A-RENTAL REHABILITATION 1998 0004 615 A-SINGLE FAMILY REHABILITATION 1998 0032 640 D1-CIL MODULAR RAMPS PROJECT	COM	14B LMH 14A LMH 14A LMH	\$100,000.00 \$573,718.77 \$10,000.00	\$100,000.00 \$573,718.77 \$10,000.00	100.0 100.0 100.0	\$573,718.77	100.0 100.0 100.0	95 59 10	95 59 10	100.0 100.0 100.0	0 0 0	95 59 10
1998		ERWAY PLETED	\$0 . 00 \$683,718 . 77	\$0 . 00 \$683,718 . 77	0.0 100.0	\$683,718.77	0.0 100.0	0 164	0 164	0.0 100.0	0 0	0 164
			\$683,718.77	\$683,718.77	100.0		100.0	164	164	100.0	0	164
PGM PROJ IDIS YEAR ID ACT ID ACTIVITY NAME		MTX NTL CD OBJ	ACTIVITY FUNDED AMOUNT (CDBG Funds + LEVERAGING Funds)	CDBG FUNDED AMOUNT	% CDBG FUNDED	CDBG DRAWN AMOUNT	% CDBG DRAWN	OCCUPIED TOTAL	UNITS L/M	% L/M	CUMULA OCCUPIED OWNER	
1997 0003 421 SINGLE FAMILY REHAB	СОМ	14A LMH	\$990,124.39	\$990,124.39	100.0	\$990,124.39	100.0	166	166	100.0	0	166
1997	TOTALS: BUDGETED/UNDI	ERWAY PLETED	\$0.00 \$990,124.39	\$0.00 \$990,124.39	0.0 100.0	\$990,124.39	0.0 100.0	0 166	0 166	0.0 100.0	0 0	0 166
			\$990,124.39	\$990,124.39	100.0	\$990,124.39	100.0	166	166	100.0	0	166
PGM PROJ IDIS YEAR ID ACT ID ACTIVITY NAME		MTX NTL CD OBJ	ACTIVITY FUNDED AMOUNT (CDBG Funds + LEVERAGING Funds)	CDBG FUNDED AMOUNT	% CDBG FUNDED	CDBG DRAWN AMOUNT	% CDBG DRAWN	OCCUPIED TOTAL	UNITS L/M	% L/M	CUMULA OCCUPIED OWNER	

DIS -	PR10			Office o	rtment of Housing and Urb f Community Planning and ed Disbursement and Infor CDBG Housing Activiti ST. LOUIS COUNTY, N	Development mation System es	t				-	DATE: FIME: PAGE:	07-12-23 17:16 12	
 1996	0001	465 ORR COMMUNITY HOUSING	СОМ	12 LMH	\$75,000 . 00	\$75,000 . 00	100.0	\$75,000.00	100.0	12	12	100.0	0	12
1996	0002	466 RENTAL HOUSING REHAB	COM	14B LMH	\$80,000.00	\$80,000.00	100.0	\$80,000.00	100.0	77	77	100.0	0	77
996	0003	467 AEOA RENTAL HOUSING REHAB PROG DELIVERY	COM	14H LMH	\$20,000.00	\$20,000.00	100.0	\$20,000.00	100.0	0	0	0.0	0	0
996	0004	468 SINGLE FAMILY REHAB-AEOA	COM	14A LMH	\$380,325.11	\$380,325.11	100.0	\$380,325.11	100.0	1	1	100.0	0	1
996	0005	469 SINGLE FAMILY REHAB-PROGRAM DELIVERY	COM	14A LMH	\$28,880.29	\$28,880.29	100.0	\$28,880.29	100.0	1	1	100.0	0	1
		1996 TOTALS: BU	DGETED/UN	DERWAY	\$0.00	\$0.00	0.0	\$0.00	0.0	0	0	0.0	0	0
			CON	4PLETED	\$584,205.40	\$584,205.40	100.0	\$584,205.40	100.0	91	91	100.0	0	91
					\$584,205.40	\$584,205.40	100.0	\$584,205.40	100.0	91	91	100.0	0	91
GM EAR	PROJ ID	IDIS ACT ID ACTIVITY NAME	STATUS	MTX NTL CD OBJ	ACTIVITY FUNDED AMOUNT (CDBG Funds + LEVERAGING Funds)	CDBG FUNDED AMOUNT	% CDBG FUNDED	CDBG DRAWN AMOUNT	% CDBG DRAWN	OCCUPIED TOTAL	UNITS L/M	% L/M	CUMUL OCCUPIED OWNER	ATIVE UNITS RENTER
995	0001	489 AEOA-RENTAL HOUSING REHAB	СОМ	14B LMH	\$124,944.13	\$124,944.13	100.0	\$124,944.13	100.0	1	1	100.0	0	1
995	0002	490 AEOA-RENTAL HSNG PROG DELIVERY	COM	14B LMH	\$2,812.76	\$2,812.76	100.0	\$2,812.76	100.0	1	1	100.0	0	1
995	0006	491 WELL/SEPTIC PROGRAM SLC	COM	14A LMH	\$51,152.61	\$51,152.61	100.0	\$51,152.61	100.0	1	1	100.0	0	1
		1995 TOTALS: BU	DGETED/UN	DFRWAY	\$0.00	\$0.00	0.0	\$0.00	0.0	0	0	0.0	0	0
		1333 101/1251 50	•	4PLETED	\$178,909.50	\$178,909.50	100.0	\$178,909.50	100.0	3	3	100.0	0	3
					\$178,909.50	\$178,909.50	100.0	\$178,909.50	100.0	3	3	100.0	0	3
					ACTIVITY FUNDED	CDBG							CUMUL	ATIVE
GM	PROJ	IDIS			AMOUNT (CDBG Funds	FUNDED	% CDBG	CDBG	% CDBG		UNITS		OCCUPIED	
EAR		ACT ID ACTIVITY NAME		CD OBJ	+ LEVERAGING Funds)	AMOUNT		DRAWN AMOUNT	DRAWN	TOTAL	L/M	% L/M	OWNER	RENTER
994	0002	318 Unknown	СОМ	12 LMH	\$0.00	\$0.00	0.0	\$0.00	0.0	22	22	100.0	0	22
994	0002	333 Unknown	COM	14B LMH	\$0.00	\$0.00	0.0	\$0.00	0.0	0	0	0.0	0	0
94	0002	335 Unknown	COM	14B LMH	\$0.00	\$0.00	0.0	\$0.00	0.0	2	2	100.0	0	2
		336 Unknown		14B LMH	\$0.00	\$0.00		\$0.00		0			0	0

IDIS - PR10	U.S. Department of Housing and Urban Development Office of Community Planning and Development Integrated Disbursement and Information System CDBG Housing Activities ST. LOUIS COUNTY, MN												07-12-23 17:16 13	
1994 0002 1994 0002 1994 0002 1994 0002 1994 0002	337 Unknown 338 Unknown 345 Unknown 365 Unknown 372 Unknown		COM COM COM COM COM	14B LMH 14B LMH 14F LMH 14B LMH 14B LMH	\$0.00 \$0.00 \$0.00 \$0.00 \$0.00	\$0.00 \$0.00 \$0.00 \$0.00 \$0.00	0.0 0.0 0.0 0.0 0.0	\$0.00 \$0.00 \$0.00 \$0.00 \$0.00	0.0 0.0 0.0 0.0	0 2 0 2 2	0 2 0 2 2	0.0 100.0 0.0 100.0 100.0	0 0 0 0	0 2 0 2 2
		1994 TO	TALS: BUDGETED/UN COI	MPLETED	\$0.00 \$0.00 \$0.00	\$0.00 \$0.00 \$0.00	0.0 0.0 0.0	\$0.00 \$0.00 \$0.00	0.0 0.0	0 30 30	0 30 30	0.0 100.0 100.0	0 0	0 30 30

U.S. Department of Housing and Urban Development Office of Community Planning and Development Integrated Disbursement and Information System Home Matching Liability Report

DATE:

TIME:

PAGE:

07-12-23

17:17

1

ST. LOUIS COUNTY, MN

Fiscal Year	Match Percent	Total Disbursements	Disbursements Requiring Match	Match Liability Amount
1997	25.0%	\$115,346.66	\$79,110.87	\$19,777.71
1998	25.0%	\$1,025,885.42	\$937,633.57	\$234,408.39
1999	25.0%	\$704,170.75	\$662,376.42	\$165,594.10
2000	25.0%	\$690,310.00	\$611,293.84	\$152,823.46
2001	25.0%	\$492,629.75	\$397,679.98	\$99,419.99
2002	25.0%	\$533,034.59	\$464,022.67	\$116,005.66
2003	25.0%	\$828,227.06	\$718,557.09	\$179,639.27
2004	25.0%	\$806,411.72	\$688,383.58	\$172,095.89
2005	25.0%	\$608,920.15	\$517,507.77	\$129,376.94
2006	25.0%	\$1,021,591.09	\$854,453.96	\$213,613.49
2007	25.0%	\$933,150.72	\$809,478.49	\$202,369.62
2008	25.0%	\$515,993.08	\$389,441.23	\$97,360.30
2009	25.0%	\$1,046,579.34	\$895,501.50	\$223,875.37
2010	25.0%	\$947,670.51	\$805,413.75	\$201,353.43
2011	25.0%	\$515,787.71	\$377,036.84	\$94,259.21
2012	25.0%	\$674,922.68	\$569,587.72	\$142,396.93
2013	25.0%	\$636,440.35	\$523,025.81	\$130,756.45

IDIS - PR33	O	U.S. Department of Housing and Urban Development Office of Community Planning and Development Integrated Disbursement and Information System Home Matching Liability Report		DATE: TIME: PAGE:	07-12-23 17:17 2
2014	25.0%	\$403,179.94	\$310,593.26	\$77,64	8.31
2015	25.0%	\$ 44 9,121.97	\$390,487.60	\$97,62	1.90
2016	25.0%	\$416,341.68	\$361,914.19	\$90,47	8.54
2017	25.0%	\$325,789.78	\$284,855.61	\$71,21	3.90
2018	25.0%	\$446,116.44	\$369,988.80	\$92,49	7.20
2019	25.0%	\$499,520.88	\$417,855.34	\$104,46	3.83
2020	25.0%	\$366,059.77	\$326,795.12	\$81,69	8.78
2021	25.0%	\$213,375.52	\$167,329.52	\$41,83	2.38
2022	25.0%	\$407,849.86	\$399,127.86	\$99,78	1.96



U.S. Department of Housing and Urban Development DATE: 07-12-23

Office of Community Planning and Development TIME: 17:19

Integrated Disbursement and Information System PAGE: 1

ST. LOUIS COUNTY,MN

Selected CDBG and CDBG-CV Accomplishment Report Program Year Between 05-01-2022 and 04-30-2023

HOUSING

Matrix Code	Eligible Activity	Number of Households A	Assisted
14A	Rehab; Single-Unit Residential		68
14B	Rehab; Multi-Unit Residential		17
		Total Number of Households Assisted:	85

PUBLIC SERVICES

Matrix Code	Eligible Activity	Number of Persons Ber	nefitting
03T	Operating Costs of Homeless/AIDS Patients Programs		581
05C	Legal Services		249
05D	Youth Services		257
05E	Transportation Services		34
05G	Services for victims of domestic violence, dating violence, sexual assault or		789
05H	Employment Training		137
05L	Child Care Services		100
05M	Health Services		2,503
05N	Abused and Neglected Children		730
05W	Food Banks		46,879
		Total Number of Persons Benefitting:	52,259

PUBLIC IMPROVEMENTS

Matrix Code	Eligible Activity	Number of Persons Benefitting
03A	Senior Centers	1
03E	Neighborhood Facilities	3,647
03F	Parks, Recreational Facilities	1

AND U.S. DE	WENT ON SHOW SON
UABA	N DEVELOPHIN

U.S. Department of Housing and Urban Development	DATE:	07-12-23
Office of Community Planning and Development	TIME:	17:19
Integrated Disbursement and Information System	PAGE:	2
ST. LOUIS COUNTY,MN		
Selected CDBG and CDBG-CV Accomplishment Report		
Program Year Between 05-01-2022 and 04-30-2023		

Total Number of Persons Benefitting:

10,268

03J	Water/Sewer Improvements	4,603
03M	Child Care Centers	1,761
030	Fire Station/Equipment	255



Integrated Disbursement and Information System

CDBG and CDBG-CV Community Development Block Grant Performance Profile

PR54 - ST. LOUIS COUNTY, MN

0.94

Program Year From 05-01-2022 To 04-30-2023

Program Year 2022 Funds

2022 CDBG and CDBG-CV Allocation \$1,956,049.00
Program Income Receipted During Program Year 2022 \$57,857.00
Funds Returned to Local Program Account \$0.00
During Program Year 2022

Total Available 1 \$2,013,906.00

Expenditures²

Type of Activity	Expenditure	Percentage
Acquisition	\$2,500.00	0.15%
Economic Development	\$20,000.00	1.23%
Housing	\$196,805.86	12.09%
Public Facilities and Improvements	\$610,800.00	37.53%
Public Services	\$311,338.26	19.13%
General Administration and Planning	\$485,936.60	29.86%
Other	\$0.00	0.00%
Repayment of Section 108 Loans	\$0.00	0.00%
Total	\$1,627,380.72	100.00%

Timeliness

Timeliness Ratio - unexpended funds as percent of 2022 allocation

Expenditures by Type of Activity (%) Expenditures by Type of Activity (\$)

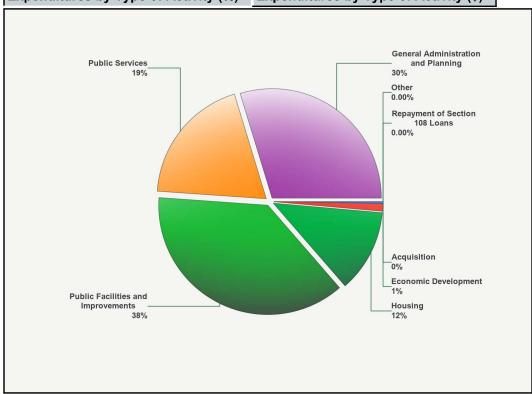
DATE:

TIME:

PAGE:

07-12-23

17:21





Integrated Disbursement and Information System

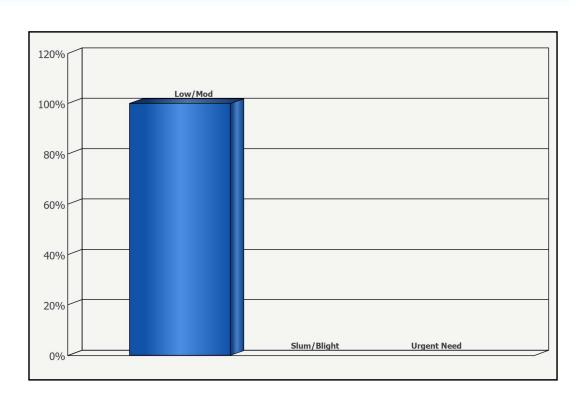
CDBG and CDBG-CV Community Development Block Grant Performance Profile

PR54 - ST. LOUIS COUNTY, MN

Program Year From 05-01-2022 To 04-30-2023

Program Targeting

1 -Percentage of Expenditures Assisting Low- and Moderate-Income Persons and Households Either Directly or On an Area Basis ³	100.00%
2 -Percentage of Expenditures That Benefit Low/Mod Income Areas	46.24%
3 -Percentage of Expenditures That Aid in The Prevention or Elimination of Slum or Blight	0.00%
4 -Percentage of Expenditures Addressing Urgent Needs	0.00%
5 -Funds Expended in Neighborhood (Community For State) Revitalization Strategy Areas and by Community Development Financial Institution. 6 -Percentage of Funds Expended in Neighborhood (Community For State)	\$0.00
Revitalization Strategy Areas and by Community Development Financial Institution	0.00%



DATE:

TIME:

PAGE:

07-12-23

17:21



Integrated Disbursement and Information System

CDBG and CDBG-CV Community Development Block Grant Performance Profile

PR54 - ST. LOUIS COUNTY, MN

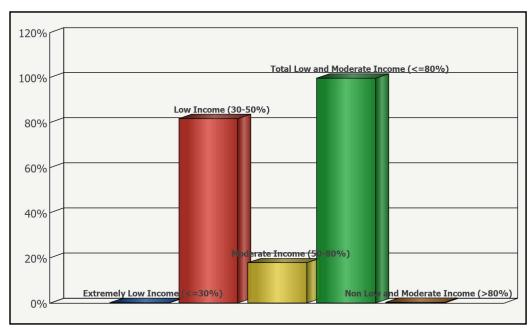
Program Year From 05-01-2022 To 04-30-2023

CDBG Beneficiaries by Racial/Ethnic Category⁴

Race	Total	Hispanic
White	90.89%	50.00%
Black/African American	2.12%	7.14%
Asian	1.17%	0.00%
American Indian/Alaskan Native	2.76%	14.29%
Native Hawaiian/Other Pacific Islander	0.44%	0.00%
American Indian/Alaskan Native & White	0.81%	0.00%
Asian & White	0.02%	0.00%
Black/African American & White	1.30%	0.00%
Amer. Indian/Alaskan Native & Black/African Amer.	0.11%	0.00%
Other multi-racial	0.38%	28.57%
Asian/Pacific Islander (valid until 03-31-04)	0.00%	0.00%
Hispanic (valid until 03-31-04)	0.00%	0.00%

Income of CDBG Beneficiaries

Income Level	Percentage
Extremely Low Income (<=30%)	0.15%
Low Income (30-50%)	81.72%
Moderate Income (50-80%)	17.86%
Total Low and Moderate Income (<=80%)	99.74%
Non Low and Moderate Income (>80%)	0.26%



DATE:

TIME:

PAGE:

07-12-23

17:21



U.S. Department of Housing and Urban Development Office of Community Planning and Development Integrated Disbursement and Information System

CDBG and CDBG-CV Community Development Block Grant Performance Profile

DATE:

TIME:

PAGE:

07-12-23

17:21

4

PR54 - ST. LOUIS COUNTY, MN Program Year From 05-01-2022 To 04-30-2023

Accomplishment	Number
Actual Jobs Created or Retained	0
Households Receiving Housing Assistance	47
Persons Assisted Directly, Primarily By Public Services and Public Facilities	44,551
Persons for Whom Services and Facilities were Available	4,603
Units Rehabilitated-Single Units	27
Units Rehabilitated-Multi Unit Housing	17

Funds Leveraged for Activities Completed: \$6,767,681.00

Notes

- 1 Also, additional funds may have been available from prior years.
- 2 The return of grant funds is not reflected in these expenditures.
- 3 Derived by dividing annual expenditures for low-and moderate-income activities by the total expenditures for all activities (excluding planning and administration, except when State planning activities have a national objective) during the program year.
- 4 For entitlement communities, these data are only for those activities that directly benefit low- and moderate-income persons or households. They do not include data for activities that provide assistance to low- and moderate-income persons on an area basis, activities that aid in the prevention and elimination of slums and blight, and activities that address urgent needs. For states, these data are reported for all activities that benefit low- and moderate-income persons or households, aid in the prevention and elimination of slums and blight, and address urgent needs.
- 5 This number represents the total number of persons/households for whom services/facilities were available for [in many cases] multiple area benefit activities as reported by grantees. A service or facility meeting the national objective of benefiting low- and moderate-income persons on an area basis is available to all residents of the area served by the activity. If one or more activities had the same or overlapping service areas, the number of persons served by each activity was used to calculate the total number served; e.g., if two activities providing different services had the same service area, the number of persons in the service area would be counted twice; once for each activity.



Integrated Disbursement and Information System

CDBG Community Development Block Grant Performance Profile

PR54 - ST. LOUIS COUNTY, MN

0.94

Program Year From 05-01-2022 To 04-30-2023

Program Year 2022 Funds

2022 CDBG Allocation \$1,956,049.00
Program Income Receipted During Program Year 2022 \$57,857.00
Funds Returned to Local Program Account \$0.00
During Program Year 2022

Total Available 1 \$2,013,906.00

Expenditures²

Type of Activity	Expenditure	Percentage
Acquisition	\$2,500.00	0.15%
Economic Development	\$20,000.00	1.23%
Housing	\$196,805.86	12.09%
Public Facilities and Improvements	\$610,800.00	37.53%
Public Services	\$311,338.26	19.13%
General Administration and Planning	\$485,936.60	29.86%
Other	\$0.00	0.00%
Repayment of Section 108 Loans	\$0.00	0.00%
Total	\$1,627,380.72	100.00%

Timeliness

Timeliness Ratio - unexpended funds as percent of 2022 allocation

Expenditures by Type of Activity (%) Expenditures by Type of Activity (\$)

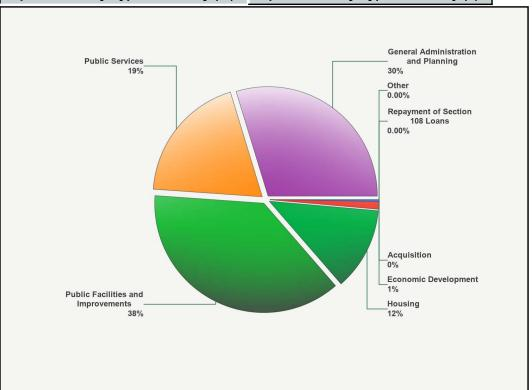
DATE:

TIME:

PAGE:

07-12-23

17:22





U.S. Department of Housing and Urban Development Office of Community Planning and Development Integrated Disbursement and Information System

DATE: TIME: PAGE:

17:22 2

07-12-23

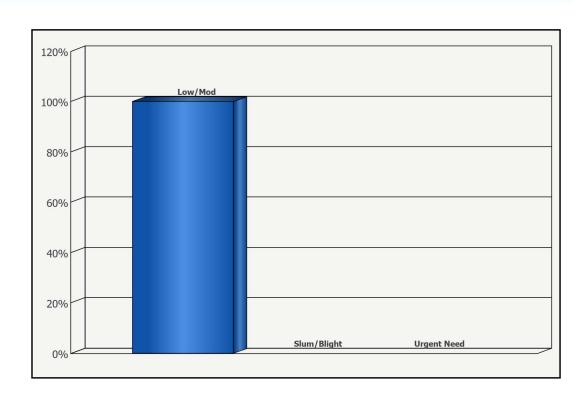
CDBG Community Development Block Grant Performance Profile

PR54 - ST. LOUIS COUNTY, MN

Program Year From 05-01-2022 To 04-30-2023

Program Targeting

1 -Percentage of Expenditures Assisting Low- and Moderate-Income Persons and Households Either Directly or On an Area Basis ³	100.00%
2 -Percentage of Expenditures That Benefit Low/Mod Income Areas	46.24%
3 -Percentage of Expenditures That Aid in The Prevention or Elimination of Slum or Blight	0.00%
4 -Percentage of Expenditures Addressing Urgent Needs	0.00%
5 -Funds Expended in Neighborhood (Community For State) Revitalization Strategy Areas and by Community Development Financial Institution. 6 -Percentage of Funds Expended in Neighborhood (Community For State)	\$0.00
Revitalization Strategy Areas and by Community Development Financial Institution	0.00%





Integrated Disbursement and Information System

CDBG Community Development Block Grant Performance Profile

PR54 - ST. LOUIS COUNTY, MN

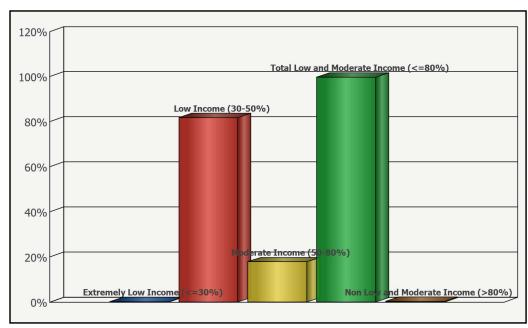
Program Year From 05-01-2022 To 04-30-2023

CDBG Beneficiaries by Racial/Ethnic Category⁴

Race	Total	Hispanic
White	90.89%	50.00%
Black/African American	2.12%	7.14%
Asian	1.17%	0.00%
American Indian/Alaskan Native	2.76%	14.29%
Native Hawaiian/Other Pacific Islander	0.44%	0.00%
American Indian/Alaskan Native & White	0.81%	0.00%
Asian & White	0.02%	0.00%
Black/African American & White	1.30%	0.00%
Amer. Indian/Alaskan Native & Black/African Amer.	0.11%	0.00%
Other multi-racial	0.38%	28.57%
Asian/Pacific Islander (valid until 03-31-04)	0.00%	0.00%
Hispanic (valid until 03-31-04)	0.00%	0.00%

Income of CDBG Beneficiaries

Income Level	Percentage	
Extremely Low Income (<=30%)	0.15%	
Low Income (30-50%)	81.72%	
Moderate Income (50-80%)	17.86%	
Total Low and Moderate Income (<=80%)	99.74%	
Non Low and Moderate Income (>80%)	0.26%	



DATE:

TIME:

PAGE:

07-12-23

17:22



U.S. Department of Housing and Urban Development Office of Community Planning and Development Integrated Disbursement and Information System

DATE:

TIME:

PAGE:

07-12-23

17:22

4

CDBG Community Development Block Grant Performance Profile

PR54 - ST. LOUIS COUNTY, MN

Program Year From 05-01-2022 To 04-30-2023

Accomplishment	Number
Actual Jobs Created or Retained	0
Households Receiving Housing Assistance	47
Persons Assisted Directly, Primarily By Public Services and Public Facilities	44,551
Persons for Whom Services and Facilities were Available	4,603
Units Rehabilitated-Single Units	27
Units Rehabilitated-Multi Unit Housing	17

Funds Leveraged for Activities Completed: \$6,767,681.00

Notes

- 1 Also, additional funds may have been available from prior years.
- 2 The return of grant funds is not reflected in these expenditures.
- 3 Derived by dividing annual expenditures for low-and moderate-income activities by the total expenditures for all activities (excluding planning and administration, except when State planning activities have a national objective) during the program year.
- 4 For entitlement communities, these data are only for those activities that directly benefit low- and moderate-income persons or households. They do not include data for activities that provide assistance to low- and moderate-income persons on an area basis, activities that aid in the prevention and elimination of slums and blight, and activities that address urgent needs. For states, these data are reported for all activities that benefit low- and moderate-income persons or households, aid in the prevention and elimination of slums and blight, and address urgent needs.
- 5 This number represents the total number of persons/households for whom services/facilities were available for [in many cases] multiple area benefit activities as reported by grantees. A service or facility meeting the national objective of benefiting low- and moderate-income persons on an area basis is available to all residents of the area served by the activity. If one or more activities had the same or overlapping service areas, the number of persons served by each activity was used to calculate the total number served; e.g., if two activities providing different services had the same service area, the number of persons in the service area would be counted twice; once for each activity.